



2023-24 SCHEDULE / RESULTS RESULT • ALLTIMES (CI) OPPONENT SEC -14/14 --/-- ALCORN STATE Video • Live Stats • Final Book 14/14 --/-- GARDNER-WEBB SEC 86 68 Nov. 10 Fri Nov. 13 Mon 14/14 --/-- OLD DOMINION SEC + 86 77 e Stats • Final Book Nov. 17 Fri 14/14 --/-- UNC GREENSBORG SEC + L 72 78 **BAD BOY MOWERS BATTLE 4 ATLANTIS** Nov. 22 Wed 20/RV --/-- vs Stanford W 20T 77 74 Paradise Island, Bahamas II Imperial Arena Video • Live Stats • Final Book Nov. 23 Thurs 20/RV RV/RV vs Memphis **FSPN** L 79 84 Paradise Island, Bahamas || Imperial Arena Stats • Final Book Fri 20/RV 14/14 vs North Carolina FSPN2 L 72 87 Paradise Island, Bahamas || Imperial Arena Stats • Final Book ESPN 80 75 Nov. 29 Wed RV/RV 7/7 DUKE Live Stats • Final Book Mon RV/-- --/-- FURMAN SEC + 97 83 le, Ark. || Bud Walton Arena - Nolan Live Stats • Final Book Sat RV/-- 19/22 vs Oklahoma ESPN2 L 70 79 Tulsa, Okla, Il BOK Center **VS LIPSCOMB** W 69 66 Video • Live Stats • Final Dec. 21 Thurs --/-- --/--ABILENE CHRISTIAN **SEC Network** W 83 73 Video • Live Stats • Final Book W 106 90 Dec. 30 Sat --/-- --/-- UNC WILMINGTON SEC Network . Ark. Video • Live Stats • Final Book --/-- 25/24 AUBURN ESPN2 L 51 83 Video • Live Stats • Final Book --/-- at Georgia ' **ESPNU** L 66 76 at Florida L 68 90 Video • Live Stats • Final Book Jan. 16 --|--TEXAS A&M SFC Network 78 77 Video • Live Stats • Final Book Jan. 20 Sat --/-- RV/- SOUTH CAROLINA SEC Network L 64 77

			GEORGIA *		W 78 75
Fayetteville,	Ark. Bud	Walton A	rena - Nolan Richardson Court	Video • Live	Stats • Final Book
			TENNESSEE *		L 63 92
			rena - Nolan Richardson Court	Video • Live	Stats • Final Book
Feb. 17	Sat/		at Mississippi State *		L 67 71
Starkville, I	Miss. Hum	phrey Co	oliseum - Adkerson Court	Video • Live	Stats • Final Book
			at Texas A&M *		W 78 71
Bryan-Colle	ege Station,	Texas	Reed Arena - Gary Blair Court	Video • Live	Stats • Final Book
			MISSOURI *	ESPN2	
Fayetteville,	Ark. Bud	Walton A	rena - Nolan Richardson Court	<u>Video</u> • Live	Stats • Final Book
			VANDERBILT *		L 82 85
			rena - Nolan Richardson Court		
Mar. 2	Sat/	16/15	at Kentucky *	CBS	L 102 111
Lexington, I	(y. Rupp A	rena at C	entral Bank Center - Cawood's Co	urt <u>Video • Live</u>	Stats • Final Book
May 6	Wad /	- 1	I CII *	CEC Notwork	W 04 02

ESPNU

ESPN

ESPN2

ESPN

SEC Network

L 51 77

L 57 63

L 74 95

Video • Live Stats • Final Book

Video • Live Stats • Final Book

Video • Live Stats • Final Book

or L 88 92

91 84

--/-- RV/RV at Ole Miss *

--/-- 6/6 KENTUCKY *

--/-- at LSU

--/-- 16/17 at Alabama

at Missouri

Jan. 27

Jan. 31

Wed

Sat

SEC TOURNAMENT			
Mar. 13 Wed/ vs #13 seed Vanderbilt SE	C Network	W 20T 90	85
Nashville, Tenn. Bridgestone Arena	Video • Live	Stats • Final	Book
Mar. 14 Thurs/ 15/16 vs #5 seed Vanderbilt SE	C Network	L 66	80
Nashville, Tenn. Bridgestone Arena	Video • Live	Stats • Final	Book



2023-24 SEASON IN REVIEW

16-17 Overall • 6-12 SEC (T-11th) Hall of Fame Coach Calipari Named Razorback Head Coach

On April 10, 2024, Hall of Fame coach John Calipari was named the 14th head men's basketball in Arkansas history.

- Calipari has signed a five-year contract to lead the Razorbacks.
- Calipari is one of the most successful and decorated coaches in college basketball history having been inducted into the Naismith Memorial Basketball Hall of Fame in 2015. His teams have tallied:
- ^ 1 NCAA National Championship
- ^ 1 NIT Championship
- ^ 3 NCAA National Title Games
- ^ 6 Final Fours
- ^ 12 NCAA Elite 8s
- ^ 15 NCAA Sweet 16s
- ^ 15 Conference Tournaments Titles Won
- ^ 18 Regular Season Conference Titles Won or Shared
- ^ 23 NCAA Tournament Berths
- ^ 29 Combined NCAA and NIT Berths
- ^ 72.2 winning percentage (57-22) in NCAA Tourney
- ^ 78.4 winning percentage (58-16) in Conference Tourneys

Calipari has coached 58 players to be selected in the NBA Draft - 41 firstround picks including 27 among the top 15 and four as the overall first pick during his 32-year coaching career and had 28 players on NBA rosters this past season. His players have earned:

- ^ 4 National Players of the Year (3 UK, 1 UMass)
- ^ 2 National Freshmen of the Year (1 UK, 1 MEM)
- ^ 12 Conference Players of the Year (9 UK, 3 MEM, 3 UMass)
- ^ 20 Conference Freshman/Newcomers of the Year (12 UK, 6 MEM, 2 UMass)
- ^ 25 All-American Honors (14 UK, 8 MEM, 3 UMass)
- ^ 80 All-Conference Selections (36 UK, 22 MEM, 22 UMass)
- He is the winningest active coach in men's college basketball with a record of 855-262 (.765), including a 410-122 mark in 15 seasons at Kentucky (2009-24), 214-69 in 9 seasons at Memphis (2000-09) and 189-71 in 8 seasons at UMass (1988-96). In fact, Calipari became the fourth-fastest coach to 800 on-court wins ever at 1,037 games. Only Adolph Rupp (972 games), Roy Williams (1,012 games) and Dean Smith (1,029 games) did it faster.
- Calipari also coached in the NBA for the New Jersey Nets for three seasons (1996-99) and internationally for the Dominican Republic national team (2011 and '12) and the United States U-19 basketball team (2017).
- Calipari has been named National Coach of the Year in five different seasons including both the Naismith (1996, 2008, 2015) and NABC (1996, 2009, 2015) three times - once at each collegiate stop - Rupp Cup twice (2010 and '15) and AP (2105) and Jim Phelan (2009) awards once. He has added SEC Coach of the Year honors four times (2010, 2012, 2015, 2020), C-USA Coach of the Year three times (2006, 2008, 2009) and Atlantic 10 Coach of the Year three times (1993, 1994, 1996).

Musselman Leaves For USC

- On April 4, 2024, Eric Musselman was named head coach at Southern Cal. In five seasons at Arkansas, Musselman was:
- ^ 111-59 overall 47-42 in the SEC
- ^ Led Arkansas to three Sweet 16s (2021, 2022 and 2023)
- ^ Led Arkansas to two Elite 8s (2021 and 2022)

Hogs 6th in the NCAA in Blocked Shots; Set Record

- Arkansas was 6th in the NCAA (3rd SEC) in blocked shots (6.1 avg.).
- Arkansas ranked second in the NCAA and atop the SEC in blocked shots a good portion of the season. However, the Razorbacks slipped to 3rd nationally after getting just two blocked shots versus Mizzou, fell to 5th after getting a season-low one blocked shot versus Vanderbilt and dropped again to 7th in the NCAA after one blocked shot at Kentucky.
- Arkansas rallied and closed the season with 10 blocked shots versus LSU, nine at Bama, seven vs Vandy and five versus South Carolina.
- Arkansas blocked at least eight shots nine times in SEC games including: 10 vs LSU // 9 at BAMA // 9 vs UK // 9 vs A&M // 8 at A&M // 8 at Ole Miss // 8 at FLA.
- ^ In fact, Arkansas set a school record with 103 blocked shots in SEC games.
- Arkansas had at least one player with 3 blocked shots in 18 of the 33 games and 11 of the 18 SEC games.
- Interestingly, ARKANSAS HAD NO PLAYERS IN THE NCAA TOP 100 NOR IN THE SEC TOP 6 IN BLOCKS.
- ^ Makhi Mitchell (4 vs UK, at A&M & at Bama 3 at UGA, at FLA, vs UGA, vs | 351 9: 267 PPG | 100-109 FT (91.7%)

RECORD BOOK UPDATES:

KHALIF BATTLE

T1. 1.000 (14-14) vs Missouri 02/24/24 1.000 (11-11) vs Alabama 03/09/24 .944 (17-18) at Kentucky 03/02/24 FT PCT - SEC GAME T1. 1.000 (14-14) vs Missouri 02/24/24

T1. 1.000 (11-11) vs Alabama 03/09/24 FT PCT - SEC SEASOI .889 (96-108) 2024

T5. 17 at Kentucky
FT MADE - SEC GAME 03/02/24 at Kentucky 03/02/24 T2. 17 T7. 14 vs Vanderbilt 02/27/24 T7 14 vs Missouri 02/24/24

FT MADE - SEASON 2023-24 186 7. 186 FT MADE - SEC SEASON 96 2024

FT ATT - GAME 10. 18 03/02/24 at Kentucky FT ATT - SEC GAME 03/02/24 T5. 18 T8. 17 at Kentucky

vs Vanderbilt

02/27/24

01/16/24

TRAMON MARK

FT PCT - SEC GAME
T1. 1.000 (10-10) at Georgia 01/10/24 T5. 17 vs Texas A&M 01/16/24 FT MADE - SEC GAME T2. 17 vs Texas A&M 01/16/24 FT MADE - SEC SEASON 2024 83 FT ATT - GAME 22 vs Texas A&M 01/16/24 FT ATT - SEC GAME

T1. 22 vs Texas A&M DAVONTE DAVIS

31 1118 2020-24 ASSISTS - CAREER 314 2020-24 MINUTES PLAYED - CAREER 2020-24 3720 GAMES PLAYED - CAREER 2020-24 T5. 132

TFΔM FG PCT - SEC GAME

.608 (31-51) vs LSU 03/06/24 FT MADE - SEASON 649 2023-24 3. 649 FT MADE - SEC GAME 31 vs Texas A&M 01/16/24 6. 31 vs Texas A FT MADE - SEC SEASO 1. 355 FT ATT - SEASON 2023-24 (406 attempts) 859 (649 made) 2023-24 FT ATT - SEC SEASON 460 2023-24 (355 made) FT PCT - GAME 03/02/24 .964 (27-28) at Kentucky FT PCT - SEASON .756 (649-859) 2023-24 FT PCT - SFC GAME 964 (27-28) at Kentucky 03/02/24



(18 games)

772 (355-460)

BLOCKED SHOTS - SEC GAME

BLOCKED SHOTS - SEC SEASON

BLOCKED SHOTS - GAME 15 vs Gardner-Webb

T8. 10 vs LSU

103

@ BAMA 22 vs VU 24 vs IISC 20



naismith Hall OF FAMERS

FINAL **FOURS**

ELITE **EIGHTS**

SWEET SIXTEENS

ALL AMERICANS

NCAA **50** BERTHS

NRA DRAFT PICKS





2024

11/10/223

03/06/24

2024

34

	HE RAZO	RBACK	S						Wing	Standing	MAX
No.	Name		Pos.	Yr.	Ht.	Wt.	Hometown	High School / Previous School	Span	Reach	Vertical
0	Khalif Battle	KAY-lif	G	Grad. Sr. (2)	6-5	185	Hillside, N.J.	Trenton Catholic / Temple	6' 4.5"	8′ 0″	39.0"
1	Keyon Menifield Jr.	Men- EE -field	G	So. (3)	6-1	150	Flint, Mich.	PHHoenix Prep (Ariz.) / Washington	6' 5.5"	8' 0.5"	41.5"
2	Trevon Brazile	Trev-In "Brazil"	F	R-So. (3)	6-10	220	Springfield, Mo.	Kickapoo HS / Missouri	7' 2.5"	9' 0"	42.5"
3	El Ellis		G	Grad. Sr. (1)	6-3	180	Durham, N.C.	Quality Education Academy / Louisville	6' 4''	8' 0.5"	37.5"
4	Davonte "Devo" Dav	ris	G	Sr. (2)	6-4	185	Jacksonville, Ark.	Jacksonville HS	6' 7''	8′ 2″	36.5"
5	Joseph Pinion	PIN -yun	G	So. (3)	6-5	190	Morrilton, Ark.	Morrilton HS	6' 6.5"	8′ 3.5″	39.0"
6	Layden Blocker		G	Fr. (4)	6-2	175	Little Rock, Ark.	Sunrise (Kan.) Christian Academy	6' 5.5"	8′ 1″	45.0"
7	Denijay Harris	Duh-nah- SHAY	F	Grad. Sr. (1)	6-7	200	Columbus, Miss.	Columbus HS / Southern Miss	6' 11.5"	8′ 7.5″	40.5"
8	Chandler Lawson		F	Grad. Sr. (1)	6-8	210	Memphis, Tenn.	Wooddale HS / Memphis	7' 7"	9' 4"	28.5"
10	Baye Fall	"BAY"	F	Fr. (4)	6-11	200	Dakar, Senegal	Accelerated Schools (Denver)	7′ 5″	9' 4"	34.5"
11	Jalen Graham		F	5th-Yr Sr. (1)	6-10	220	Phoenix, Ariz.	Mountain Pointe HS / Arizona State	7' 2.5"	9' 0"	36.5"
12	Tramon Mark	Truh-Mon	G	Jr. (3)	6-6	185	Dickinson, Texas	Dickinson HS / Houston	6' 8''	8' 6"	36.0"
15	Makhi Mitchell	Ma- KI	F/C	Sr. (2)	6-10	240	Washington, D.C.	Woodrow Wilson HS / Rhode Island	7' 4"	9' 0"	38.5"
21	Cade Arbogast		G	Grad. Sr. (2)	6-3	175	Concord, Calif.	De La Salle HS / Lane (Ore.) CC	6' 2.5"	8′ 0′′	29.0"
24	Jeremiah Davenport		G	Grad. Sr. (1)	6-6	215	Cincinnati, Ohio	Hargrave (Va.) Military Acad. / Cincinnati	6' 9.5"	8' 8"	36.0"
45	Lawson Blake		F	Jr. (2)	6-10	240	Fayetteville, Ark.	Fayetteville HS / Link Year (Mo.) Prep	6' 6.5"	8' 8.5"	31.0"

() - Number in parenthesis indicates total years of eligibility remaining including this season

Head Coach: Eric Musselman (San Diego, 1987)

Assistant Coach: Anthony Ruta (Arizona State, 2012) • pronounced ROO-tah

Assistant Coach: Keith Smart (Indiana, 1995)

Assistant Coach: Michael Musselman (San Diego, 2018) Assistant Coach: Todd Lee (South Dakota, 1986) Assistant Coach: Ronnie Brewer Jr. (Arkansas, 2015)

Director of Internal Operations: Riley Hall (Arkansas, 2016)

Graduate Assistants: Alec Kagan • Jackson Lee • Matthew Musselman • Tony Hall • Austin Howard • Reid Roberts • Jonathan Steelman • Joey White

Assistant Director for Basketball Operations: Caleb Cline (South Dakota, 2020)
Assistant Dir. of Recruiting & Scouting: Blake Wetherington (Murray State, 2017)
Senior Advisor to the Head Coach: Matt White (Boston Univ., 1993)
Special Assistant to the Head Coach: Tommy Abdenour (Utah, 2012)
Coordinator of Creative Content: Ryan Witthoff (Florida State, 2022)
Head Athletic Trainer: Matt Townsend (Idaho, 2017)
Head Strength Coach: Dave Richardson (Louisiana-Monroe, 1989)



Khalif BATTLE
ARK: Food, Nutrition & Helath • Temple
'23: Adult & Organizational Devel.



Keyon MENIFIELD Jr. Communications



Trevon BRAZILE
Communications



EI ELLIS ARK: Arts & Sciences Louisville '23: Sport Management



Eric MUSSELMAN Head Coach



Anthony RUTA Assistant Coach



Keith SMART Assistant Coach



Davonte "Devo" DAVIS
Recreation & Sport Management



Joseph PINION Arts & Sciences



Layden BLOCKER
Arts & Sciences



Denijay HARRIS ARK: Arts & Sciences Southern Miss '23: Liberal Studies



Michael MUSSELMAN Assistant Coach



Todd LEE Assistant Coach



Ronnie BREWER Jr. Assistant Coach



Chandler LAWSON
ARK: Educational Studies • Memphis
'23: Interdisciplinary Studies



Baye FALL Arts & Sciences



Jalen GRAHAM Sociology



Tramon MARK Sociology



Riley HALL Dir. of Internal Ops



Caleb CLINE Asst Dir. of Ops



Blake WETHERINGTON Asst Dir. Scouting/Recruiting



Mahki MITCHELL Sociology



Cade ARBOGAST 2nd Degree: Arts & Sciences ARK '23: Communications



Jeremiah DAVENPORT ARK: Arts & Sciences • Cincy '23: Interdisciplinary Studies



Lawson BLAKE Exercise Sciences



Matt WHITE Senior Advisor to Head Coach



Tommy ABDENOUR Special Asst. to the Head Coach



Ryan WITTHOFF Coord. of Creative Content

LSU & 3 vs Vandy) was 6th in the SEC with 1.39 blocks/gm and 7th with 46 total blocked shots.

- ^ Trevon Brazile ranked 9th in the SEC in blocks/game (1,23) and ranked 13th in the SEC with 32 blocked shots (and missed 8 gms).
- ^ Chandler Lawson ranked 15th in the SEC in total blocked shots (29) and 18th in blocks per game (0.88).
- ^ Tramon Mark, who had 19 blocks in 17 SEC games played, ranked 12th in league games (1.12 avg.).
- Arkansas had four games with double-digit rejections.
- ^ The Hogs had 15 blocked shots in the Gardner-Webb game
- 5 blocked shots by Trevon Brazile and 4 by Makhi Mitchell.
- The 15 blocks were the most by a Muss-coached college team, T-3rd in Razorback history for a single game and the most by the Razorbacks in 32 years.
- ^ Arkansas recorded 10 blocked shots in the win over Duke (6 by Chandler Lawson).
- ^ Arkansas recorded 10 blocked shots in the win over Furman (3 each by Chandler Lawson and Layden Blocker).
- ^ Arkansas recorded 10 blocked shots in the win over LSU (3 each by Makhi Mitchell and Tramon Mark).

Hogs Top 5 in the NCAA in Free Throws Made & Attempts

- Arkansas attempted at least 30 free throws 13 times this season and made at least 20 free throws 10 times this season.
- ^ Arkansas was 2nd in the NCAA (1ST SEC) in FT made (19.7 avg.).
- ^ Arkansas was 3rd in the NCAA (1ST SEC) in FT attempts (26.0 avg.).
- In wins at Texas A&M and versus Missouri, Arkansas went 28-of-34 at the free throw line in each game. The Razorbacks then
 went 26-of-31 at the line versus Vanderbilt, 27-of-28 at Kentucky, 27-of-33 versus LSU and 24-of-27 at Alabama.
- ^ Tramon Mark (vs Texas A&M) and Khalif Battle (at Kentucky) made 17 free throws the most by an SEC player this season.
- ^ Tramon Mark (vs Texas A&M) attempted 22 free throws the most by an SEC player this season
- ^ Khalif Battle (at Kentucky) attempted 18 free throws tied for 2nd-most by an SEC player this season.
- Arkansas attempted at least 40 free throws twice: 33-of-43 vs UNCW AND 31-of-40 vs A&M
- Arkansas was 27-of-28 at the line at Kentucky and the 96.4% ranks 5th-best all-time and 2nd-best in SEC games
- ^ In three SEC games this year, a Razorback has attempted at least 10 free throws and did not miss - Mark 10-of-10 at UGA • Battle 14-of-14 vs Mizzou • Battle 11-of-11 at Bama
- 4 of the top-8, most makes by the Razorbacks in the Muss era have come this year:

1. 36 vs LSU 03/04/20

2. 33 vs UNCW 12/30/23

3. 31 vs Texas A&M 01/16/24

4. vs Elon 12/21/21

T5. 28 (2x THIS SEASON) at A&M 02/20/24 and vs Missouri 02/24/24

- However, there was one game a win Arkansas did not have success getting to the line. The Razorbacks were just 4-of-8 at the free throw line versus Lipscomb.
- ^ The 4 free throws made vs Lipscomb ties for the fewest by the Razorbacks in the Musselman era, making just 4-of-7 in a 99-73 win at Georgia (02/02/22) and making just 4-of-7 in an 81-77 loss at Oklahoma State (01/30/21).
- Muss' college teams have ranked among the NCAA top 20 in FTA in each of his first eight years.
- ^ Arkansas led the NCAA in FTA in 2021-22 and Nevada led the NCAA in free throws made (730) in 2015-16.
- Below are Musselman's teams' ranking in the **NCAA (first)** and in their respective **leagues (second)** in the categories:

	'15-16	'16-17	'17-18	'18-19	'19-20	'20-21	'21-22	'22-23	'23-24	
FT Att	2 / 1	13 / 1	16 / 2	16 / 1	8 / 2	5 / 1	1 / 1	17 / 3	3/1	
FT Made	1 / 1	24 / 2	9 / 2	17 / 1	3 / 1	2 / 1	1 / 1	30 / 4	2/1	

INDIVIDUALLY

- 2016-17 Jordan Caroline (Nevada): 10th in NCAA in FT Att (251)
- 2017-18 Jordan Caroline (Nevada): 8th in NCAA in FT Att (251)
- · 2019-20 Mason Jones led the NCAA in free throws made (233) and attempted (282)
- · 2020-21 Moses Moody ranked 2nd in the NCAA in free throws made (151) and attempted (186)
- 2021-22 Four Razorbacks ranked among the SEC top 15 in free throws made
- 2022-23 Ricky Council IV ranked 11th in the NCAA in FT made and 18th in FT att
- 2023-24 Khalif Battle ranked second in the SEC and 17th in the NCAA in free throws made at 186

Charity Notes

- In the last eight games of the season (since Feb. 29), thanks largely to Khalif Battle, not many (if any) teams nor players were hotter from the free throw line than Arkansas and Khalif Battle.
- Team Last 8: 192-of-223 (86.1%) Battle Last 8: 96-of-103 (93.2%)
- Mark Last 8: 33-of-39 (84.6%) Mitchell Last 8: 32-of-40 (80.0%)
- Alabama's Mark Sears and Arkansas' Khalif Battle were 1-2 in the SEC in free throws made and attempted, Battle trailed Sears by 12 makes and 18 attempts but played nearly 450 less minutes.

Mark Sears 1st in the SEC in FT (198) and FTA (231) in 1244 minutes

Khalif Battle 2nd in the SEC in FT (186) and FTA (213) in just 793 minutes

• Team 355 FT makes in SEC games SCHOOL RECORD

• Team 77.2% FT% in SEC games **SCHOOL RECORD** 460 FT attempts in SEC games 2nd on UA's single-season list Team 649 FT makes overall 3rd on UA's single-season list Team 75.6 FT% overall 4th on UA's single-season list Team Battle 186 FT makes overall 7th on UA's single-season 859 FT attempts overall 7th on US's single-season list

Defending the 3 Better to Close the Season

- Entering the Georgia game, Arkansas was 302nd in the nation in 3-point defense (35.7%). Also, Arkansas opponents shot over 50% in back-to-back games and shot at least 45% in four of the previous five.
- Starting with Georgia and over the last 11 games, the Razorbacks held their opponents to a combined 60-of-203 (29.6%).
 NOTE: In Muss' first year at Arkansas (2019-20), the Hogs led the NCAA in 3PT% defense at 27.2%.
- With that, Arkansas jumped 106 spots in the NCAA rankings to 196h in 3-point percentage defense (34.1%).

Battle Ends Season on 9-Game Scoring Spree

- Over the last nine games, Khalif Battle scored in double digits nine times, including seven-straight at 20-plus points:
- ^ Is just the second Razorback with Mason Jones (2020) to score at least 30 points in three straight games, getting 42 vs



Suits & Sneakers Gala NWA 2023

- Under the direction of Danyelle Musselman and a goal of \$600,00, the MEN'S BASKETBALL PROGRAM HELPED RAISE \$842,000 for the AMERICAN CANCER SOCIETY (10/13/23).
- It was the 3rd-straight year the Musselmans chaired the event.

HOGS HELP UNITED WAY

- Arkansas hosted Purdue for a charity exhibition game on Oct. 28. The game was a sell out despite not part of the 2023-24 Arkansas season ticket package. Arkansas won the game, 81-77, in overtime.
- On Dec. 4, during the Furman game, the athletics department presented a check for \$254,694 to Arkansas 211, part of the United Way.

Arkansas 211, part of the United Way.									
RAZORBACK I	REJECTIONS								
Opponent	Blocked Shots	Leader(s)	#						
Alcorn	4	Fall							
Gardner-Webb	15	Brazile	5						
		Mitchell	4						
		Fall	2						
Old Dominion	6	Brazile	4						
UNC Greensboro	6	Brazile	2						
vs Stanford	5	Davenport Lawson	<u></u> 5						
vs Memphis	2	Mitchell	2						
vs North Carolina		Brazile	2						
Duke	10	Lawson	6						
Furman	10	Lawson	3						
		Blocker	3						
		Brazile	2						
vs Oklahoma	6	Mitchell	3						
Una a sant	-	Graham	2						
vs Lipscomb	5	Graham	2						
Abilene Christiar	ı 6	Lawson Graham	2						
UNC Wilmington	5	Mitchell	2						
Auburn	4	Brazile	3						
at Georgia	7	Mitchell	3						
		Mark	3						
at Florida	8	Mitchell	3						
		Graham	2						
Texas A&M	9	Mark	3 2						
South Carolina	3	Menifield Three with	<u> </u>						
at Ole Miss		Pinion	3						
Kentucky	9	Mitchell	4						
Rentucky		Lawson	2						
at Missouri	6	Graham	3						
		Mark	2						
at LSU	3	Graham	2						
0	6	Mitchell							
Georgia	6	Mitchell Mark	3 2						
Tennessee	3	Three with							
at Miss State	6	Mitchell	2						
	_	Mark	2						
at Texas A&M	8	Mitchell	4 2						
Missouri	2	Lawson Two with	<u> </u>						
Vanderbilt	1	Brazile	<u>'</u> _						
at Kentucky	1	Brazile	<u> </u>						
LSU	10	Mitchell	3						
		Battle	3						
		Mark	2						
at Alabama	9	Mitchell	4						
		Brazile	2						
vs Vanderbilt	7	Lawson Brazile	<u>2</u>						
vs valluer Dift	•	Brazile Mitchell	3						
vs South Carolina	a 5	Graham	2						

PLAYER MISCELLANEOUS STATS

* - Indicates played in some games but redshirted that season

LED HIS T	EAM IN	SCORII	NG (INC	LUDES T	TES)	
Player	19-20	20-21	21-22	22-23	23-24	Career
Battle	0	5	6 *	15	14	40
Blocker	-	-	-	-	1	1
Brazile	-	-	0	2 *	0	2
Davenport	0	7	12	5	0	24
Davis		3	1	8	0	12
Ellis	JC	JC	5	21	2	28
Graham	0	0	3	4	0	7
Harris	RS	0	0	2	0	2
Mark	-	0	2 *	4	12	18
Menifield	-	-	-	4	3	7
Mitchell	0	0	4	0	2	6

LED HIS T	EAM IN	REBOU	NDING	(INCLU	DES TIE.	S)
Player	19-20	20-21	21-22	22-23	23-24	Career
Battle	0	4	1 *	5	4	14
Brazile	-	-	7	5 *	12	24
Davenport	0	3	10	11	0	24
Davis	-	2	0	5	3	10
Ellis	JC	JC	0	0	2	2
Graham	0	6	8	2	2	18
Harris	RS	3	0	10	0	13
Lawson	4	0	0	5	1	10
Mark	-	1	0 *	1	7	9
Mitchell	0	2	15	12	8	37
THE WAR			- ////	LUDEO E	(50)	

LED HIS T	EAM IN	assist	r s (Inc.	LUDES TI	ES)	
Player	19-20	20-21	21-22	22-23	23-24	Career
Battle	1	3	0	4	2	10
Blocker	-	-	-	-	3	3
Brazile	-	-	0	0	0	0
Davenport	0	2	2	5	1	10
Davis	-	6	10	8	11	35
Ellis	JC	JC	3	30	8	41
Graham	0	0	3	1	3	7
Harris	RS	0	1	0	0	1
Lawson	2	0	0	1	2	5
Mark	-	1	1 *	2	7	11
Menifield	-	-	-	17	2	19
Mitchell	0	0	5	3	4	12

DOUBLE-	FIGURE S	CORIN	IG GAN	IES		
Player	19-20	20-21	21-22	22-23	23-24	Career
Battle	2	8	6 *	23	18	57
Blocker	-	-	-	-	2	2
Brazile	-	-	4	6 *	9	19
Davenport	0	12	23	13	4	52
Davis	-	14	13	19	5	51
Ellis	-	-	13	28	8	49
Graham	1	9	15	6	6	37
Harris	RS	1	3	14	0	17
Lawson	1	1	0	3	1	6
Mark	-	10	2 *	20	23	55
Menifield	-	-	-	15	5	20
Mitchell	1	1	19	10	12	44
Pinion	-	-	-	3	2	5

DOUBLE F	IGURE R	EBOU	IDING	GAMES		
Player	19-20	20-21	21-22	22-23	23-24	Career
Battle	0	3	0 *	0	0	3
Brazile			1	2 *	4	7
Davenport	0	1	3	0	0	4
Davis	-	0	0	3	1	4
Graham	0	3	1	0	0	4
Harris	RS	3	0	3	0	6
Lawson	1	0	0	1	2	4
Mark	-	0	0 *	0	1	1
Mitchell	0	1	10	3	4	18

DOUBLE	FIGURE A	SSIST	S GAM	ES		
Player	19-20	20-21	21-22	22-23	23-24	Career
Ellis	JC	JC	0	1	0	1

DOUBLE-D	OUBLES	5				
Player	19-20	20-21	21-22	22-23	23-24	Career
Battle	0	3	0 *	0	0	3
Brazile	-	-	0	2 *	4	6
Davenport	0	1	3	0	0	4
Davis	-	0	0	2	0	2
Ellis	JC	JC	0	1	0	1
Graham	0	3	1	0	0	4
Harris	RS	0	0	3	0	3
Lawson	1	0	0	0	0	1
Mark	-	0	0 *	0	1	1
Mitchell	0	1	7	2	4	14

 TRIPLE-DOUBLES

 Player
 19-20
 20-21
 21-22
 22-23
 23-24
 Career

 - <t

Missouri, 36 versus Vanderbilt and 34 at Kentucky.

- ^ The first Razorback since Mason Jones (2020) to score 20-plus points in 5-straight (closing the season with a streak of 7).
- ^ His 112 points over three games is a Razorback record
- ^ His 141 points over four games is both a Razorback record and the most by any SEC player over the last 20 years.
- Other than Battle's 141 points, the other top four-game performers in SEC history include Kentucky's Jodie Meeks with 134 in 2009; Tennessee's Dalton Knecht with 132 this year and Razorback Mason Jones with 129) in 2020.
- ^ Was 100-109 (91.7%) from the free throw line over the nine games
- Was perfect at the line twice (14-14 vs MIZ and 11-11 at Bama) ... In UA history in SEC games, 9 times a Razorback has been 100% at the line with at least 10 att ... BATTLE IS THE ONLY ONE TO DO IT TWICE

• VERSUS MISSOURI:

- ^ 42 points are the most by an SEC player this season and seventh-most by a Razorback all time. He was just the third Razorback to score at least 40 points in an SEC game
- ^ Second on the team with seven rebounds.

^14-of-14 at the free throw

• VERSUS VANDERBILT:

- ^ Led the team in points (36), rebounds (6), assists (3) and steals (3).
- ^ The 36 points ties for 8th-best by a Razorback in an SEC game.
- ^ For the second-straight game hit 14 free throws (on then career-high 17 attempts)
- ^ Played all 20 minutes of the second half, scoring 21 points (6-10 FG, 4-7 3PT, 5-5 FT) with all three of his assists ... After Arkansas went down 16 with 5:54 left, Battle scored 11 in a 27-13 run to trim the deficit to one.

• AT KENTUCKY:

- ^ Led the team in points (34) and rebounds (8).
- ^ Was 17-of-18 at the free throw line, both career highs
- ^ His 17 makes tie for 5th in UA history and ties for 2nd by a Razorback in an SEC game
- ^ His 18 attempts tie for 10th in UA history and ties for 5th by a Razorback in an SEC game
- ^ His 94.4% for the game at the line (17-of-18) is the best in UA history with just one miss

• VERSUS LSU:

- ^ Led the team in points (29) and tied for the team lead with a career-high three blocked shots.
- ^ Was 13-of-14 at the free throw line ... From the UK game to LSU game, made 25 consecutive free throws.

• AT ALABAMA:

- ^ Led the team in points (22) and rebounds (7).
- ^ Was 11-of-11 at the free throw line

VERSUS VANDY (SEC):

- ^ Led the team in points (24) and tied for the team lead in assists (3) and steals (2).
- ^ Was 13-of-14 at the free throw line.
- ^ 21 of his 24 points came after halftime ... Scored 14 points in the second half and seven of the team's 12 points in overtime, including a layup with 18 seconds left to seal the win.
- ^ Played a career-high 40:24.

• VERSUS SOUTH CAROLINA (SEC):

- ^ Led the team in points (20) and rebounds (7).
- ^ Played all 40 minutes.

Battle Named SEC POW; Then Has a Better Week; Then Was Pretty Good Again in Final Week

- KHALIF BATTLE WAS NAMED THE SEC PLAYER OF THE WEEK FEB. 26, helping the Razorbacks go 2-0 thanks to his 42-point
 performance versus Missouri and scoring 15 at Texas A&M. For the week, he averaged 28.5 points, 5.0 rebounds and was
 23-of-24 from the free throw line.
- Then the next week, Battle played even better, but was not honored by the SEC as the Hogs dropped games to Vanderbilt and Kentucky. Despite the losses, Battle averaged 35.0 pts and 7.0 rebs while going 31-of-35 from the free throw line.
- In the final week, Battle averaged 25.5 ppg and 5.5 rebounds while going 24-of-25 at the line ... He had a career-high three blocked shots vs LSU and added one at Bama to give him four blocks for the week ... Entering the week, he had a grand total of three blocks for the year and 8 for his four-year career.

Bench Warmers

• Coach Musselman has always like to have scoring punch off the bench. Most notably, in year two at Arkansas, JD Notae was second on the team in scoring and he was named National and SEC Sixth Man of the Year. Earlier this year, Khalif Battle was that person but recently, Makhi Mitchell has taken up the banner. Between the two, Mitchell (10x) and Battle (9x) have been the first Razorback subs in a game this season (including ties).

^ When Mitchell is the first sub: Arkansas was 8-5 Arkansas was 1-4 with Mitchell starting
^ When Battle is the first sub: Arkansas was 6-3 Arkansas was 5-8 with Battle starting

ARKANSAS RANKED 12th IN THE NCAA (3rd in the SEC) IN BENCH SCORING (30.03 ppg)

^ That number was bolstered in the Abilene Christian win as Arkansas scored 62 of its 83 points from the bench.

Coach Muss teams (Nevada and Arkansas) are 112-23 when out-scoring opponents' bench.
 Arkansas in the Muss era is 59-22 when out-scoring opponents' bench ... 9 the 22 losses have come this year:

- vs Memphis (54-18) · vs Oklahoma (51-27) · at Florida (36-29) · South Carolina (22-17) · at Ole Miss (29-15) vs Tennessee (27-22) · at Miss State (25-11) · at Alabama (28-16) · vs South Carolina (32-12)

• Arkansas scored 40-plus points off the bench seven times this season.

^ 62 of 83 pts vs ACU 25 by Mark/18 by Battle/11 by Menifield

^ 51 of 97 pts vs Furman 25 by Battle ^ 49 of 93 pts vs Alcorn State 21 by Battle

^ 46 of 69 pts vs Lipscomb ^ 42 of 78 pts vs Georgia 17 by Mark/12 By Mitchell/11 by Graham 15 by Menifield/14 by Mitchell/11 by Graham

^ 40 of 86 pts vs Gardner-Webb 21 by Battle

- The 62 points off the bench vs Abilene Christian ties for the most by the Razorbacks in the Musselman era
- ^ Arkansas also score 62 bench points in a 142-62 win over Mississippi Valley State in the 2020-21 opener.
- In the Musselman era, 6 of the top 7 bench scoring games have come this year.
- ^ The other time was when Arkansas scored 48 bench points in a win over Hofstra in 2020-21.

Just a Minute ... or 20 ... or 40

- Tramon Mark ranked 8th in the SEC in minutes at 32.24.
- ^ Mark played all 40 minutes in the win over Texas A&M
- ^ Davonte Davis played all 40 minutes versus Tennessee his 3rd career time to play all 40 minutes in an SEC game
- ^ Khalif Battle played all 40 minutes versus South Carolina in the SEC Tourney
- In the **double-overtime win over Stanford three Razorbacks played over 40 minutes** including all 10 minutes of both overtimes Trevon Brazile (45:22), Devo Davis (45:14) and Tramon Mark (41:08).
- In the overtime loss at Alabama, El Ellis played over 40 minutes (40:08).
- In the overtime win over Vanderbilt two Razorbacks played over 40 minutes including all 5 minutes of overtime Trevon Brazile (42:17) and Khalif Battle (40:24).
- GAMES A RAZORBACK PLAYED ALL 20 MINUTES IN A HALF (indicates which half)
- ^ Tramon Mark 11 UNCG (2) Duke (2) ACU (2) @UGA (2) TXAM (1 AND 2) UGA (2) @TXAM (2) VANDY (2) vs Vandy (2)

vs S.Car (1)

^ Devo Davis 10 ODU (2) • UNCG (2) • Stanford (2 + all 10 in OT) • Memphis (2) • FUR (2) • ACU (2) • @UGA (2) • UT (1 AND 2)

MIZ (2)

^ Khalif Battle 7 UK (2) • MIZ (2) • VANDY (2) • @UK (2) • vs Vandy (2) • vs S.Car. (1 **AND** 2)

^ El Ellis 4 UNCG (2) • Duke (2) • vs UGA (2) • at Miss State (2)

^ Keyon Menifield 2 ACU (2) • UNCW (2) ^ Trevon Brazile 1 Memphis (2)

Late Offensive Season Surge ... Last 13 vs the First 20

· Offensively:

Last 13 81.6 ppg 47.5 FG% 32.1 3PT% 81.3 FT% 12.2 assists/gm 1st 20 75.2 ppg 43.8 FG% 31.7 3PT% 71.8 FG% 11.4 assists/gm

On the Mark; Led Team in Scoring 12 Times

- · Tramon Mark was on the Jerry West Shooting Guard of the Year watch list and lived up to the billing.
- ^ He led the team in scoring 12 times.
- ^ He led the team and ranked 10th in the SEC in scoring (16.2 ppg).
- ^ He shot 48.0% from the field to rank 7th in the league. (Mark only shot 39% from the field last year at Houston.)
- ^ Ranked 9th in the SEC in free throws made (131) and 16th in field goals made (168) DESPITE MISSING TWO GAMES.

• IMPRESSIVE EARLY-SEASON RUN.....

- ^ Had 21-point effort versus UNC Greensboro despite rolling his ankle early in the game.
- ^ NEXT, missed a then career-high by one point vs Stanford with 25 points, going a career-best 12-of-15 from the line.
- Scored 19 of his 25 vs Stanford after halftime (11 in the second half and nine in the two overtimes)
- ^ THEN, scored a career-high 34 in the loss to North Carolina
- Scored 20 in the first half, making 8-of-8 from the field (2-of-2 3PT).
- ^ Made the five-man All-Tournament Team despite Arkansas going 1-2 at the Battle for Atlantis
- AFTER THE INJURY VS UNC....
- ^ Missed the Duke game THEN Only scored a total of 15 points in the next two games (7 vs Furman and 8 vs Oklahoma)

• Mark Had 13-game Double-Digit Scoring Streak, Scored Double Digits in 19 of Final 22 Games

- Tramon Mark scored in double figures in 13 straight games but had his streak snapped at Mississippi State.
- ^ Mark battled foul trouble and only played 27:27 at MSU before fouling out with 3:35 left (only played 9:37 in the second half)
- ^ Was just 2-of-7 from the field and scored six points with two blocked shots.
- During the 13-game Streak, Mark's numbers were:
- 18.23 ppg 5 20-plus point games including career-high 35 vs TXAM
- 4.9 rebs (64 tot) including his 1st career double-double with 11 vs ACU
- 38.9 3PT% (14-of-36) 82.7 FT% (67-of-81)
- 21 assists 17 blocked shots 20 steals
- Overall, Mark scored in double figures in 19 of his last 22

Battle Led the Team in Scoring a 14x ... 6x off the Bench and 8x as Starter

- Khalif Battle has 13 games and he scored double figures in 11 of those starts
- With his late scoring surge, Battle ranked 16th in the SEC in scoring at 14.8 ppg.
- Overall, he has led the Razorbacks in scoring 14 times.

| THE FIRST FOUR TIMES: | THE FIFTH TIME (vs Furman): | THE SIXTH TIME (vs Oklahoma) |
|---|---|--|
| ^ Scored 21 points each time | ^ Scored 25 points | ^ Scored 13 points |
| ^ Made five FG each time | ^ Made seven FGs | ^ Made two FGs |
| ^ Made three 3-pointers each time | ^ Made four 3-pointers | ^ Made one 3-pointer |
| ^ Made eight FT each time | ^ Made seven FT | ^ Made eight FT |
| · His seventh time to lead the team was | in a loss at Ola Miss when he scored 11 noi | nts (2-of-9 FG 6-of-7 FT) with two assists |

- **His seventh time to lead the team** was in a loss at Ole Miss when he scored 11 points (2-of-9 FG, 6-of-7 FT) with two assists
- He didn't lead the team in scoring vs **Kentucky** finishing with 11 with leading scorer having 12 but....
- ^ He had five rebounds and for the first time this season, played all 20 minutes of a half (2nd half)
- He didn't lead the team in scoring at Miss State finishing with 18 with leading scorer having 21 but....
- ^ Scored an then SEC-best 18 points
- His 8th through the 14th times to lead the team in scoring came in final seven games of the season In fact, he scored 20plus in all seven to be the first Razorback since Mason Jones (2020) to score 20-plus in at least five straight games.
- **VERSUS MIZZOU:** Scored a career-high 42 points (2nd-most by a Hog in an SEC game) ... Was 14-of-14 at the free throw line, had career-high 11 FG made, tied career-high with 6 3's made
- ^ VERSUS VANDY: Scored 36 points (T-8th-most by a Hog in an SEC game) ... Once again made 14 free throws
- ^ AT KENTUCKY: Scored 34 points, led the team with a season-high 8 rebounds and had career highs at 17-of-18 free throws
- ^ VERSUS LSU: Scored 29 points, going 13-of-14 at the line, with a career-high three blocked shots.
- ^ AT ALABAMA: Scored 22 points, going 11-of-11 at the line, with a team-best seven rebounds.
- ^ VERSUS VANDY: Scored 24 points, going 13-of-14 at the line, while tying for the team-lead in both assists (3) and steals (2).
- AT SOUTH CAROLINA: Scored 20 points and led the team with seven rebounds while playing all 40 minutes.

TEAM MISCELLANEOUS STATS

| RECORD BREAKDOWN | | |
|--------------------------------------|----------------------|----------------------|
| At Bud Walton Arena | 2023-24: 10-6 | Muss Era: 71-15 |
| | | |
| On The Road | 2023-24: 2-7 | Muss Era: 18-31 |
| Neutral Site | 2023-24: 3-4 | Muss Era: 22-13 |
| White "Razorbacks" Uni | 2023-24: 2-0 | Muss Era: 21-1 * |
| White '94 "Razorbacks" Uni | 2023-24: 3-1 | Muss Era: 26-8! |
| White "Hog" Uni | 2023-24: 2-1 | Muss Era: 18-5 |
| White "Arkansas" Uni | 2023-24: 2-1> | Muss Era: 10-2 > |
| White "Hog A" Uni | 2023-24: 0-3 | Muss Era: 3-4 |
| White "Slobbering Hog" Uni | 2023-24: 1-1 | Muss Era: 1-2 |
| White Rd "Arkansas Razorbacks" | 2023-24: 4-0 | Muss Era: 4-0 |
| Pink "Arkansas" Uni | 2023-24: 0-0 | Muss Era: 1-0 |
| Cardinal "Arkansas" Uni | 2023-24: 0-2 | Muss Era: 10-17 |
| Cardinal "Razorbacks" Uni | 2023-24: 0-2 | Muss Era: 2-5 |
| Cardinal Camo "Arkansas" Uni | 2023-24: 0-0 | Muss Era: 4-0 ^^ |
| Cardinal "Hog" Uni | 2023-24: 1-1 | Muss Era: 6-4 + |
| Cardinal "Arkansas Razorbacks" Uni | 2023-24: 1-1 | Muss Era: 2-2 |
| Cardinal "Slobbering Hog" Uni | 2023-24: 0-2 | Muss Era: 1-3 |
| Cardinal '94 "Razorbacks" Uni | 2023-24: 0-2 | Muss Era: 1-4 ~ |
| Anthracite Uni | 2023-24: 0-0 | Muss Era: 1-2 |
| * L at Vandy '23 ● ! L at Baylor '23 | • ~ home W vs Fla ' | 23 • > L at Bama '24 |
| ^ home W vs Fordham & Ole N | liss '22-23 ● + hom | e W vs Tenn '22 |

GENERAL

| When ARK wins tip | 2023-24: 12-12 | Muss Era: 74-31 |
|-----------------------|-----------------------|-----------------|
| When OPP wins tip | 2023-24: 4-5 | Muss Era: 37-28 |
| When ARK scores first | 2023-24: 9-9 | Muss Era: 64-25 |
| When OPP scores first | 2023-24: 7-8 | Muss Era: 47-34 |

LEADS AND DEFICITS

Leading at the half **2023-24:** 14-3 Muss Era: 86-12 • 2023-24: home: 10-1 | road: 2-1 | neutral 2-1 Trailing at the half 2023-24: 2-14 Muss Era: 22-43 • 2023-24: home: 1-4 | road: 0-7 | neutral 1-3 Tied at the half 2023-24: 0-0 Muss Era: 2-1 • 2023-24: home: 0-0 | road: 0-0 | neutral 0-0 **'23-24 W/ 5:00 left** Leading: 15-1 | Trailing: 1-16 | Tied: 0-0 Leading: 100-7 | Trailing: 10-50 | Tied: 2-2 Muss Era '23-24 W/ 2:00 left Leading: 14-1 | Trailing: 1-15 | Tied: 1-1 Leading: 100-6 | Trailing: 9-48 | Tied: 2-5 Muss Era GMS decided by 1-to-5 pts **2023-24:** 6-4 Muss Era: 25-20 GMS decided by 6-to-10 pts 2023-24: 4-5 Muss Era: 27-18 GMS decided by 11 + pts 2023-24: 6-8 Muss Era: 59-21

<u>OFFENSE</u>

Overtime games

Scoring less than 70 points 2023-24: 1-9 Muss Era: 20-29 Scoring 70-79 points **2023-24:** 4-5 Muss Era: 40-21 Scoring 80-89 points 2023-24: 5-2 Muss Era: 30-8 Scoring 90-99 points 2023-24: 5-0 Muss Era: 17-0 Scoring 100+ points 2023-24: 1-1 Muss Era: 4-1 1-2 Hogs in Double Figures 2023-24: 2-7 Muss Era: 6-19 3 Hogs in Double Figures 2023-24: 8-5 Muss Era: 46-25 4 Hogs in Double Figures 2023-24: 2-5 Muss Era: 40-13 5-7 Hogs in Double Figures 2023-24: 4-0 Muss Era: 27-2 8+ Hogs in Double Figures **2023-24:** 0-0 Muss Era: 1-0 At least 1 Hog Scores 20+ 2023-24: 12-10 Muss Era: 57-30 2+ Hogs Score 20+ 2023-24: 1-1 Muss Era: 20-10

2023-24: 2-1

Muss Era: 6-4

| SHOOTING PER | CENTAGE | FG F | PCT | 3FG | PCT |
|----------------|------------|------|---------|------|---------|
| 50% or Better | (Muss Era) | 10-2 | (38-4) | 1-0 | (8-1) |
| 49.9% - 40% | (Muss Era) | 3-9 | (57-35) | 6-1 | (20-6) |
| 39.9% - 30% | (Muss Era) | 3-6 | (16-19) | 7-4 | (38-20) |
| 29.9% or Worse | (Muss Era) | 0-0 | (0-1) | 2-12 | (45-32) |

REBOUNDING/TURNOVERS

| out-repounding opponent | 2023-24: 12-2 | Muss Eld. 09-11 |
|----------------------------|-----------------------|-----------------|
| Out-rebounded by opp. | 2023-24: 3-15 | Muss Era: 37-45 |
| Rebounds are even | 2023-24: 1-0 | Muss Era: 5-3 |
| Grabbing 10+ off reb | 2023-24: 5-4 | Muss Era: 55-28 |
| Forcing 15+ turnovers | 2023-24: 2-3 | Muss Era: 53-23 |
| Committing less than 15 TO | 2023-24: 12-13 | Muss Era: 82-34 |

BY MONTH

| In November | 2023-24: 5-3 | Muss Era: 26-4 |
|-------------|---------------------|-----------------|
| In December | 2023-24: 4-1 | Muss Era: 24-6 |
| In January | 2023-24: 2-5 | Muss Era: 20-21 |
| In February | 2023-24: 3-4 | Muss Era: 23-15 |
| In March | 2023-24: 2-3 | Muss Era: 18-12 |
| In Anril | 2023-24: 0-0 | Muss Fra: 0-0 |

PLAYER MISCELLANEOUS STATS 20+ POINT SCORING GAMES Career 33 Brazile 0 0 3 9 Davenport 0 Davis 2 0 4 JC 15 Ellis 13 Graham 0 0 0 0 RS Harris 0 0 Mark 15 Menifield 5 Mitchell 0 0 0 2 30+/40+ POINT ORI GA 20-21 1/0 22-23 0/0 23-24 3/1 Career 4/1 Player Battle 0/0 Ellis JC JC 0/0 2/0 0/0 0/0 2/0 2/0 0/0 2/0 0/0 * Mark Menifield 1/0 1/0 1+/3+ THREE-POINTERS MADE IN A GAME 19-20 9/0 Career 72/35 2/0 20-21 9/5 21-22 6/5 * 22-23 25/17 23-24 Player Battle 23/8 Blocker 2/0 5/3 * 15/2 20/1 Brazile 10/0 30/5 97/41 2/0 19/10 30/12 Davenpoi 26/18 Davis 10/2 45/9 60/18 JC 26/10 13/2 Ellis JC 21/6 0/0 6/0 24/1 Graham 1/0 1/0 17/0 Lawson 1/0 4/0 6/0 19/4 Mark 13/0 59/5 3/0 0/0 7/2 3/0 0 1/0 21/18 8/0 28/20 Mitchell 7/0 Menifield Pinion 10/2 5+ REBOUNDS IN GAI <u>Player</u> Battle 19-20 <u>20-21</u> 8 21-22 22-23 10 23-24 9 Career 29 Blocker 1 37 16 19 Brazile 15 Davenpo 16 53 Davis 14 16 2 54 Ellis JC 8 39 Graham 11 Harris Lawson Mark 10 16 22 43 42 Menifield 62 Mitchell 20 16 Pinion 1 3+/5+ ASSISTS A G 19-20 1/0 20-21 5/2 22-23 6/1 Career 16/1 4/1 17/6 Blocker 4/1 Davenport 0/0 Davis 9/4 18/6 18/4 11/4 9/2 2/0 0/0 56/18 41/18 JC Ellis 7/1 25/15 Graham 2/0 0/0 1/0 13/2 1/0 0/0 Harris RS 0/0 1/0 1/0 9/1 6/2 0/0 10/3 Lawson Mark 9/2 4/0 * 10/4 32/7 Menifield 3/1 21/10 ٥ 5/2 4/0 1/0 Mitchell O 4/0 13/2 Pinion 1/0 3+ BL CKS IN A GA AME Player 19-20 20-21 21-22 22-23 23-24 Career 10 Brazile Blocker Graham 2 10 Lawson Mark 0 1 13 21 Mitchell 0 6 0 Pinion 3+ S1 20-21 0 21-22 0 * <u>Player</u> Battle 22-23 23-24 Career Blocker 0 Davenport Davis 12 Ellis JC JC 0 Graham 0 Harris RS 0 Lawson 0 Mark Menifield 1 * 6 14 3 3 -2 O O O Mitchell 6 DUNKS 19-20 21-22 NA * 22-23 N A 23-24 2 Career 2 <u>Player</u> Battle 20-21 5 5 Blocker 28 40 Brazile NA NA Davenport NA NA 0 0 17 Davis Ellis JC. .IC NA NA 1 32 Graham NA NA NA 13 Harris RS NA NA 0 0 8 Lawson NA NA NA NA 8 Mitchell NΑ NA NA 25 12 37



SEC PLAYERS OF THE WEEK

Trevon Brazile Dec. 4, 2023 vs Duke

Double-Double (19 pts - 11 rebs) • Career-high 4 3-pointers

Keyon Menifield Jr. Jan. 1, 2024 vs UNCW

Career-high 32 points • 13-of-17 FT • 5 Assists • 4 Rebounds

Khalif Battle Feb. 26, 2024 vs A&M & MIZ

Career-high 42 pts vs Mizzou & 15 pts at A&M • 28.5 ppg • 5.0 rpg • 23-of-24 FT

Bank on Battle for Free Throws

186 free throws made

- Khalif Battle played a role in Arkansas ranking among the NCAA leaders in both free throw attempts and makes.
- He made at least eight free throws in a game 12 times and had double-digit attempts 10 times.
- ^ Battle made 186 free throws to rank 2nd in the SEC 17rd in the NCAA.
- ^ Battle attempted 213 free throws to rank 2nd in the SEC 33rd in the NCAA.
- ^ Battle shot 87.3% from the line to rank 5th in the SEC 46th in the NCAA.
 - IN THE LAST 9 GAMES ... he was 100-of-109 (91.7%) from the line.
- 96 free throws made in SEC games
 88.9 FT% in SEC games
 108 free throws att in SEC games
 3rd on the school's single-season list
 6th on the school's single-season list
 7th on the school's single-season list
- ^ His 17 free throw made at UK ties for the most by an SEC player this season (with teammate Tramon Mark)
- Last season at Temple, Battle shot 89.9% from the line to rank 10th in the NCAA
- ^ He is an 85.7% (361-of-421) from the free throw line for his career.

Mitchell Over the Last 14 - Scored Double Figures 12 Times

- · Makhi Mitchell only scored one point in the loss to Tennessee and did not score in the loss to Vanderbilt.
- ^ However, in 12 of his last 14 games, Mitchell scored double digits including a career-high in points (19 at Mizzou), then twice breaking that career-high with 21 points at Miss State and followed by 22 points at Texas A&M ... He also had 3 double-doubles (vs Kentucky, at Mizzou and at Miss State).

7th on the school's single-season list

- OVER THE LAST 14 GAMES (including combined 1-point, 6-rebounds vs Tennessee and Vandy):
- ^ AVERAGED: 13.9 pts & 6.8 rebs (take out the UT and Vandy games ... he averaged 16.1 ppg and 7.4 rebs over 12 games)
- ^ Shot 80.8% from the line (59-73) with 24 blocked shots
- Mitchell shook off that 1-point game versus Tennessee with BACK-TO-BACK CAREER GAMES (at Miss State and at A&M)
 - ^ Scored a then career-high 21 points at Miss State with nine rebounds.
 - He was 8-of-12 from the field and 5-of-5 at the line ... The 8 FG made tied his career high
- Scored 15 of his 21 in the second half, making all five FT, with six of his nine rebounds and both blocked shots
- ^ Scored a career-high 22 points at Texas A&M with 13 rebounds.
 - Set career highs for free throws made (10) and attempted (12) and tied his SEC career high for blocked shots (4).
- Scored 13 of his 22 in the first half
- ^ "Only" scored 13 with six rebounds in the win versus Missouri, but he added three assists
- AFTER SCORING ZERO VS VANDY in the regular season
- ^ Scored double figures in the final five games, including 19 vs LS, 18 at Alabama and 18 vs Vandy at the SEC Tourney
- ^ Averaged 18.8 pts 5.2 rebs. Shot 70.2% (33-of-47) from the field and 77.3% (17-of-22) from the line with 11 blocked shots

Brazile Back to Being Brazile

- Trevon Brazile missed eight-plus games due to right knee soreness. He played 4 minutes in his return versus Mizzou and 17 versus Vandy. He then started the last five games.
- In his first four games back, Brazile combined to score 21 points with 9 rebounds and two blocked shots
 - ^ Then, in the regular-season finale at Bama, Brazile scored 12 points with 6 rebounds and two blocked shots
 - ^ He followed that with a 13-point, 12-rebound double-double while adding four blocked shots vs Vandy in the SEC Tourney.

Brazile Had 4 Double-Doubles, 3 in a 4-Game Span (Stanford, Memphis and Duke)

- Trevon Brazile has posted six career double-doubles ... four in the 2023-24 season, including three in a four-game span (Stanford, Memphis and Duke).
- He ranked 13th in the SEC in double-doubles with four.
- ^ STANFORD: Had 14 points and 17 rebounds in the double-overtime win.
- ^ MEMPHIS: Added 13 points and 10 rebounds.
- ^ DUKE: Tallied 19 points and 11 rebound in the win.
- ^ VANDERBILT: Had 13 points and 12 boards, adding four blocked shots, in the overtime win to open the SEC Tourney.
- The 17 boards vs Stanford are a career high and third-most by an SEC player this season.

Brazile Named SEC Player of the Week; Then Rolls Ankle & Was Limited vs Oklahoma

- Monday Dec. 4, was an eventful day for redshirt sophomore Trevon Brazile.
- First, Brazile was named SEC Player of the Week for his impressive performance in the Duke win.
- ^ Recorded a double-double with 19 points and 11 rebounds.
- ^ Made a career-high four 3-pointers and all 11 rebounds were on the defensive end to set a career high.
- ^ It was his third double-double in a four-game span (fifth of his career).
- Later Monday, versus Furman, Brazile scored 13 points, making 2-of-3 from 3PT, before exiting the game with 2:41 left with a sprained ankle ... He did start the Oklahoma game and played 15:21. However, he only played 4:13 in the second half ... Finished with 0 points and just 1 rebound.

Davis Reaches Milestones, Ranks 31st in Pts & 8th in Assists in UA History

- Davonte Davis scored 15 points versus Memphis in the Bahamas to give him 1,001 for his Razorback career.
- ^ Davis finished with 1,118 career points for 31st on the school's all-time list.
- ^ Davis became the 46th player to score 1,000 points in a Razorback uniform and the third in the Eric Musselman era, joining Mason Jones (1,146 points in two seasons) and JD Notae (1,070 in two seasons).

- With six assists versus Missouri, Davis moved into the Razorback top 10.
- ^ He ended with 314 for his career to rank 8th.
- Davis grabbed his 500th rebound versus South Carolina and got his 300th career assist versus Tennessee. Combined with his career points, Davis became just the 2nd Hog to reach career triple of: 1,000 pts, - 500 rebs - 300 assists

^The only Hogs to accomplish the feat are Davis and Todd Day.

Davis 1,118 pts 528 rebs 314 assists Day 2,395 pts 673 rebs 319 assists

- Davis has played 132 career games to tie for fifth in Razorback history and played 2,720 minutes to rank fourth.
- ALL-TIME REBOUNDS AMONG UA "GUARDS": (HogStats)

1. 1.015 Sidney Moncrief 2. 673 Todd Day DAVONTE DAVIS 3, 528

El Magnifico Closes Season Well: Joins 1.000-Pt Club

- El Ellis did not play in the win at Missouri nor the loss at LSU. However, he started the final 12 games of the season
- ^ Played 40 minutes in the overtime loss at Alabama, played all 20 minutes of the second half in the Georgia win and played all 20 minutes of the second half in a at Miss State.
- Vs GEORGIA, tied for the team lead in pts (15), rebs (5), assists (3) and steals (3) while making a season-high in 3-pointers (3).
- Ellis also scored 15 in the win over Texas A&M. He was just 3-of-11 from the field, but was 8-of-8 at the line.
- · At MISS STATE, scored eight points, including four clutch points down the stretch, and led the team with four assists
- Vs VANDY, tied a season-high with 19 points and reached the 1,000-point plateau ... In his previous four games, he combined for 20 points ... He was 7-of-12 from the field, 3-of-6 from 3-point and had three assists ... Scored 15 of his 19 in the second half (5-of-7 FG, 3-of-5 3PT) .. After going down n 16 with 5:54 left, Ellis scored 9 (making three 3's) in a 27-13 run to trim the deficit to one ... Hit two free throw with 6:01 left to score his 1,000th career point.
- Vs LSU: Scored 16 points on 6-of-7 shooting (2-of-2 3PT) with a season highs in rebounds (6) and steals (3) with an SEC high four assists
- At BAMA: Scored 11 points and had four boards with a team-best three assists while playing a team-best 40:08
- · Ellis also came up huge in the win over Duke with nine points and six assists with zero turnovers.
- Ellis, who played two years of Junior College basketball and scored 862 points, is in his third and final year of NCAA Division I basketball. He scored 843 points in two years at Louisville and has 201 points this year at Arkansas to give him 1,044 for his NCAA career.

Long Arms of the Law

- Chandler Lawson, who has a 7-7 wingspan, had 29 blocked shots this season.
- ^ Had a then career-high five blocked shots versus Stanford.
- ^ Tallied a career-high six blocked shots versus Duke All-American Kyle Filipowski.
- ^ Had three blocked shots in the win over Furman.
- ^ BTW. in the charity exhibition vs Purdue, he had three blocked shots and three steals guarding reigning Player of the Year Zach Edey.
- Lawson has 29 blocked shots this season, bettering any of his previous years' totals.
- ^ FR at ORE (14) SO at ORE (12) JR at MEM (9) SR at MEM (19) GradSR at ARK (29)

ARKANSAS IN 2023-24 RANKINGS 🥋





| TEAM IN THE NCAA/SEC | NCAA | SEC | NO. |
|---|------|-----|-------|
| Assist/Turnover Ratio (351 ranked) | 264 | 12 | 0.98 |
| Assists Per Game (351 ranked) | 289 | 12 | 11.7 |
| Bench Points per game (351 ranked) | 12 | 3 | 30.03 |
| Blocks Per Game (351 ranked) | 6 | 3 | 6.1 |
| Effective FG pct (351 ranked) | 207 | 10 | 0.505 |
| Fastbreak Points (351 ranked) | 59 | 5 | 12.24 |
| Field Goal Percentage (351 ranked) | 133 | 6 | 45.3 |
| Field Goal Percentage Defense (351 ranked) | 230 | 13 | 44.6 |
| Fouls Per Game (351 ranked) | 336 | 13 | 19.8 |
| Free Throw Attempts Per Game (351 ranked) | 3 | 1 | 26 |
| Free Throw Percentage (351 ranked) | 40 | 4 | 75.6 |
| Free Throws Made Per Game (351 ranked) | 2 | 1 | 19.7 |
| Rebound Margin (351 ranked) | 271 | 10 | -1.8 |
| Rebounds (Defensive) Per Game (351 ranked) | 105 | 6 | 26.0 |
| Rebounds (Offensive) Per Game (351 ranked) | 293 | 14 | 8.52 |
| Rebounds Per Game (351 ranked) | 227 | 11 | 34.52 |
| Scoring Defense (351 ranked) | 338 | 13 | 79.8 |
| Scoring Margin (351 ranked) | 269 | 12 | -2.0 |
| Scoring Offense (351 ranked) | 66 | 6 | 77.8 |
| Steals Per Game (351 ranked) | 234 | 13 | 6.0 |
| Three Point Attempts Per Game (351 ranked) | 288 | 14 | 18.9 |
| Three Point Percentage (351 ranked) | 286 | 12 | 31.8 |
| Three Point Percentage Defense (351 ranked) | 197 | 12 | 33.9 |
| Three Pointers Per Game (351 ranked) | 306 | 14 | 6.0 |
| Turnover Margin (351 ranked) | 251 | 14 | -0.9 |
| Turnovers Forced Per Game (351 ranked) | 255 | 11 | 11.06 |
| Turnovers Per Game (351 ranked) | 195 | 12 | 12.0 |
| Winning Percentage (351 ranked) | 205 | 12 | 48.5 |

| RAZORBACKS IN THE NCAA/SEC | PLAYER | NCAA | SEC | NO. |
|---|-----------------|------|-----|-------|
| Assist/Turnover Ratio (348 ranked) | | | | |
| Assists (343 ranked) | | | | |
| Assists PerAssist/Turnover Ratio (349 ranked) | | | | |
| Assists (348 ranked) | | | | |
| Assists Per Game (345 ranked) | | | | |
| Blocks (346 ranked) | Makhi Mitchell | 107 | 7 | 46 |
| | Trevon Brazile | 245 | 13 | 32 |
| | Chandler Lawson | 298 | 15 | 29 |
| Blocks Per Game (350 ranked) | Makhi Mitchell | 109 | 6 | 1.39 |
| | Trevon Brazile | 155 | 9 | 1.23 |
| | Chandler Lawson | 331 | 18 | 0.88 |
| Double Doubles (333 ranked) | Makhi Mitchell | 252 | 13 | 4 |
| | Trevon Brazile | 252 | 13 | 4 |
| Field Goal Attempts (346 ranked) | | | | |
| Field Goal Percentage (350 ranked) | Tramon Mark | 140 | 6 | 48 |
| Field Goals (345 ranked) | Tramon Mark | 300 | 16 | 168 |
| Free Throw Attempts (343 ranked) | Khalif Battle | 33 | 2 | 213 |
| | Tramon Mark | 129 | 10 | 163 |
| Free Throw Percentage (350 ranked) | Khalif Battle | 46 | 5 | 87.3 |
| | Tramon Mark | 200 | 16 | 80.4 |
| Free Throws (341 ranked) | Khalif Battle | 17 | 2 | 186 |
| | Tramon Mark | 97 | 9 | 131 |
| Minutes Per Game (350 ranked) | Tramon Mark | 310 | 8 | 32:33 |
| Points (346 ranked) | Tramon Mark | 216 | 12 | 503 |
| | Khalif Battle | 310 | 19 | 472 |
| Points Per Game (350 ranked) | Tramon Mark | 173 | 10 | 16.2 |
| | Khalif Battle | 297 | 16 | 14.8 |
| Rebounds (347 ranked) | | | | |
| Rehounds (Defensive) Per Game (349 ranked) | | | | |

Rebounds (Defensive) Per Game (349 ranked) Rebounds (Offensive) Per Game (347 ranked) Rebounds Per Game (348 ranked) Steals (318 ranked) Steals Per Game (340 ranked) Three Point Attempts (344 ranked) Three Point Percentage (92 ranked) Three Pointers Per Game (341 ranked) Total 3-point FGM (342 ranked) Triple Doubles (6 ranked)



2022-23 SEC STANDINGS

FINAL

| | | SEC | PCT. | HOME | AWAY | OVERALL | PCT. | HOME | ROAD | NEUTRAL | STRK |
|----|-------------------|------|------|------|------|---------|------|------|------|---------|------|
| 1 | Tennessee | 14-4 | .778 | 7-2 | 7-2 | 27-9 | .750 | 14-2 | 8-3 | 5-4 | L1 |
| 2 | Alabama | 13-5 | .722 | 8-1 | 5-4 | 25-12 | .767 | 14-2 | 5-5 | 6-5 | L1 |
| | Auburn | 13-5 | .722 | 8-1 | 5-4 | 27-8 | .771 | 15-1 | 5-5 | 7-2 | L1 |
| | Kentucky | 13-5 | .722 | 7-2 | 6-3 | 23-10 | .697 | 14-4 | 7-3 | 2-3 | L2 |
| | South Carolina | 13-5 | .706 | 6-3 | 7-2 | 26-8 | .765 | 14-3 | 8-3 | 4-2 | L2 |
| 6 | Florida | 11-7 | .611 | 8-1 | 3-6 | 24-12 | .667 | 14-1 | 3-7 | 7-4 | L2 |
| 7 | Texas A&M | 9-9 | .500 | 5-4 | 4-5 | 21-15 | .583 | 10-5 | 6-6 | 5-4 | L1 |
| | LSU | 9-9 | .500 | 6-3 | 3-6 | 17-16 | .515 | 12-6 | 3-7 | 2-3 | L2 |
| 9 | Mississippi State | 8-10 | .444 | 6-3 | 2-7 | 21-14 | .600 | 11-4 | 2-8 | 8-2 | L2 |
| 10 | Ole Miss | 7-11 | .389 | 5-4 | 2-7 | 20-12 | .625 | 14-4 | 4-7 | 2-1 | L3 |
| 11 | Arkansas | 6-12 | .333 | 4-5 | 2-7 | 16-17 | .485 | 11-6 | 2-7 | 3-4 | LI |
| | Georgia | 6-12 | .333 | 3-6 | 3-6 | 20-17 | .541 | 13-6 | 6-6 | 1-5 | L1 |
| 13 | Vanderbilt | 4-14 | .222 | 3-6 | 1-8 | 9-23 | .281 | 8-10 | 1-9 | 0-4 | L1 |
| 14 | Missouri | 0-18 | .000 | 0-9 | 0-9 | 8-24 | .250 | 6-11 | 2-10 | 0-3 | L19 |

| | AP (FINA | 111 | |
|---------------|-------------------|-------|------|
| | | | |
| 1 | UConn (58) | 37-3 | 1450 |
| 2
3 | Purdue | 34-5 | 1386 |
| | ALABAMA | 25-12 | 1216 |
| 4 | Houston | 32-5 | 1216 |
| 5 | TENNESSEE | 27-9 | 1203 |
| 6 | Illinois | 29-9 | 1099 |
| 7 | NORTH CAROLINA | 29-8 | 1046 |
| 8 | Iowa State | 29-8 | 1008 |
| 9 | DUKE | 27-9 | 980 |
| 10 | NC State | 26-15 | 927 |
| 11 | Marquette | 27-10 | 827 |
| 12 | Arizona | 27-9 | 824 |
| 13 | Creighton | 25-10 | 800 |
| 14 | Clemson | 24-12 | 748 |
| 15 | Gonzaga | 27-8 | 683 |
| 16 | Baylor | 24-11 | 536 |
| 17 | San Diego State | 26-11 | 504 |
| 18 | | 27-8 | 465 |
| 19 | Kansas | 23-11 | 268 |
| 20 | KENTUCKY | 23-10 | 244 |
| 21 | Saint Mary's (CA) | 26-8 | 206 |
| 22 | | 28-7 | 183 |
| | Washington State | 25-10 | 140 |
| 24 | Dayton | 25-8 | 119 |
| | SOUTH CAROLINA | 26-8 | 110 |
| | | • | |

RECEIVING VOTES: TEXAS A&M 87, Oregon 77, Colorado 75, BYU 71, Texas 62, James Madison 61, Seton Hall 39, Grand Canyon 37, Wisconsin 27, Northwestern 23, Texas Tech 19, Indiana State 18, Miami 13, Michigan State 12, Duquesne 9, Yale 7, ARKANSAS 6, New Mexico 6, Colorado State 5, Maryland 5, FLORIDA 4, Rutgers 2, Oakland 1, Nevada 1.

| | COACHES (F | INAL) | |
|----|------------------|-------|-----|
| 1 | UConn (31) | 37-3 | 775 |
| 2 | Purdue | 34-5 | 744 |
| 3 | Houston | 32-5 | 651 |
| 4 | ALABAMA | 25-12 | 642 |
| 5 | TENNESSEE | 27-9 | 638 |
| 6 | NORTH CAROLINA | 29-8 | 578 |
| 7 | Illinois | 29-9 | 561 |
| 8 | Iowa State | 29-8 | 539 |
| 9 | DUKE | 27-9 | 521 |
| 10 | Creighton | 25-10 | 473 |
| 11 | Marquette | 27-10 | 457 |
| 12 | Arizona | 27-9 | 440 |
| 13 | NC State | 26-15 | 389 |
| 14 | Baylor | 24-11 | 330 |
| 15 | Clemson | 24-12 | 325 |
| 16 | Gonzaga | 27-8 | 312 |
| 17 | AUBURN | 27-8 | 302 |
| 18 | | 26-11 | 217 |
| 19 | KENTUCKY | 23-10 | 171 |
| 20 | Utah State | 28-7 | 164 |
| 21 | Kansas | 23-11 | 135 |
| 22 | Saint Mary's | 26-8 | 128 |
| 23 | SOUTH CAROLINA | 26-8 | 124 |
| 24 | Washington State | 25-10 | 62 |
| 25 | Texas Tech | 23-11 | 49 |
| | | | |

RECEIVING VOTES: BYU 48; FLORIDA 44; Dayton 37; Colorado 35; Wisconsin 30; James Madison 30; Seton Hall 27; Indiana State 16; Texas 15; Michigan State 14; TEXAS A&M 13; Oregon 10; Oakland 10; Grand Canyon 9; Northwestern 5; Yale 2; Boise State 2; Nevada 1.

HOGS RANKING BY WEEK

| WEEK | AP | COACH | <u>Net</u> |
|-----------|-----------------|-----------------|------------|
| Preseason | 14 | 14 | No Poll |
| Nov. 13 | 14 | 14 | No Poll |
| Nov. 20 | 20 | RV (#26) | No Poll |
| Nov. 27 | RV (#35) | RV (#43) | No Pol |
| Dec. 4 | RV (#36) | | 117_ |
| Dec. 11 | | | 103 |
| Dec. 18 | | | 101 |
| Dec. 25 | | | 96 |
| Jan. 1 | | | 89 |
| Jan. 8 | | | 105 |
| Jan. 15 | | | 113 |
| Jan. 22 | | | 118 |
| Jan. 29 | | | 130 |
| Feb. 5 | | | 131_ |
| Feb. 12 | | | 128 |
| Feb. 19 | | | 136 |
| Feb. 26 | | | 121 |
| Mar 4 | | | 121 |
| Mar 11 | | | 109 |
| Mar 18 | | | 115 |
| FINAL 4/8 | RV (#42) | - | 115 |

| | Ranking in AP Poll unless " * " indicating <u>only ranked</u> in the Coaches Poll | | | | | | | | | |
|------------------|---|---|---|--|--|---|--|--|--|--|
| As Overall H A N | | | A | N | Last Meeting | Last Win | | | | |
| i | As #1 | 16-4 | 8-0 | 6-2 | 2-2 | W, 97-79 vs #14 Georgetown @MEM (11/27/94) | | | | |
| | As #2 | 38-4 | 17-1 | 7-0 | 14-3 | W, 76-72 vs #2 Duke @NCAA (4/4/94) | Same | | | |
| | As #3 | 29-5 | 13-0 | 10-5 | 6-0 | W, 97-79 vs Tennessee (1/7/95) | Same | | | |
| | As #4 | 13-2 | 8-0 | 3-2 | 2-0 | W, 94-71 at Missouri (12/3/94) | Same | | | |
| | As #5 | 13-8 | 1-1 | 2-4 | 10-3 | L (OT), 95-93 vs #3 Kentucky @SEC (3/12/95) | | | | |
| | | | 7-1 | L, 89-78 vs #1 UCLA @NCAA (4/3/95)
W, 68-66 vs Auburn (3/4/95) | 75-68 vs #4 N. Carolina @NCAA (4/1/95)
Same | | | | | |
| | | | 2-4 | L, 78-71 vs LSU @SEC (3/13/21) | 70-64 vs Missouri @SEC (3/12/21) | | | | | |
| | As #9 | 27-7 | 7-1 | 6-2 | 15-4 | L, 60-57 at LSU (12/28/22) | 88-78 vs Oklahoma (12/10/22) @ Tulsa | | | |
| | As #10 | | 11-1 | 2-1 | 7-2 | W, 85-51 vs UNC Asheville (12/21/22) | Same | | | |
| | As #11 | 22-6 | 12-2 | 6-4 | 4-0 | W, 99-58 vs San Jose St (12/03/22) | Same | | | |
| | As #12 | | 11-0 | 8-5 | 2-4 | L, 88-66 vs Oklahoma (12/11/21) | 86-66 vs Charlotte (12/8/21) | | | |
| | As #13 | 18-6 | 12-1 | 3-5 | 3-0 | L, 72-59 at #22 Auburn (1/7/23) | 74-68 vs #20 Missouri (1/4/23) | | | |
| | As #14 | 32-6 | 16-1 | 8-2 | 8-3 | L, 78-72 vs UNCG (11/17*23) | 86-77 vs Old Dominion (11/13/23) | | | |
| | As #15 | 16-6 | 4-2 | 9-2 | 3-2 | L, 97-84 at Vanderbilt (1/14/23) | 90-68 vs Tennessee State (11/17/00) | | | |
| | As #16 | 17-5 | 12-0 | 3-4 | 2-1 | W, 93-80 vs UNI (11/17/21) | Same | | | |
| l | As #17 | | 5-0 | | ***8-7 | W, 69-78 vs #9 Duke @NCAA (3/26/22) | 74-68 vs #1 Gonzaga @NCAA (3/24/22) | | | |
| l | As #18 | | *10-4 | 8-4 | 2-1 | W, 75-73 vs #6 Kentucky (2/26/22) | Same | | | |
| l | As #19 | | 8-2 | 3-3 | 5-2 | L, 96-82 vs Ole Miss (1/17/15) | 67-45 vs Wofford (11/9/07) | | | |
| | As #20 | | **11-0 | | ***13-6 | L, 87-72 vs #14 N. Carolina @Atlantis (11/24/23) | | | | |
| ı | As #21 | 6-4 | 3-0 | 0-1 | | L, 87-78 vs #15 N. Carolina @NCAA (3/21/15) | | | | |
| | As #22 | 8-5
7-1 | 4-1
5-0 | 2-3 | 2-1 | L, 78-77 at Auburn (1/6/18) | 84-79 (OT) vs Miss State @SEC (3/6/99) | | | |
| | As #23 | 7-1
7-1 | 5-0 | 2-1 | | W, 58-48 vs #16 Tennessee (2/19/22)
L, 89-81 vs Hofstra @ NLR (12/18/21) | Same
Same | | | |
| | | | W, 69-57 vs Ole Miss (01/21/23) | Same | | | | | | |
| | TOT. | | | | 127-54 | L, 87-72 vs #14 N. Carolina (11/24/23) | 77-74 20T vs Stanford (11/22/23) | | | |
| | | | | | | | | | | |
| | 101. | TTI 101 | 207 10 | | | | | | | |
| | 101. | 771 101 | 1204 10 | | ARK | ANSAS VERSUS THE P
Poll unless * indicating only ranked in th | OLLS | | | |
| | Vs | Overall | Н | Rankir
A | ARK
ng in AP
N | ANSAS VERSUS THE P
Poll unless * indicating only ranked in th
Last Meeting | OLLS
e Coaches Poll
Last Win | | | |
| | <u>Vs</u>
Vs #1 | Overall
3-11 | H
1-2 | Rankir
A
0-2 | ARK
ng in AP
N
2-7 | ANSAS VERSUS THE P
Poll unless * indicating only ranked in th
Last Meeting
W, 74-68 vs Gonzaga @NCAA (03/24/22) | OLLS
e Coaches Poll
Last Win
Same | | | |
| | Vs
Vs #1
Vs #2 | Overall
3-11
6-9 | H
1-2
5-2 | Rankir
A
0-2
0-6 | ARKA
ng in AP
N
2-7
1-1 | ANSAS VERSUS THE P
Poll unless * indicating only ranked in th
Last Meeting
W, 74-68 vs Gonzaga @NCAA (03/24/22)
L, 86-83 at Alabama (2/25/23) | OLLS
e Coaches Poll
Last Win | | | |
| | Vs
Vs #1
Vs #2
Vs #3 | Overall
3-11
6-9
0-15 | H
1-2
5-2
0-1 | Rankir A 0-2 0-6 0-3 | ARK
ng in AP
N
2-7
1-1
0-11 | ANSAS VERSUS THE P Poll unless * indicating only ranked in th Last Meeting W, 74-68 vs Gonzaga @NCAA (03/24/22) L, 86-63 at Alabama (2/25/23) L, 81-72 vs Baylor @ NCAA (3/29/21) | OLLS e Coaches Poll Last Win Same Same | | | |
| | Vs #1
Vs #2
Vs #3
Vs #4 | Overall 3-11 6-9 0-15 6-13 | H
1-2
5-2
0-1
2-3 | Rankir A 0-2 0-6 0-3 1-7 | ARK
ng in AP
N
2-7
1-1
0-11
3-3 | ANSAS VERSUS THE P
P Poll unless * indicating only ranked in th
Last Meeting
W, 74-68 vs Gonzaga @NCAA (03/24/22)
L, 86-83 at Alabama (2/25/23)
L, 81-72 vs Baylor @ NCAA (3/29/21)
W, 72-71 vs Kansas @ NCAA (3/18/23) | OLLS e Coaches Poll Last Win Same Same Same | | | |
| | Vs #1
Vs #2
Vs #3
Vs #4
Vs #5 | 0verall
3-11
6-9
0-15
6-13
4-4 | H
1-2
5-2
0-1
2-3
4-1 | Rankir
A
0-2
0-6
0-3
1-7
0-1 | ARK
ng in AP
2-7
1-1
0-11
3-3
0-2 | ANSAS VERSUS THE P Poll unless * indicating only ranked in th Last Meeting W, 74-68 vs Gonzaga @NCAA (03/24/22) L, 86-83 at Alabama (2/25/23) L, 81-72 vs Baylor @ NCAA (3/29/21) W, 72-71 vs Kansas @ NCAA (3/18/23) W, 74-71 vs Texas A&M (1/27/16) | OLLS e Coaches Poll Last Win Same Same | | | |
| | Vs Ws #1
Vs #2
Vs #3
Vs #4
Vs #5
Vs #6 | 0verall
3-11
6-9
0-15
6-13
4-4
7-12 | H
1-2
5-2
0-1
2-3
4-1
4-4 | Rankir
A
0-2
0-6
0-3
1-7
0-1
0-5 | ARK
ng in AP
N
2-7
1-1
0-11
3-3
0-2
3-3 | ANSAS VERSUS THE P
Poll unless * indicating only ranked in th
Last Meeting
W, 74-68 vs Gonzaga @NCAA (03/24/22)
L, 86-63 at Alabama (2/25/23)
L, 81-72 vs Baylor @ NCAA (3/29/21)
W, 72-71 vs Kansas @ NCAA (3/18/23)
W, 74-71 vs Texas A&M (1/27/16)
L, 63-57 vs Kentucky (1/27/24) | OLLS e Coaches Poll Last Win Same Same | | | |
| | Vs #1
Vs #2
Vs #3
Vs #4
Vs #5
Vs #6
Vs #7 | Overall
3-11
6-9
0-15
6-13
4-4
7-12
2-5 | H
1-2
5-2
0-1
2-3
4-1
4-4
2-0 | Rankir
A
0-2
0-6
0-3
1-7
0-1
0-5
0-1 | ARK
ng in AP
N
2-7
1-1
0-11
3-3
0-2
3-3
0-4 | ANSAS VERSUS THE P Poll unless * indicating only ranked in th Last Meeting W, 74-68 vs Gonzaga @NCAA (03/24/22) L, 86-83 at Alabama (2/25/23) L, 81-72 vs Baylor @ NCAA (3/29/21) W, 72-71 vs Kansas @ NCAA (3/18/23) W, 74-71 vs Texas A&M (1/27/16) L, 63-57 vs Rehutoky (1/27/24) W, 80-75 vs Duke *11/29/23) | OLLS e Coaches Poll Last Win Same Same Same Same T5-73 vs Kentucky (2/26/22) Same | | | |
| | Vs #1
Vs #2
Vs #3
Vs #4
Vs #5
Vs #6
Vs #7
Vs #8 | 0verall
3-11
6-9
0-15
6-13
4-4
7-12
2-5
3-5 | H
1-2
5-2
0-1
2-3
4-1
4-4
2-0
2-1 | Rankii
A
0-2
0-6
0-3
1-7
0-1
0-5
0-1
1-3 | ARK
ng in AP
N
2-7
1-1
0-11
3-3
0-2
3-3
0-4
0-1 | ANSAS VERSUS THE P P Poll unless * indicating only ranked in th Last Meeting W, 74-68 vs Gonzaga @NCAA (03/24/22) L, 86-83 at Alabama (2/25/23) L, 81-72 vs Baylor @ NCAA (3/29/21) W, 72-71 vs Kansas @ NCAA (3/18/23) W, 74-71 vs Texas A&M (1/27/16) L, 63-57 vs Kentucky (1/27/24) W, 80-75 vs Duke "11/29/23) L, 92-63 vs Tennessee (2/14/24) | OLLS e Coaches Poll Last Win Same Same Same Same Same Same 8- Same 8- Same 8- Same 8- Same 8- Same 8- Same 8-61 vs Alabama (1/6/07) | | | |
| | Vs #1
Vs #2
Vs #3
Vs #4
Vs #5
Vs #6
Vs #7
Vs #8
Vs #9 | 0verall
3-11
6-9
0-15
6-13
4-4
7-12
2-5
3-5
2-6 | H
1-2
5-2
0-1
2-3
4-1
4-4
2-0
2-1
0-0 | Rankii
A
0-2
0-6
0-3
1-7
0-1
0-5
0-1
1-3
1-4 | ARK
ng in AP
N
2-7
1-1
0-11
3-3
0-2
3-3
0-4
0-1
1-2 | ANSAS VERSUS THE P P Poll unless * indicating only ranked in th Last Meeting W, 74-68 vs Gonzaga @NCAA (03/24/22) L, 86-83 at Alabama (2/25/23) W, 72-71 vs Baylor @ NCAA (3/29/21) W, 72-71 vs Kansas @ NCAA (3/18/23) W, 74-71 vs Texas A&M (1/27/16) L, 63-57 vs Kentucky (1/27/24) W, 80-75 vs Duke **11/29/23) L, 92-63 vs Tennessee (2/14/24) L, 78-69 vs Duke @NCAA (3/26/22) | OLLS e Coaches Poll Last Win Same Same Same Same 75-73 vs Kentucky (2/26/22) Same 88-61 vs Alabama (1/6/07) 91-82 vs Arizona @NCAA (4/2/94) | | | |
| | Vs #1
Vs #2
Vs #3
Vs #4
Vs #5
Vs #6
Vs #7
Vs #8 | 0verall
3-11
6-9
0-15
6-13
4-4
7-12
2-5
3-5 | H
1-2
5-2
0-1
2-3
4-1
4-4
2-0
2-1 | Rankii
A
0-2
0-6
0-3
1-7
0-1
0-5
0-1
1-3 | ARK
ng in AP
N
2-7
1-1
0-11
3-3
0-2
3-3
0-4
0-1
1-2
1-3 | ANSAS VERSUS THE P P Poll unless * indicating only ranked in th Last Meeting W, 74-68 vs Gonzaga @NCAA (03/24/22) L, 86-83 at Alabama (2/25/23) W, 72-71 vs Baylor @ NCAA (3/29/21) W, 72-71 vs Kansas @ NCAA (3/18/23) W, 74-71 vs Texas A&M (1/27/16) L, 63-57 vs Kentucky (1/27/24) W, 80-75 vs Duke "11/29/23) L, 192-63 vs Tennessee (2/14/24) L, 78-69 vs Duke @NCAA (3/26/22) L, 88-65 vs UConn @NCAA (03/23/23) | OLLS e Coaches Poll Last Win Same Same Same T5-73 vs Kentucky (2/26/22) Same 88-61 vs Alabama (1/6/07) 91-82 vs Arizona @NCAA (4/2/94) (OT), 86-81 at Missouri (2/13/21) | | | |
| | Vs Ws #1
Vs #2
Vs #3
Vs #4
Vs #5
Vs #6
Vs #7
Vs #8
Vs #9
Vs #10 | 0verall
3-11
6-9
0-15
6-13
4-4
7-12
2-5
3-5
2-6
5-6 | H
1-2
5-2
0-1
2-3
4-1
4-4
2-0
2-1
0-0
2-2 | Rankir
A
0-2
0-6
0-3
1-7
0-1
0-5
0-1
1-3
1-4
2-1 | ARK
ng in AP
N
2-7
1-1
0-11
3-3
0-2
3-3
0-4
0-1
1-2 | ANSAS VERSUS THE P P Poll unless * indicating only ranked in th Last Meeting W, 74-68 vs Gonzaga @NCAA (03/24/22) L, 86-83 at Alabama (2/25/23) W, 72-71 vs Baylor @ NCAA (3/29/21) W, 72-71 vs Kansas @ NCAA (3/18/23) W, 74-71 vs Texas A&M (1/27/16) L, 63-57 vs Kentucky (1/27/24) W, 80-75 vs Duke **11/29/23) L, 92-63 vs Tennessee (2/14/24) L, 78-69 vs Duke @NCAA (3/26/22) | OLLS e Coaches Poll Last Win Same Same Same Same 75-73 vs Kentucky (2/26/22) Same 88-61 vs Alabama (1/6/07) 91-82 vs Arizona @NCAA (4/2/94) | | | |
| | Vs #1
Vs #2
Vs #3
Vs #4
Vs #5
Vs #6
Vs #7
Vs #8
Vs #9
Vs #10
Vs #11 | 3-11
6-9
0-15
6-13
4-4
7-12
2-5
3-5
2-6
5-6
5-8 | H
1-2
5-2
0-1
2-3
4-1
4-4
2-0
2-1
0-0
2-2
2-2 | Rankin
A
0-2
0-6
0-3
1-7
0-1
0-5
0-1
1-3
1-4
2-1
1-4
2-5
0-2 | ARK N
2-7
1-1
0-11
3-3
0-2
3-3
0-4
0-1
1-2
1-3
2-2
*3-3
3-2 | ANSAS VERSUS THE PP Poll unless * indicating only ranked in th Last Meeting W, 74-68 vs Gonzaga @NCAA (03/24/22) L, 86-83 at Alabama (2/25/23) L, 81-72 vs Baylor @ NCAA (3/18/23) W, 72-71 vs Kansas @ NCAA (3/18/23) W, 74-71 vs Texas A&M (1/27/16) L, 63-57 vs Kentucky (1/27/24) W, 80-75 vs Duke *11/29/23) L, 92-63 vs Tennessee (2/14/24) L, 78-69 vs Duke @NCAA (03/23/23) L, 017, 79-76 vs Aubrun (2/4/20) L, 75-75 at Tennessee (2/28/23) L, 78-74 at Tennessee (3/5/22) | OLLS e Coaches Poll Last Win Same Same Same Same T5-73 vs Kentucky (2/26/22) Same 88-61 vs Alabama (1/6/07) 91-82 vs Arizona @NCAA (4/2/94) (01), 86-81 at Missouri (2/13/21) 104-93 vs Missouri (12/5/95) | | | |
| | Vs #1 Vs #2 Vs #3 Vs #4 Vs #5 Vs #6 Vs #7 Vs #8 Vs #9 Vs #11 Vs #12 Vs #13 Vs #14 | 0verall 3-11 6-9 0-15 6-13 4-4 7-12 2-5 3-5 2-6 5-6 5-8 7-10 6-4 5-8 | H
1-2
5-2
0-1
2-3
4-1
4-4
2-0
2-1
0-0
2-2
2-2
2-2
3-0
3-2 | Rankin
A
0-2
0-6
0-3
1-7
0-1
0-5
0-1
1-3
1-4
2-1
1-4
2-5
0-2
0-3 | ARK 1
ng in AP N 2-7 1-1 0-11 3-3 0-2 3-3 0-4 0-1 1-2 1-3 2-2 *3-3 3-2 2-3 | ANSAS VERSUS THE P P Poll unless * indicating only ranked in th Last Meeting W, 74-68 vs Gonzaga @NCAA (03/24/22) L, 86-83 at Alabama (2/25/23) W, 72-71 vs Baylor @ NCAA (3/29/21) W, 72-71 vs Kansas @ NCAA (3/18/23) W, 74-71 vs Texas A&M (1/27/16) L, 63-57 vs Kentucky (1/27/24) W, 80-75 vs Duke *11/29/23) L, 92-63 vs Tennessee (2/14/24) L, 78-69 vs Duke @NCAA (03/23/23) L (01), 79-76 vs Auburn (2/4/20) L, 75-57 at Tennessee (2/28/23) L, 78-74 Tennessee (2/5/22) L, 88-772 vs North Carolina (11/24/24) | OLLS e Coaches Poll Last Win Same Same Same Same 5-7-73 vs Kentucky (2/26/22) Same 88-61 vs Alabama (1/6/07) 91-82 vs Arizona @NCAA (4/2/94) (OT), 86-81 at Missouri (2/13/21) 104-93 vs Missouri (12/5/95) Same | | | |
| | Vs #1 Vs #2 Vs #3 Vs #4 Vs #5 Vs #6 Vs #7 Vs #8 Vs #9 Vs #11 Vs #12 Vs #13 Vs #14 Vs #15 | 0verall 3-11 6-9 0-15 6-13 4-4 7-12 2-5 3-5 2-6 5-6 5-6 5-8 7-10 6-4 5-8 3-5 | H
1-2
5-2
0-1
2-3
4-1
4-4
2-0
2-1
0-0
2-2
2-2
2-2
2-2
3-0
3-2 | Rankin
A
0-2
0-6
0-3
1-7
0-1
0-5
0-1
1-3
1-4
2-1
1-4
2-5
0-2
0-3
0-2 | ARK/
ng in AP
N
2-7
1-1
0-11
3-3
0-2
3-3
0-4
0-1
1-2
1-3
2-2
*3-3
3-2
2-3
0-3 | ANSAS VERSUS THE P Poll unless * indicating only ranked in th Last Meeting W, 74-68 vs Gonzaga @NCAA (03/24/22) L, 86-83 at Alabama (2/25/23) L, 81-72 vs Baylor @ NCAA (3/29/21) W, 72-71 vs Kansas @ NCAA (3/18/23) W, 74-71 vs Texas A&M (1/27/16) L, 63-57 vs Kentucky (1/27/24) W, 80-75 vs Duke *11/29/23) L, 92-63 vs Tennessee (2/14/24) L, 78-69 vs Duke @NCAA (3/26/22) L, 88-65 vs UConn @NCAA (03/23/23) L (07), 79-76 vs Auburn (2/4/20) L, 75-57 at Tennessee (2/5/22) L, 87-72 vs North Carolina (11/24/24) L, 87-78 vs North Carolina (11/24/24) L, 87-78 vs N. Carolina @NCAA (3/21/15) | OLLS e Coaches Poll Last Win Same Same Same Same T5-73 vs Kentucky (2/26/22) Same 88-61 vs Alabama (1/6/07) 91-82 vs Arizona @NCAA (4/2/94) (01), 86-81 at Missouri (2/13/21) 104-93 vs Missouri (12/5/95) Same 87-85 vs Kentucky (1/14/14) 91-82 vs Auburn (2/27/18) 98-88 vs Mississispi State (1/7/12) | | | |
| | Vs #1
Vs #2
Vs #3
Vs #4
Vs #5
Vs #6
Vs #7
Vs #8
Vs #10
Vs #11
Vs #12
Vs #15
Vs #14
Vs #15
Vs #16 | 0verall 3-11 6-9 0-15 6-13 4-4 7-12 2-5 3-5 2-6 5-6 5-6 5-8 7-10 6-4 5-8 3-5 4-9 | H
1-2
5-2
0-1
2-3
4-1
4-4
2-0
2-1
0-0
2-2
2-2
2-2
3-0
3-2
3-0
2-2 | Rankii
A
0-2
0-6
0-3
1-7
0-1
0-5
0-1
1-3
1-4
2-1
1-4
2-5
0-2
0-3
0-2
0-6 | ARKI,
ang in AP
N
2-7
1-1
0-11
3-3
0-2
3-3
0-4
0-1
1-2
1-3
2-2
*3-3
3-2
2-3
0-3
2-1 | ANSAS VERSUS THE PP Poll unless * indicating only ranked in th Last Meeting W, 74-68 vs Gonzaga @NCAA (03/24/22) L, 86-83 at Alabama (2/25/23) L, 81-72 vs Baylor @ NCAA (3/29/21) W, 72-71 vs Kansas @ NCAA (3/18/23) W, 74-71 vs Texas A&M (1/27/16) L, 63-57 vs Kentucky (1/27/24) W, 80-75 vs Duke "11/29/23) L, 92-63 vs Tennessee (2/14/24) L, 78-69 vs Duke @NCAA (3/26/22) L, 88-65 vs UConn @NCAA (3/26/22) L, 88-65 vs UConn @NCAA (3/25/23) L, 78-74 at Tennessee (3/5/22) L, 87-78 vs N. Carolina @NCAA (3/21/15) L, 92-88 0T at Alabama (3/9/24) | OLLS e Coaches Poll Last Win Same Same Same 5 Same 8-61 vs Alabama (1/6/07) 91-82 vs Arizona @NCAA (4/2/94) (OT), 86-81 at Missouri (2/13/21) 104-93 vs Missouri (1/2/5/95) Same 87-85 vs Kentucky (1/4/14) 91-82 vs Auburn (2/27/18) 98-88 vs Mississispipi State (1/7/12) Same | | | |
| | Vs #1
Vs #3
Vs #4
Vs #4
Vs #5
Vs #6
Vs #1
Vs #1
Vs #15
Vs #14
Vs #15
Vs #14
Vs #15
Vs #16
Vs #17
Vs | 0verall 3-11 6-9 0-15 6-13 4-4 7-12 2-5 3-5 2-6 5-6 5-8 7-10 6-4 5-8 3-5 4-9 4-4 | H
1-2
5-2
0-1
2-3
4-1
4-4
2-0
2-1
0-0
2-2
2-2
2-2
3-0
3-0
2-2
1-2 | Rankin
A
0-2
0-6
0-3
1-7
0-1
0-5
0-1
1-3
1-4
2-1
1-4
2-5
0-2
0-3
0-2
0-6
1-1 | ARK, 1919 in AP N 2-7 1-1 0-11 3-3 0-2 3-3 0-4 0-1 1-2 1-3 2-2 3-3 3-2 2-3 0-3 2-1 2-1 | ANSAS VERSUS THE PP Poll unless * indicating only ranked in th Last Meeting W, 74-68 vs Gonzaga @NCAA (03/24/22) L, 86-83 at Alabama (2/25/23) L, 81-72 vs Baylor @ NCAA (3/29/21) W, 72-71 vs Kansas @ NCAA (3/18/23) W, 74-71 vs Texas A&M (1/27/16) L, 63-57 vs Kentucky (1/27/24) W, 80-75 vs Duke "11/29/23) L, 92-63 vs Tennessee (2/14/24) L, 78-69 vs Duke @NCAA (3/26/22) L, 88-65 vs UConn @NCAA (3/26/22) L, 88-65 vs UConn @NCAA (3/25/23) L, (75-57 at Tennessee (2/28/23) L, 78-74 at Tennessee (3/5/22) L, 87-72 vs North Carolina (11/24/24) L, 87-78 vs N. Carolina @NCAA (3/21/15) L, 92-88 OT at Alabama (3/9/24) L, 67-64 at Baylor (1/28/23) | OLLS e Coaches Poll Last Win Same Same Same Same 8 Same 8 Same 88-61 vs Alabama (1/6/07) 91-82 vs Arizona @NCAA (4/2/94) (0T), 86-81 at Missouri (2/13/21) 104-93 vs Missouri (12/5/95) Same 87-85 vs Kentucky (1/14/14) 91-82 vs Auburn (2/27/18) 98-88 vs Mississippi State (1/7/12) Same (0T), 78-74 vs San Diego St (11/23/22) | | | |
| | Vs #1
Vs #2
Vs #3
Vs #4
Vs #5
Vs #6
Vs #7
Vs #1
Vs #1 | 3-11
6-9
0-15
6-13
4-4
7-12
2-5
3-5
2-6
5-6
5-8
7-10
6-4
5-8
4-4
5-8 | H
1-2
5-2
0-1
2-3
4-1
4-4
2-0
2-1
0-0
2-2
2-2
2-2
3-0
3-2
3-3
3-2
1-2
1-2 | Rankii
A
0-2
0-6
0-3
1-7
0-1
0-5
0-1
1-3
1-4
2-1
1-4
2-5
0-2
0-3
0-2
0-6
1-1
2-3 | ARK, 19 in AP N 2-7 1-1 0-11 3-3 0-2 3-3 0-4 1-2 1-3 2-2 2-3 3-2 2-2 2-3 2-1 2-1 2-3 | ANSAS VERSUS THE P P Poll unless * indicating only ranked in th Last Meeting W, 74-68 vs Gonzaga @NCAA (03/24/22) L, 86-83 at Alabama (2/25/23) W, 74-71 vs Exasy A&M (1/27/16) L, 63-57 vs Kentucky (1/27/24) W, 72-71 vs Kansas @ NCAA (3/18/23) W, 74-71 vs Texas A&M (1/27/16) L, 63-57 vs Kentucky (1/27/24) W, 80-75 vs Duke *11/29/23) L, 92-63 vs Tennessee (2/14/24) L, 78-69 vs Duke @NCAA (03/23/23) L (01), 79-76 vs Augunt (2/4/20) L, 75-57 at Tennessee (2/28/23) L, 78-74 at Tennessee (3/5/22) L, 87-78 vs N. Carolina @NCAA (3/21/15) L, 87-78 vs N. Carolina @NCAA (3/21/15) L, 92-88 0T at Alabama (3/9/24) L, 67-64 at Baylor (1/28/23) L, 67-64 ts Baylor (1/28/23) L, 67-64 vs Texas A&M @SEC (3/10/23) | OLLS e Coaches Poll Last Win Same Same Same Same 75-73 vs Kentucky (2/26/22) Same 88-61 vs Alabama (1/6/07) 91-82 vs Arizona @NCAA (4/2/94) (0T), 86-81 at Missouri (2/13/21) 104-93 vs Missouri (12/5/95) Same 87-85 vs Kentucky (1/14/14) 91-82 vs Auburn (2/27/18) 98-88 vs Mississippi State (1/7/12) Same (0T), 78-74 vs San Diego St (11/23/22) 80-73 at Ole Miss (1-31-10) | | | |
| | Vs #1
Vs #2
Vs #3
Vs #4
Vs #5
Vs #6
Vs #7
Vs #10
Vs #11
Vs #15
Vs #17
Vs #17
Vs #18
Vs #17
Vs #18
Vs #18
Vs #19
Vs | 3-11
6-9
0-15
6-13
4-4
7-12
2-5
3-5
2-6
5-6
5-8
3-5
4-9
4-4
5-8
8-4 | H
1-2
5-2
0-1
2-3
4-1
4-4
2-0
2-1
0-0
2-2
2-2
2-2
3-0
3-2
3-0
2-2
1-2
1-2
3-1 | Rankii
A
0-2
0-6
0-3
1-7
0-1
0-5
0-1
1-3
1-4
2-1
1-4
2-5
0-2
0-6
0-1
1-3
1-4
2-5
0-2
0-6
1-4
2-5
0-2
0-6
1-1
1-2
1-3
1-4
2-5
1-2
1-3
1-4
2-3
1-1
1-3
1-1
1-3
1-1
1-3
1-4
2-3
1-1
1-2
1-2
1-3
1-3
1-4
2-3
1-4
2-3
1-4
2-3
1-4
2-3
1-4
2-3
1-4
2-3
1-4
2-3
1-4
2-3
1-4
2-3
1-4
2-3
1-4
2-3
1-4
2-3
1-4
2-3
1-4
2-3
1-4
2-3
1-4
2-3
1-4
2-3
1-4
2-3
1-4
2-3
1-4
2-3
1-4
2-3
1-4
2-3
1-4
2-3
1-4
2-3
1-4
2-3
1-4
2-3
1-4
2-3
1-4
2-3
1-4
2-3
1-4
2-3
1-4
2-3
1-4
2-3
1-4
2-3
1-4
1-4
2-3
1-4
1-5
1-6
1-6
1-7
1-7
1-7
1-7
1-7
1-7
1-7
1-7 | RRK, 19 in AP N 2-7 1-1 0-11 3-3 0-2 3-3 0-4 0-1 1-2 1-3 2-2 2-3 3-2 2-1 2-3 2-2 2-3 2-2 | ANSAS VERSUS THE P Poll unless * indicating only ranked in th Last Meeting W, 74-68 vs Gonzaga @NCAA (03/24/22) L, 86-83 at Alabama (2/25/23) L, 81-72 vs Baylor @ NCAA (3/29/21) W, 72-71 vs Kansas @ NCAA (3/18/23) W, 74-71 vs Texas A&M (1/27/16) L, 63-57 vs Kentucky (1/27/24) W, 80-75 vs Duke *11/29/23) L, 92-63 vs Tennessee (2/14/24) L, 78-69 vs Duke @NCAA (3/26/22) L, 75-57 at Tennessee (2/8/23) L, 78-74 at Tennessee (2/8/23) L, 78-78 vs N. Carolina @NCAA (3/21/15) L, 92-88 07 at Alabama (3/9/24) L, 87-78 vs N. Carolina @NCAA (3/21/15) L, 92-88 07 at Alabama (3/9/24) L, 67-64 at Baylor (1/28/23) L, 76-76 vs Exass A&M @SEC (3/10/23) L, 79-70 vs Oklahoma @ Tulsa (12/9/23) | OLLS e Coaches Poll Last Win Same Same Same Same Same Same 75-73 vs Kentucky (2/26/22) Same 88-61 vs Alabama (1/6/07) 91-82 vs Arizona @NCAA (4/2/94) (01), 86-81 at Missouri (2/13/21) 104-93 vs Missouri (12/5/95) Same 87-85 vs Kentucky (1/14/14) 91-82 vs Auburn (2/21/18) 98-88 vs Mississispipi State (1/7/12) Same (01), 78-74 vs San Diego St (11/23/22) 80-73 at 0le Miss (1-31-10) 90-89 at LSU (2/2/19) | | | |
| | Vs #1
Vs #2
Vs #3
Vs #4
Vs #6
Vs #6
Vs #7
Vs #8
Vs #10
Vs #11
Vs #14
Vs #15
Vs #15
Vs #16
Vs #17
Vs #17
Vs #18
Vs | 0verall 3:11 6:9 0:15 6:13 4:4 7:12 2:5 3:5 6:4 5:8 7:10 6:4 5:8 3:5 4:9 4:4 11:5 | H
1-2
5-2
0-1
2-3
4-1
4-4
2-0
0-0
2-1
2-2
2-2
2-2
2-2
3-0
3-0
2-2
1-2
1-2
1-3
1-1
5-2 | Rankir
A
0-2
0-6
0-3
1-7
0-1
1-3
1-4
2-1
1-4
2-5
0-2
0-6
1-1
2-3
3-1
1-2 | ARK, 19 in AP N 2-7 1-1 0-11 3-3 0-2 3-3 0-4 0-1 1-2 1-3 2-2 2-3 0-3 2-1 2-5-1 | ANSAS VERSUS THE P Poll unless * indicating only ranked in th Last Meeting W, 74-68 vs Gonzaga @NCAA (03/24/22) L, 86-83 at Alabama (2/25/23) L, 81-72 vs Baylor @ NCAA (3/29/21) W, 72-71 vs Kansas @ NCAA (3/18/23) W, 74-71 vs Texas A&M (1/27/16) L, 63-57 vs Kentucky (1/27/24) W, 80-75 vs Duke "11/29/23) L, 92-63 vs Tennessee (2/14/24) L, 78-69 vs Duke @NCAA (3/26/22) L, 88-65 vs UConn @NCAA (3/26/22) L, 175-57 at Tennessee (2/28/23) L, 78-74 at Tennessee (3/5/22) L, 87-72 vs North Carolina (11/24/24) L, 87-80 vs Duke @NCAA (3/21/15) L, 92-88 0T at Alabama (3/9/24) L, 67-64 at Baylor (1/28/23) L, 61-61 vs Texas A&M @SEC (3/10/23) L, 79-70 vs Oklahoma @ Tulsa (12/9/23) W, 74-68 vs Missouri (1/5/23) | OLLS e Coaches Poll Last Win Same Same Same Same Same 75-73 vs Kentucky (2/26/22) Same 88-61 vs Alabama (1/6/07) 91-82 vs Arizona @NCAA (4/2/94) (0T), 86-81 at Missouri (2/13/21) 104-93 vs Missouri (12/5/95) Same 87-85 vs Kentucky (1/14/14) 91-82 vs Auburn (2/27/18) 98-88 vs Mississippi State (1/7/12) Same (0T), 78-74 vs San Diego St (11/23/22) 80-73 at Ole Miss (1-31-10) 90-89 at LSU (2/2/19) Same | | | |
| | Vs #17 Vs #2 Vs #3 Vs #4 Vs #5 Ws #6 Vs #7 Vs #18 Vs #18 Ws #17 Vs #18 Ws #17 Vs #18 Ws #18 W | 0verall 3-11 6-9 0-15 6-13 4-4 7-12 2-5 3-5-6 5-8 7-10 6-4 5-8 4-9 4-4 5-8 8-4 1-5 5-3 | H
1-2
5-2
0-1
2-3
4-1
4-4
2-0
0-0
2-1
2-2
2-2
2-2
3-0
3-2
1-2
1-2
1-2
3-1
5-2
2-1 | Rankir
A
0-2
0-6
0-3
1-7
0-1
1-3
1-4
2-1
1-4
2-5
0-2
0-6
1-1
2-3
3-1
1-2
1-0 | ARK, 19 in AP N 2-7 1-1 0-11 3-3 0-2 1-2 1-2 3-3 2-1 2-1 2-3 2-2 2-3 1-2 1-2 2-2 2-3 1-2 2-1 2-2 2-2 2-3 1-2 2-1 2-2 2-3 1-2 2-2 1-2 2 | ANSAS VERSUS THE PP Poll unless * indicating only ranked in th Last Meeting W, 74-68 vs Gonzaga @NCAA (03/24/22) L, 86-83 at Alabama (2/25/23) L, 86-83 at Alabama (2/25/23) W, 74-71 vs Texas A&M (1/27/16) L, 63-57 vs Kentucky (1/27/24) W, 80-75 vs Duke "11/29/23) L, 92-63 vs Tennessee (2/14/24) L, 78-69 vs Duke @NCAA (3/26/22) L, 88-65 vs UConn @NCAA (3/26/22) L, 88-65 vs UConn @NCAA (3/26/22) L, 78-74 at Tennessee (2/28/23) L, 79-76 vs Auburn (2/4/20) L, 75-57 at Tennessee (2/28/23) L, 78-74 vs No.traolina @NCAA (3/21/15) L, 92-88 0T at Alabama (3/9/24) L, 67-64 at Baylor (1/28/23) L, 79-70 vs Oklahoma @ Tulsa (12/9/23) W, 68-66 vs Missouri (1/5/23) W, 68-66 vs Missouri (1/5/23) W, 68-66 vs TX Tech @NCAA (3/21/21) | OLLS e Coaches Poll Last Win Same Same Same Same Same 8-61 vs Alabama (1/6/07) 91-82 vs Arizona @NCAA (4/2/94) (0T), 86-81 at Missouri (2/13/21) 104-93 vs Missouri (12/5/95) Same 87-85 vs Kentucky (1/14/14) 91-82 vs Auburn (2/27/18) 98-88 vs Mississippi State (1/7/12) Same (0T), 78-74 vs San Diego St (11/23/22) 80-73 at Ole Miss (1-31-10) 99-99 at LSU (2/2/19) Same Same | | | |
| | Vs #1
Vs #2
Vs #3
Vs #4
Vs #4
Vs #6
Vs #10
Vs #11
Vs #11
Vs #15
Vs #16
Vs #17
Vs #18
Vs #17
Vs #18
Vs #17
Vs #18
Vs #20
Vs #20 | 0verall 3-11 6-9 6-13 4-4 7-12 2-5 5-6 5-8 3-5 4-9 4-4 5-8 8-4 11-5-3 4-3 | H 1-2 5-2 0-1 2-3 4-1 4-4 2-0 2-2 2-2 3-0 3-2 3-0 3-2 3-1 5-2 2-1 4-1 | Rankir
A
0-2
0-6
0-3
1-7
0-1
0-5
0-1
1-3
1-4
2-5
0-2
0-3
1-4
2-5
0-2
0-3
1-4
2-1
1-4
2-5
0-2
0-3
1-4
1-4
1-4
1-1
1-1
1-1
1-1
1-1 | ARKK. 19 in AP N 2-7 1-1 0-11 3-3 0-2 3-3 0-4 0-1 1-2 2-3 3-2 2-3 3-2 2-1 2-3 2-2 5-1 2-2 0-0 | ANSAS VERSUS THE PP Poll unless * indicating only ranked in th Last Meeting W, 74-68 vs Gonzaga @NCAA (03/24/22) L, 86-83 at Alabama (2/25/23) W, 72-71 vs Kansas @ NCAA (3/18/23) W, 74-71 vs Texas A&M (1/21/16) L, 63-57 vs Kentucky (1/27/24) W, 80-75 vs Duke **11/29/23) L, 92-63 vs Tennessee (2/14/24) L, 78-69 vs Duke @NCAA (3/26/22) L, 88-65 vs UConn @NCAA (03/23/23) L (01), 79-76 vs Auburn (2/4/20) L, 75-77 at Tennessee (2/28/23) L, 78-72 vs North Carolina (11/24/24) L, 87-78 vs N. Carolina @NCAA (3/21/15) L, 92-88 0T at Alabama (3/9/24) L, 67-64 at Baylor (1/28/23) L, 79-70 vs Oklahoma @ Tulsa (12/9/23) L, 79-70 vs Oklahoma @ Tulsa (12/9/23) W, 68-66 vs TX Tech @NCAA (3/21/21) L, 72-59 at Auburn (1/7/23) | OLLS e Coaches Poll Last Win Same Same Same Same 75-73 vs Kentucky (2/26/22) Same 88-61 vs Alabama (1/6/07) 91-82 vs Arizona @NCAA (4/2/94) (0T), 86-81 at Missouri (2/13/21) 104-93 vs Missouri (12/5/95) Same 87-85 vs Kentucky (1/14/14) 91-82 vs Auburn (2/27/18) 98-88 vs Mississippi State (1/7/12) Same (0T), 78-74 vs San Diego St (11/23/22) 80-73 at Ole Miss (1-31-10) 90-89 at LSU (2/2/19) Same Same Same COT), 77-76 vs Kentucky (2/23/11) | | | |
| | Vs #1
Vs #2
Vs #3
Vs #4
Vs #5
Vs #6
Vs #10
Vs #10
Vs #11
Vs #15
Vs #17
Vs #17
V | 0verall 3-11 6-9 6-13 4-4 7-12 2-5 5-6 5-8 3-5 4-9 4-4 5-8 8-4 11-5-3 3-8 | H
1-2
5-2
0-1
2-3
4-1
4-4
2-0
2-2
2-2
2-2
2-2
3-0
3-2
3-0
2-1
5-2
2-1
1-2
3-1
5-2
2-1
1-1
2-1
1-1
2-1
2-1
1-1
2-1
2-1
2 | Rankir A 0-2 0-6 0-3 1-7 0-5 0-1 1-3 1-4 2-5 0-2 0-3 3-1 1-2 1-3 1-1-2 1-0 0-2 0-3 | ARK, 19 in AP N 2-7 1-1 0-11 3-3 0-2 3-3 0-4 0-1 1-2 1-3 2-2 2-3 2-2 2-3 2-2 5-1 2-2 0-0 2-2 | ANSAS VERSUS THE PP Poll unless * indicating only ranked in th Last Meeting W, 74-68 vs Gonzaga @NCAA (03/24/22) L, 86-83 at Alabama (2/25/23) L, 81-72 vs Baylor @ NCAA (3/29/21) W, 72-71 vs Kansas @ NCAA (3/18/23) W, 74-71 vs Texas A&M (1/27/16) L, 63-57 vs Kentucky (1/27/24) W, 80-75 vs Duke *11/29/23) L, 92-63 vs Tennessee (2/14/24) L, 78-69 vs Duke @NCAA (3/26/22) L, 75-57 at Tennessee (2/88/23) L, 78-74 at Tennessee (2/88/23) L, 78-78 vs N. Carolina @NCAA (3/21/15) L, 87-72 vs North Carolina (11/24/24) L, 87-78 vs N. Carolina @NCAA (3/21/15) L, 92-88 07 at Alabama (3/9/24) L, 67-64 vs Texas A&M @SCE (3/10/23) L, 79-70 vs Oklahoma @ Tulsa (12/9/23) W, 74-68 vs Missouri (1/5/23) W, 74-68 vs Missouri (1/5/23) W, 68-66 vs TX Tech @NCAA (3/21/21) L, 72-59 at Auburn (1/723) L, 88-79 vs Kentucky (3/4/23) | OLLS e Coaches Poll Last Win Same Same Same Same Same 88-61 vs Alabama (1/6/07) 91-82 vs Arizona @NCAA (4/2/94) (01), 86-81 at Missouri (2/13/21) 104-93 vs Missouri (12/5/95) Same 87-85 vs Kentucky (1/14/14) 91-82 vs Auburn (2/21/18) 98-88 vs Mississippi State (1/7/12) Same (01), 78-74 vs San Diego St (11/23/22) 80-73 at 01e Miss (1-31-10) 90-89 at LSU (2/2/19) Same Same COIT, 77-76 vs Kentucky (2/23/11) Same | | | |
| | Vs #1
Vs #2
Vs #3
Vs #4
Vs #4
Vs #6
Vs #10
Vs #11
Vs #11
Vs #15
Vs #16
Vs #17
Vs #18
Vs #17
Vs #18
Vs #17
Vs #18
Vs #20
Vs #20 | 0verall 3-11 6-9 6-13 4-4 7-12 2-5 5-6 5-8 3-5 4-9 4-4 5-8 8-4 11-5-3 4-3 | H 1-2 5-2 0-1 2-3 4-1 4-4 2-0 2-2 2-2 3-0 3-2 3-0 3-2 3-1 5-2 2-1 4-1 | Rankir
A
0-2
0-6
0-3
1-7
0-1
0-5
0-1
1-3
1-4
2-5
0-2
0-3
1-4
2-5
0-2
0-3
1-4
2-1
1-4
2-5
0-2
0-3
1-4
1-4
1-4
1-1
1-1
1-1
1-1
1-1 | ARKK. 19 in AP N 2-7 1-1 0-11 3-3 0-2 3-3 0-4 0-1 1-2 2-3 3-2 2-3 3-2 2-1 2-3 2-2 5-1 2-2 0-0 | ANSAS VERSUS THE PP Poll unless * indicating only ranked in th Last Meeting W, 74-68 vs Gonzaga @NCAA (03/24/22) L, 86-83 at Alabama (2/25/23) W, 72-71 vs Kansas @ NCAA (3/18/23) W, 74-71 vs Texas A&M (1/21/16) L, 63-57 vs Kentucky (1/27/24) W, 80-75 vs Duke **11/29/23) L, 92-63 vs Tennessee (2/14/24) L, 78-69 vs Duke @NCAA (3/26/22) L, 88-65 vs UConn @NCAA (03/23/23) L (01), 79-76 vs Auburn (2/4/20) L, 75-77 at Tennessee (2/28/23) L, 78-72 vs North Carolina (11/24/24) L, 87-78 vs N. Carolina @NCAA (3/21/15) L, 92-88 0T at Alabama (3/9/24) L, 67-64 at Baylor (1/28/23) L, 79-70 vs Oklahoma @ Tulsa (12/9/23) L, 79-70 vs Oklahoma @ Tulsa (12/9/23) W, 68-66 vs TX Tech @NCAA (3/21/21) L, 72-59 at Auburn (1/7/23) | OLLS e Coaches Poll Last Win Same Same Same Same 75-73 vs Kentucky (2/26/22) Same 88-61 vs Alabama (1/6/07) 91-82 vs Arizona @NCAA (4/2/94) (0T), 86-81 at Missouri (2/13/21) 104-93 vs Missouri (12/5/95) Same 87-85 vs Kentucky (1/14/14) 91-82 vs Auburn (2/27/18) 98-88 vs Mississippi State (1/7/12) Same (0T), 78-74 vs San Diego St (11/23/22) 80-73 at Ole Miss (1-31-10) 90-89 at LSU (2/2/19) Same Same Same COT), 77-76 vs Kentucky (2/23/11) | | | |

ARKANSAS IN THE POLLS

RANKED ARKANSAS VERSUS RANKED OPPONENT

 Overall
 H
 A
 N

 48-51
 18-4
 4-16
 26-31
 LAST VINE: #20 ARK vs #14 UNC - L 72-87 (11/29/23)
 LAST W at Home: #13 ARK v #20 MIZ (01/04/23)

 LAST W on Road: #10 ARK vs #18 BAMA - W, 74-68 (01/04/23)
 LAST W on Road: #10 ARK vs #18 BAMA - W, 86-80 (2/15/95)

 LAST W vs Neutral: #9 ARK vs #17 AZTECS - W, 78-74 (01) (11/23/22)

| | | | EAST II VS NEGGGIG. #7 ANN VS H | | | | |
|------|--------------|----------|---------------------------------|----------|--------------|------------|--|
| L | AST TI | ME HO | DGS W | ON / | S TO | 25 | |
| | • HON | | • RO/ | | • NEUTE | | |
| #1: | Miss State | 3/5/94 | LSU | 3/2/94 | Georgetown | 11/27/94 | |
| #2: | NW (La) St | 12/4/93 | Baylor | 1/26/91 | Duke | 4/4/94 | |
| #3: | Tennessee | 1/7/95 | Ole Miss | 1/4/95 | lowa | 12/30/94 | |
| #4: | Jackson St. | 11/30/94 | Missouri | 12/03/94 | SMU | 3/2/78 | |
| #5: | Miss State | 1/11/95 | | 1/29/94 | Alabama | 3/11/95 | |
| #6: | Montevallo | 2/5/94 | UAB | 1/27/90 | N. Carolina | 4/1/95 | |
| #7: | Auburn | 3/4/95 | Florida | 2/28/95 | Texas | 3/24/90 | |
| #8 | Montevallo | 2/25/95 | LSU | 2/22/95 | Missouri | 3/12/21 | |
| #9: | Oklahoma | 12/10/22 | S. Carolina | 1/21/95 | San Diego S | . 11/23/22 | |
| #10: | UNCA | 12/21/22 | Alabama | 2/15/95 | Oral Robert | s 3/27/21 | |
| #11: | San Jose St | | S. Alabama | 11/29/89 | Alabama St | 12/2/91 | |
| #12: | Charlotte | 12/7/21 | S. Carolina | 3/2/21 | St. Louis | 12/26/97 | |
| | Missouri | 01/04/23 | S. Carolina | | San Diego S | | |
| #14: | Old Dominion | 11/13/23 | Alabama | 2/13/93 | St. John's | | |
| #15: | Tenn State | 11/27/00 | Miss State | | LSU | 03/11/22 | |
| #16: | UNI | 11/17/21 | S. Alabama | | Tennessee | 3/6/98 | |
| #17: | SE Mo. State | 11/27/82 | Florida | 2/6/93 | Gonzaga | 3/24/22 | |
| #18: | Kentucky | 2/26/22 | Florida | 2/22/22 | VCU | 11/18/07 | |
| | Wofford | 11/9/07 | Wake Forest | 12/23/98 | N. Mexico St | . 11/21/98 | |
| #20: | | 2/27/21 | LSU | 1/2/99 | Stanford | 11/22/23 | |
| #21: | North Texas | | - | (0-1) | Wofford | 3/19/15 | |
| #22: | Providence | 1/23/99 | Memphis | 1/10/98 | Miss State | | |
| | Tennessee | 2/19/22 | Missouri | 2/15/22 | - | (0-1) | |
| | Florida | 2/16/21 | Ole Miss | 2/14/15 | - | | |
| | lona | 11/30/14 | - | (0-1) | - | (0-1) | |
| | | | | | | | |

| #11 | ALI | | | (11/23/22) | | | |
|-----|------|------------|----------|-------------|---------|--------------|----------|
| | L | AST T | IME H | OGS W | 77 NO | B TOP | 25 |
| | Н | | ME • | • RO | | • NEUTR | |
| | #1: | Auburn | 2/9/22 | | (0-2) | Gonzaga | 3/124/22 |
| | #2: | Florida | 2/5/13 | | (0-6) | UCLA | 3/16/78 |
| | #3: | | (0-1) | | (0-3) | | (0-11) |
| | #4: | Oklahoma | 12/30/08 | Kentucky | | Kansas | 3/18/23 |
| | #5: | Texas A&M | 1/27/16 | - ' | (0-1) | | (0-2) |
| | #6: | Kentucky | 2/26/22 | - | (0-5) | Duke | 4/4/94 |
| | #7: | Duke | 11/29-23 | - | (0-1) | | (0-4) |
| | #8 | Alabama | 1/6/07 | Kentucky | 1/25/92 | | (0-1) |
| | #9: | - | | Arizona | 12/6/92 | Arizona | 4/2/94 |
| | #10: | Florida | 2/18/06 | Missouri | 2/13/21 | LSU | 3/11/00 |
| | #11: | Missouri | 12/5/95 | Texas | 2/1/79 | Missouri | 11/28/80 |
| 1 | | Texas | 2/6/82 | LSU | (2-4) | Fresno St. | 11/29/97 |
| | #13: | Kentucky | | - | (0-1) | Virginia | 3/26/95 |
| | | Auburn | 2/27/18 | - | (0-3) | Georgetown | |
| | | Miss State | | - | (0-2) | | (0-3) |
| | | Tennessee | | - | (0-4) | Florida | 3/10/06 |
| | | Ole Miss | 2/5/10 | Kentucky | 2/27/14 | San Diego S | |
| 1 | | Vanderbilt | | Ole Miss | 1/31/10 | Vanderbilt | |
| | | Auburn | 3/5/00 | LSU | 2/2/19 | Alabama | |
| | | Missouri | 1/05/23 | Alabama | 2/28/01 | Marquette | |
| | | Texas A&M | | S. Carolina | 2/15/17 | Texas Tech | 3/21/21 |
| | | Kentucky | | - | (0-1) | - | <u> </u> |
| 1 | | LSU | 3/3/92 | Texas | 3/3/91 | Florida | 3/9/18 |
| | | UAB | 1/2/00 | - | (0-1*) | Indiana * | 3/21/08 |
| 1 | #25: | Vanderbilt | 1/31/12 | - | (0-0) | Syracuse | 3/19/95 |

VERSUS 2023-24 OPPONENTS

NON-CONFERENCE

| School | Gms | Series Record | Strk | Н | Α | N | Last Meeting |
|-------------------|-----|-----------------------|------|-----|-----|-----|---------------------------------------|
| Abilene Christian | 2 | Arkansas Leads, 2-0 | W2 | 2-0 | | | H - W, 83-73 (12/21/20) |
| Alcorn State | 6 | Arkansas Leads, 6-0 | W6 | 6-0 | | | H - W, 93-59 (11/06/23) |
| Duke | 5 | Arkansas Leads, 3-2 | W1 | 1-0 | | 2-2 | H - W, 80-75 (11/29/23) |
| Furman | 1 | Arkansas Leads, 1-0 | W1 | 1-0 | | | H - W, 97-83 (12/04/23) |
| Gardner-Webb | 3 | Arkansas Leads, 3-0 | W3 | 3-0 | | | H - W, 86-68 (11/10/23) |
| Lipscomb | 3 | Arkansas Leads, 3-0 | W3 | 2-0 | | 1-0 | N - W, 69-66 (12/17/23) @ NLR |
| Memphis | 22 | Series Tied, 11-11 | L2 | 5-1 | 4-5 | 2-5 | N - L, 84-79 (11/23/23) @Atlantis |
| Oklahoma | 31 | Arkansas Leads, 19-14 | L1 | 8-5 | 3-7 | 6-2 | N - L, 79-70 (12/09/23) @Tulsa |
| North Carolina | 11 | Arkansas Trails, 3-8 | L5 | 0-0 | 0-0 | 3-8 | N, L, 87-72 (11/24/23) @ Atlantis |
| UNC Greensboro | 3 | Arkansas Leads, 2-1 | L1 | 2-1 | | | H - L, 78-72 (11/17/23) |
| UNC Wilmington | 1 | Arkansas Leads, 1-0 | W1 | 1-0 | | | H, W, 106-90 (12/30/23) |
| Old Dominion | 1 | Arkansas Leads, 1-0 | W1 | 1-0 | 0-0 | 0-0 | H - W, 86-77 (11/13/23) |
| Stanford | 3 | Arkansas Trails 1-2 | W1 | | | 1-2 | N - W, 77-74 20T (11/23/23) @Atlantis |

SOUTHEASTERN CONFERENCE

| School | Gms | Series Record | Strk | Н | Α | N | Last Meeting |
|------------------------------|------|------------------------|------|-------|-------|------|----------------------------|
| Alabama | 69 | Arkansas Leads, 36-31 | L4 | 20-7 | 8-24 | 8-2 | A - L, 90-88 0T (03/09/24) |
| SEC Only | 59 | Arkansas Trails, 29-30 | | 20-7 | 8-22 | 1-1 | |
| Auburn | 60 | Arkansas Leads, 38-22 | L1 | 23-6 | 13-15 | 2-1 | H - L, 83-51 (01/06/24) |
| SEC Only | 59 | Arkansas Leads, 38-21 | | 23-6 | 13-15 | 2-0 | |
| Florida | 42 | Arkansas Trails, 15-27 | L1 | 10-7 | 3-15 | 2-5 | A - L, 90-68 (01/13/24) |
| SEC Only | SAME | | | | | | |
| Georgia | 44 | Arkansas Leads, 27-17 | W1 | 14-3 | 6-11 | 6-3 | H - W, 78-75 (02/10/24) |
| SEC Only | SAME | | | | | | |
| Kentucky | 50 | Arkansas Trails, 14-36 | L3 | 8-10 | 5-16 | 1-10 | A - L, 111-102 (03/02/24) |
| • SEC Only | 45 | Arkansas Trails, 14-31 | | 8-10 | 5-14 | 1-8 | |
| LSU | 79 | Arkansas Leads, 43-36 | W1 | 24-8 | 13-21 | 6-7 | H - L, 94-834 (03/06/24) |
| SEC Only | 70 | Arkansas Leads, 39-31 | | 23-8 | 12-20 | 3-3 | |
| Ole Miss | 86 | Arkansas Leads, 52-34 | L1 | 18-11 | 10-21 | 24-2 | A - L, 51-77 (01/24/24) |
| SEC Only | 57 | Arkansas Leads. 30-28 | | 18-10 | 10-19 | 1-0 | |
| Mississippi State | 69 | Arkansas Leads, 35-34 | L2 | 23-9 | 7-24 | 5-1 | A - L, 77-67 (02/18/24) |
| • SEC Only | 60 | Series Tied, 30-30 | | 22-8 | 6-22 | 2-0 | |
| Missouri | 62 | Arkansas Leads, 35-27 | W2 | 19-10 | 13-17 | 2-0 | A - W, 91-84 (01/31/24) |
| SEC Only | 25 | Arkansas Leads, 16-9 | | 9-2 | 5-7 | 1-0 | |
| South Carolina | 40 | Arkansas Leads, 23-17 | L2 | 12-6 | 8-8 | 3-3 | N - L, 80-66 (03/14/24) |
| SEC Only | SAME | | | | | | |
| Tennessee | 48 | Arkansas Trails, 22-26 | L1 | 12-5 | 4-16 | 6-5 | H - L, 92-63 (02/14/24) |
| SEC Only | 44 | Arkansas Trails, 19-25 | | 12-5 | 4-16 | 3-4 | |
| Texas A&M | 169 | Arkansas Leads, 108-61 | W2 | 62-15 | 39-40 | 7-6 | A - W, 78-71 (02/20/24) |
| SEC Only | 23 | Arkansas Leads 13-10 | | 10-1 | 3-7 | 0-2 | |
| Vanderbilt | 45 | Arkansas Leads, 30-15 | W1 | 16-5 | 8-9 | 6-1 | N - W, 90-85 OT (03/13/24) |
| SEC Only | 43 | Arkansas Leads 29-14 | | 15-5 | 8-8 | 6-1 | |

AT THE SEC TOURNEY

| UVEI all | JI-J |
|---------------|------|
| 1st Rd: | 5-10 |
| 2nd Rd: | 2-3 |
| Quarterfinal: | 16-3 |
| Semifinal: | 7-9 |
| Final: | 1-6 |

RECORD BY OPPONENT

| Opponent | Record | Last Meeting |
|-------------------|--------|-------------------------|
| Alabama | 1-1 | 1995, W, 69-58 (Semis) |
| Auburn | 2-0 | 2023, W, 76-73 (2nd) |
| Florida | 2-5 | 2019, L, 66-50 (2nd) |
| Georgia | 6-3 | 2015, W, 60-49 (Semis) |
| Kentucky | 1-9 | 2017, L, 82-65 (Final) |
| LSU | 3-3 | 2022, W, 79-67 (Semis) |
| Ole Miss | 1-0 | 2017, W, 73-72 (Quart) |
| Mississippi State | 2-0 | 2007, W, 81-72 (Semis) |
| Missouri | 1-0 | 2021, W, 70-64 (Quart) |
| South Carolina | 3-3 | 2024, L, 80-66 (2nd) |
| Tennessee | 3-4 | 2018, L, 84-66 (Semis) |
| Texas A&M | 0-2 | 2023, L, 67-61 (Quart) |
| Vanderbilt | 6-1 | 2024, W, 90-85 OT (1st) |
| | | |





AT THE NCAA TOURNEY

| Overall: | 50-35 |
|--------------------------------|-------|
| 1st Rd: | 19-8 |
| 2nd Rd: | 12-10 |
| Sweet 16: | 8-6 |
| Elite 8: | 6-5 |
| Final Four: | 2-4 |
| Championship: | 1-1 |
| - Regional/Final Consolations: | 2-1 |

OPPONENT

Record Last Meeting 1992, W, 80-60 (1st) 1998, W, 74-65 (1st)

2022, W, 53-48 (2nd) 1979, W, 71-69 (Final 4)

2021, W, 72-70 (Sweet 16)

1945, W, 79-76 (Elite 8) 1949, L, 56-38 (Elite 8)

1996, W. 86-80 (1st)

1983. W. 78-68 (2nd) 1993, W, 80-74 (2nd) 2017, W, 77-71 (1st)

1999, W, 94-80 (1st)

2007. L. 77-60 (1st) 1995, W, 96-94 OT (2nd) 1990, W, 88-85 (Elite 8)

1995, W, 79-78 (1st) 2021, W, 68-66 (2nd)

1995, L, 89-78 (Final)

1998. L. 69-65 (2nd) 2022, W, 75-71 (1st)

1988. L. 82-74 (1st)

1995, W, 68-61 (Elite 8) 1977, L, 86-80 (1st)

1941. L, 64-53 (Final 4) 1980. W. 74-63 (2nd)

2015, W, 56-53 (2nd*)

2-0 1949, W, 61-48 (Reg con)

1994, W. 103-84 (Sweet 16)

2-4 2017, L, 72-65 (2nd) 1-0 1994, W, 94-79 (1st) 0-2 1958. L, 65-4 (Sweet 16)

| | | RECORD BY | OPPONE | TV |
|------------------|--------|------------------------------|------------------|--------|
| Opponent | Record | Last Meeting | Opponent | Record |
| Alabama | 1-0 | 1991, W, 93-70 (Sweet 16) | Murray State | 1-0 |
| Arizona | 1-0 | 1994, W, 91-82 (Final 4) | Nebraska | 1-0 |
| Arizona State | 1-0 | 1991, W, 97-90 (2nd) | New Mexico State | 1-0 |
| Baylor | 0-1 | 2021, L, 81-72 (Elite 8) | Notre Dame | 1-0 |
| Bucknell | 0-1 | 2006, L, 59-55 (1st) | North Carolina | 2-4 |
| Butler | 0-1 | 2018, L, 79-62 (1st) | N.C. A&T | 1-0 |
| Cal St-Fullerton | 1-0 | 1979, W, 61-58 (Elite 8) | Oklahoma State | 0-2 |
| Cincinnati | 0-1 | 1958, L, 97-62 (Final 4 con) | Oral Roberts | 1-0 |
| Colgate | 1-0 | 2021, W, 85-68 (1st) | Oregon | 1-0 |
| Connecticut | 0-1 | 2023, L, 88-65 (Sweet 16) | Oregon State | 0-1 |
| Dayton | 1-0 | 1990, W, 86-84 (2nd) | Penn State | 1-0 |
| Duke | 1-2 | 2022, L, 78-69 (Elite 8) | Princeton | 1-0 |
| Georgetown | 1-1 | 2001, L, 63-61 (1st) | Purdue | 1-0 |
| Georgia State | 1-0 | 1991, W, 117-76 (1st) | St. John's | 1-1 |
| Gonzaga | 1-0 | 2022, W, 74-68 (Sweet 16) | Seton Hall | 1-0 |
| Holy Cross | 1-0 | 1993, W, 94-64 (1st) | Siena | 1-0 |
| Illinois | 1-0 | 2023, W, 73-74 (1st) | Southern Cal | 0-1 |
| Indiana | 1-0 | 2008, W, 86-72 (1st) | Syracuse | 1-0 |
| Indiana State | 0-1 | 1979, L, 73-71 (Elite 8) | Texas | 1-0 |
| lowa | 1-1 | 1999, L, 82-72 (2nd) | Texas Southern | 1-0 |
| Kansas | 1-1 | 2023, W, 72-71 (2nd) | Texas Tech | 1-0 |
| Kansas State | 0-2 | 1982, L, 65-64 (2nd) | Tulsa | 1-0 |
| Kentucky | 0-1 | 1979, L, 64-59 (Final 4) | UCLA | 1-1 |
| LSU | 0-1 | 1981, L, 75-56 (Sweet 16) | Utah | 0-1 |
| Louisville | 2-2 | 1989, L, 93-74 (2nd) | Vermont | 1-0 |
| Loyola-Marymou | | 1989, W, 120-101 (1st) | Villanova | 0-1 |
| Marquette | 1-0 | 1996, W, 65-56 (2nd) | Virginia | 1-1 |
| UMass | 0-1 | 1996, L, 79-63 (Sweet 16) | Wake Forest | 0-1 |
| Memphis | 1-1 | 1995, W, 96-91 OT (Sweet 16) | Washington State | |
| Mercer | 1-0 | 1981, W, 73-67 (1st) | Weber State | 2-0 |
| Miami (Fla.) | 0-1 | 2000, L, 75-71 (1st) | Wofford | 1-0 |
| Michigan | 1-0 | 1994, W, 76-68 (Elite 8) | Wyoming | 2-0 |

2023-24

NBA Draft Selections All-Star Game Appearances

All-Defensive Team Honors

* - MUSSELMAN COACHED PLAYERS



PATRICK BEVERLEY

- 11th Year in NBA
- · 3x NBA All-Defensive Team
- · 2009 2nd RD/42nd overall



RICKY COUNCIL IV

- 2023-24 2-Way Free Agent



ISAIAH JOE *

4th Year in NBA 2020 - 2nd RD/49th overall



MOSES MOODY *

- 3rd Year in NBA 1st Hog to be "1 & Done" 2021 - 1st RD/14th Pick
- 2022 NBA Champion



NICK SMITH JR. *

- 1st Year in NBA
- · 2023 1st RD/27th overall



STANLEY UMUDE

- 2nd Year in NBA
- 2022-23 Free Agent

First Round

Draft Picks



ANTHONY BLACK *

- · 1st Year in NBA
- T2nd Highest Hog NBA Pick
- · 2023 1st RD/6th overall



DANIEL GAFFORD

- 5th Year in NBA
- 2019 2nd RD/38th overall



MASON JONES *

- · 3rd Year in NBA
- 2023-24 2-Way Free Agent



BOBBY PORTIS

- 9th Year in NBA
- 2021 NBA Champion
- 2015 1st RD/22nd overall
- · 2023 Team USA Member



JORDAN WALSH*

- 1st Year in NBA
- 2023 2nd RD/38th overall



JAYLIN WILLIAMS *

- 2nd Year in NBA
- 2022 2nd RD/34th overall



AII-NBA

Selections

NBA Champions

PROHOGS AROUND THE WORLD

| Adrio Bailey # | BK Redstone Olomoucko (Czech) |
|------------------|--------------------------------|
| Jaylen Barford | Lokomotiv (Russia) |
| Coty Clarke | San-en NP (Japan) |
| Jabril Durham | Start Lublin (Poland) |
| Courtney Fortson | Karhubasket (Finland) |
| Dusty Hannahs | Ironi Nes Ziona B.C. (Israel) |
| Delvon Johnson | Usti n/Labem (Czech Republic) |
| Joe Johnson | Triplets (USA BIG3) |
| Kamani Johnson # | Pacific Caesar (Indonesia) |
| Chris Lykes # | Denain Voltaire (France) |
| Daryl Macon | Shenzhen Leopards (China) |
| Rashad Madden | NH Ostrava (Czech Republic) |
| JD Notae # | Pallacanestro Trapani (Italy) |
| Justin Smith # | Hapoel Holon B.C. (Israel) |
| Dustin Thomas | Szolnok (Hungary) |
| Trey Wade # | Start Lublin (Poland) |
| Jimmy Whitt # | Santa Cruz Warriors (G League) |
| Jalen Tate # | Leuven Bears (Belgium) |
| Charles Thomas | Regatas (Argentina) |
| Au'Diese Toney # | Grand Rapids Gold (G League) |
| Sonny Weems | Shanxi Loongs (China) |
| | |

- Musselman Coached Players





RIC MUSSELMAI ARKANSAS HEAD COACH San Diego, 1987

111-59 • 5th year as Arkansas head coach 221-93 • 9th year as collegiate head coach 503-291 • 14 seasons as professional head coach

- 1996 USBL Coach of the Year
- 2003 NBA Coach of the Year Runner-Up
- 2012 NBA D-League Coach of the Year
- 2016 Bleacher Report's Mountain West Coach of the Year
- 2017 USBWA District VIII Coach of the Year
- 2018 USBWA District VIII Coach of the Year
- 2018 NABC District 17 Coach of the Year
- 2018 Mountain West Coach of the Year
- 2021 Jim Phelan Coach of the Year Finalist
- 2021 Werner Ladder Naismith Coach of the Year Semifinalist
- 2021 Basketball Times Midlands District Coach of the Year

COLLEGIATE HEAD COACHING RECORD

| Year | Overall | Conf | Finish Co | nf Tourn | NCAA/CBI Postseason | Final/Rank |
|-----------|-----------|---------|----------------|------------|-----------------------------|------------|
| ICOI | OAGIGII | CUIII | LIIII2II CO | III IVUIII | | |
| 2015-16 | 24-14 | 10-8 | MW (T-4th) | 1-1 | 5-1 • CBI Champion | / |
| 2016-17 | 28-7 | 14-4 | MW (1st) | 3-0 * | 0-1 • #12 seed NCAA 1st Rd | / |
| 2017-18 | 29-8 | 15-3 | MW (1st) | 1-1 | 2-1 • #7 seed NCAA Sweet 16 | 24/20 |
| 2018-19 | 29-5 | 15-3 | MW (1st) | 1-1 | 0-1 • #7 seed NCAA 1st Rd | 20/23 |
| 2019-20 | 20-12 | 7-11 | SEC (T-10th) | 1-0 + | Canceled | / |
| 2020-21 | 25-7 | 13-4 | SEC (2nd) | 1-1 | 3-1 • #3 seed NCAA Elite 8 | 10/6 |
| 2021-22 | 28-9 | 13-5 | SEC (4th) | 1-1 | 3-1 • #4 seed NCAA Elite 8 | 17/8 |
| 2022-23 | 22-14 | 8-10 | SEC (T-9th) | 1-1 | 2-1 • #8 seed NCAA Sweet 16 | ·-/21 |
| 2023-24 | 16-17 | 6-12 | SEC (T-11th) | 1-1 | | / |
| Total | 221-93 | 101-60 | | 11-7 | 15-7 (10-6 NCAA / 5-1 CBI) | |
| * - Tourn | ament cha | mpion / | + - SEC Tourne | ey cancele | ed after Rd 1 due to COVID | |

MUSSELMAN'S CAREER AS HEAD COACH

NOTE: Professional basketball DOES NOT count postseason toward season W-L record nor to head coach W-L record

Reg. Season

| Year | Team | League | Record | Note for the Season | Div,/Conf. Finish | Postseason |
|---------|-------------------|----------|--------|-------------------------------|---------------------------|-------------------------------|
| 1989-90 | Rapid City | CBA | 42-14 | MOST WINS IN CBA | 1st National Conf. | Finals (8-8) * |
| 1991-92 | Rapid City | CBA | 37-19 | 2nd-most wins in CBA | 1st National Conf. | Finals (9-7) * |
| 1992-93 | Rapid City | CBA | 44-12 | MOST WINS IN CBA | 1st National Conf. | Conf. Finals (5-3) * |
| 1993-94 | Rapid City | CBA | 37-19 | MOST WINS IN CBA | 1st National Conf. | Conf. Finals (5-5) * |
| 1994-95 | Rapid City | CBA | 31-25 | 6th-most wins in CBA | 5th National Conf. | Conf. 1st Rd (0-2) * |
| 1995-96 | Florida | CBA | 41-15 | MOST WINS IN CBA | 1st National Conf. | Conf. Finals (5-3) * |
| 1996-97 | Florida | CBA | 38-18 | 2nd-most wins in CBA | 1st American Conf. | Finals (7-6) * |
| 1995 | Florida | USBL | 25-2 | MOST WINS IN USBL | 1st Overall | Champion (1-0) * |
| 1996 | Florida | USBL | 28-1 | MOST WINS IN USBL | 1st Southern Div. | Champion (3-0) * |
| 2002-03 | Golden State | NBA | 38-44 | 6th Pacific Division | 11th Western Conf. | - |
| 2003-04 | Golden State | NBA | 37-45 | T4th Pacific Division | 11th Western Conf. | |
| 2006-07 | Sacramento | NBA | 33-49 | 5th Pacific Division | 11th Western Conf. | |
| 2010-11 | Reno | D-League | 34-16 | 2nd-most wins in NBADL | 1st Western Conf. | Semifinals (2-3) * |
| 2011-12 | Los Angeles | D-League | 38-12 | MOST WINS IN NBADL | 1st Western Conf. | Finals (5-2) * |
| 2015-16 | Nevada | NCAA | 24-14 | Led NCAA in FT Made | T-4th Mountain West | CBI Champion (5-1) |
| 2016-17 | Nevada | NCAA | 28-7 | NCAA: 13th FTA & A-TO ratio | 1st Mountain West | #12 seed - NCAA 1st Rd (0-1) |
| 2017-18 | Nevada | NCAA | 29-8 | NCAA: 2nd A-TO/9th FTM | 1st Mountain West | #7 seed - NCAA Sweet 16 (2-1) |
| 2018-19 | Nevada | NCAA | 29-5 | 9th in NCAA in Scoring Margin | 1st Mountain West | #7 seed - NCAA 1st Rd (0-1) |
| 2019-20 | Arkansas | NCAA | 20-12 | Led NCAA in 3Pt% Def | T-10th SEC | Canceled |
| 2020-21 | Arkansas | NCAA | 25-7 | NCAA: 2nd FTM/11th Scoring | 2nd SEC | #3 seed - NCAA Elite 8 (3-1) |
| 2021-22 | Arkansas | NCAA | 28-9 | Led NCAA in FTM/FTA | 4th SEC | #4 seed - NCAA Elite 8 (3-1) |
| 2022-23 | Arkansas | NCAA | 22-14 | NCAA: 14th BLKS/17th FTA | T-9th SEC | #8 seed - NCAA Sweet 16 (2-1) |
| 2023-24 | Arkansas | NCAA | 16-17 | NCAA: 2nd FTA/6th BLKS | T-11th SEC | - |
| 2010 | Dominican Te | eam | 5-1 | Silver Medal Centrobasket Ch | ampionship | |
| 2011 | Venezuelan T | eam | 12-9 | 5th FIBA Americas Champion | ship | |
| 2012 | Venezuelan T | eam | 7-4 | Silver Medal FIBA South Amer | rican Championship | |

MUSSELMAN COMPOSITE COACHING RECORD Overall Conf Conf Tourn NCAA/CBI ALL POST COLLEGIATE 9th Yr 221-93 101-60 11-7 10-6 / 5-1 26-14 4 yrs 110-34 54-18 6-3 2-3 / 5-1 Nevada Arkansas 5th yr 111-59 47-42 5-4 8-3 / --PROFESSIONAL 14 Seasons 503-291 (50-39 Postseason *) 7 years 270-122 (39-34 Postseason*) Rapid City 5 years (27-25 Postseason *) 191-89 Florida 79-33 (12-9 Postseason *) 2 years **USBL** 53-3 (4-0 Postseason *) 2 years (4-0 Postseason *) Florida 2 years 53-3 NBA 3 years 108-138 --Golden State 75-89 2 years 1 year 33-49 Sacramento D-League 72-28 (7-5 Postseason *) 2 years Reno 1 year 34-16 (2-3 Postseason *) Los Angeles 1 year 28-12 (5-2 Postseason *) INTERNATIONAL 3 Years 24-14 Dominican 1 years 5-1 Venezuelan 2 years

19-13

^{^ -} Musselman's pro record including playoffs is 553-330

| ML | JSSELM <i>i</i> | AN STOPS BY YI | AR |
|------------|-------------------|--------------------------|-------|
| 1988-89 | General Mgr | Rapid City Thrillers | CBA |
| 1989-90 | Head Coach | Rapid City Thrillers | CBA |
| 1990-91 | Asst. Coach | Minnesota Timberwolves | NBA |
| 1991-92 | Head Coach | Rapid City Thrillers | CBA |
| 1992-93 | Head Coach | Rapid City Thrillers | CBA |
| 1993-94 | Head Coach | Rapid City Thrillers | CBA |
| 1994-95 | Head Coach | Rapid City Thrillers | CBA |
| Spring '95 | Head Coach | Florida Sharks | USBL |
| 1995-96 | Head Coach | Florida Beachdogs | CBA |
| Spring '96 | Head Coach | Florida Sharks | USBL |
| 1996-97 | Head Coach | Florida Beachdogs | CBA |
| 1998-99 | Asst. Coach | Orlando Magic | NBA |
| 1999-00 | Asst. Coach | Orlando Magic | NBA |
| 2000-01 | Asst. Coach | Atlanta Hawks | NBA |
| 2001-02 | Asst. Coach | Atlanta Hawks | NBA |
| 2002-03 | Head Coach | Golden State Warriors | NBA |
| 2003-04 | Head Coach | Golden State Warriors | NBA |
| 2004-05 | Asst. Coach | Memphis Grizzlies | NBA |
| 2005-06 | Asst. Coach | Memphis Grizzlies | NBA |
| 2006-07 | Head Coach | Sacramento Kings | NBA |
| 2007-10 | • DID N | OT COACH FOR 3 SEASONS • | |
| 2010-11 | Head Coach | Reno Bighorns | NBADL |
| 2011-12 | Head Coach | Los Angeles Defenders | NBADL |
| 2012-13 | Asst. Coach | Arizona State Sun Devils | NCAA |
| 2013-14 | Assoc. HC | Arizona State Sun Devils | NCAA |
| 2014-15 | Assoc. HC | LSU Tigers | NCAA |
| 2015-16 | Head Coach | Nevada Wolf Pack | NCAA |
| 2016-17 | Head Coach | Nevada Wolf Pack | NCAA |
| 2017-18 | Head Coach | Nevada Wolf Pack | NCAA |
| 2018-19 | Head Coach | Nevada Wolf Pack | NCAA |
| 2019-20 | Head Coach | Arkansas Razorbacks | NCAA |
| 2020-21 | Head Coach | Arkansas Razorbacks | NCAA |
| 2021-22 | Head Coach | Arkansas Razorbacks | NCAA |
| 2022-23 | Head Coach | Arkansas Razorbacks | NCAA |
| 2023-24 | Head Coach | Arkansas Razorbacks | NCAA |



















^{* -} Note, professional basketball does not include playoff results in W-L record

MUSSELMAN AT A GLANCE

- Was named Arkansas' 13th head men's basketball coach on April 7, 2019. He has 31 years of coaching experience including eight years as a collegiate head coach and 14 as a professional head coach.
- In his first eight years as a collegiate head coach, has won at least 20 games each season (24, 28, 29, 29, 20, 25, 28 and 22), advanced to all seven postseasons played (including six straight NCAA tournaments) and reached four NCAA Sweet 16's, including a Elite 8 appearances with the Hogs in both 2021 and '22.
- At Arkansas, produced four "one-and-dones," three first-round draft picks including two lottery picks, and six NBA draft picks. Overall, had at least one player drafted in five years straight: Cody Martin (2nd Rd, pick 36); Isaiah Joe (2nd Rd, pick 49); Moses Moody (1st Rd, pick 14); Jaylin Williams (2nd Rd, pick 34); Anthony Black (1st Rd, pick 6); Nick Smith Jr. (1st Rd, pick 27) and Jordan Walsh (2nd Rd, pick 38). Also, free agents Caleb Martin, Mason Jones and Stanley Umude have made NBA rosters.
- Defeated AP #1 Auburn an Gonzaga in 2022 and #1 NCAA seed Kansas n 2023.
- Prior to entering the collegiate head coaching ranks, was a head coach for seven professional teams, including two seasons with the Golden State Warriors (2002-04) and one with the Sacramento Kings (2006-07). He won over 550 games as a professional head coach with a combined pro winning percentage of .626 (553-330).
- Played collegiately at the University of San Diego and helped the Toreros to NCAA Tournament berths in 1984 and 1987. He was recipient of the program's Bugelli Leadership Award as a senior.
- Is married to Danyelle Sargent Musselman, who has worked at ESPN, Fox Sports and the NFL Network as a broadcaster. Has two sons, Michael and Matthew, and he and Danyelle have a daughter, Mariah.
- Musselman's father Bill was also an NBA head coach and they were the first father-son combination to become head coaches in the NBA.

MUSSELMAN DID YOU KNOWS

- Named General Manager of CBA's Rapid City Thrillers at age of 22. The next year, became head coach of the Thrillers at he age of 23, the youngest coach in CBA history.
- From 1990-1997, had 26 players called up to the NBA, the highest number in the league during that span.
- Is the only person in CBA history to coach in five league All-Star Games (1990, 1992, 1993, 1994, 1997)
- The first coach in professional basketball history to win 100 games by the age of 28.
- At the age of 37, named head coach of the Golden State Warriors and was the youngest head coach ever hired by an NBA team at the time.
- He and his father, Bill, were first father-son combination to both become head coaches in NBA history.
- In 2003, was runner-up to Gregg Popovich for NBA Coach of the Year Award voting (231 points, including 26 first-place votes).
- Is the CBA's third all-time winningest coach (270-122 in seven seasons) and the most successful coach (54-3 in two seasons) in the history of the United States Basketball League.
- Led CBA in scoring (116.7 ppg) in 192-93 and was 2nd in NBA in scoring (102.4 ppg) in 2002-03.
- Only needed 130 games to win his 100th game as a collegiate head coach. He was the 27th-fastest coach in NCAA history to reach 100 wins but was the ninth-fastest since 1970.
- In his first season at Arkansas (2020), the Razorbacks led the NCAA in 3-point field goal percentage defense while Arkansas led the NCAA in both free throws made and attempted in 2022.

| MUSSELMA | N VS | ALL OP | PONENTS |
|-----------------------------------|-------------------|-------------------|-------------------------------------|
| Opponent | Overall | at
Nevada | at Last
Arkansas Meeting |
| Abilene Christian | 2-0 | 0-0 | 2-0 12/20/20 |
| Air Force | 7-0 | 7-0 | 0-0 03/05/19 |
| Akron
Alabama | 1-0
2-5 | 1-0
0-0 | 0-0 12/22/18
2-5 03/09/24 |
| Alcorn State | 1-0 | 0-0 | 1-0 11/06/23 |
| Arizona State | 1-0 | 1-0 | 0-0 12/07/18 |
| Auburn | 4-3 | 0-0 | 4-3 01/06/24 |
| Austin Peay
Baylor | 1-0
0-2 | 0-0 | 1-0 11/12/19
0-2 01/28/23 |
| Boise State | 7-2 | 7-2 | 0-0 02/02/19 |
| Bradley | 2-0 | 1-0 | 1-0 12/17/22 |
| Buffalo | 1-0 | 1-0 | 0-0 11/25/16 |
| BYU
Cal State Fullerton | 1-0
0-1 | 1-0
0-1 | 0-0 11/06/18
0-0 11/28/15 |
| California Baptist | 1-0 | 1-0 | 0-0 11/19/18 |
| Central Arkansas | 2-0 | 0-0 | 2-0 12/01/21 |
| Charlotte | 1-0 | 0-0 | 1-0 12/11/21 |
| Cincinnati | 2-0 | 1-0 | 1-0 11/23/21 |
| Coastal Carolina
Colgate | 1-0
1-0 | 1-0
0-0 | 0-0 11/13/15
1-0 03/19/21 |
| Colorado State | 7-1 | 7-1 | 0-0 02/02/19 |
| Connecticut | 0-1 | 0-0 | 0-1 03/23/23 |
| Creighton | 0-1 | 0-0 | 0-1 11/22/22 |
| Davidson | 1-0 | 1-0 | 0-0 11/21/17 |
| Drake
Duke | 1-0
1-1 | 1-0
0-0 | 0-0 12/12/15
1-1 11/29/23 |
| Eastern Washington | 1-0 | 1-0 | 0-0 03/21/16 |
| Elon | 1-0 | 0-0 | 1-0 12/21/21 |
| Florida | 3-3 | 0-1 | 3-2 01/13/24 |
| Fordham
France Pacific | 1-0
1-0 | 0-0
1-0 | 1-0 11/11/22
0-0 12/09/15 |
| Fresno Pacific
Fresno State | 6-3 | 6-3 | 0-0 12/09/15
0-0 02/23/19 |
| Furman | 1-0 | 0-0 | 1-0 12/04/23 |
| Gardner-Webb | 2-0 | 0-0 | 2-0 11/10/23 |
| Georgia | 4-2 | 0-0 | 4-2 02/10/24 |
| Georgia Tech
Grand Canyon | 1-0
1-0 | 0-0
1-0 | 1-0 11/25/19
0-0 12/09/18 |
| Gonzaga | 1-0 | 0-0 | 1-0 03/24/22 |
| Hawai'i | 1-1 | 1-1 | 0-0 11/24/17 |
| Hofstra | 0-1 | 0-0 | 0-1 12/18/21 |
| Holy Names
Idaho | 1-0
1-0 | 1-0
1-0 | 0-0 11/30/15
0-0 11/10/17 |
| Illinois | 1-0 | 0-0 | 1-0 03/16/23 |
| Illinois State | 1-0 | 1-0 | 0-0 11/29/17 |
| Indiana | 1-0 | 0-0 | 1-0 12/29/19 |
| lona | 1-1 | 1-1 | 0-0 11/26/16 |
| lowa State
Kansas | 0-1
1-0 | 0-1
0-0 | 0-0 03/16/17
1-0 3/218/23 |
| Kansas State | 1-0 | 0-0 | 1-0 3/210/23 |
| Kentucky | 3-4 | 0-0 | 3-4 03/02/24 |
| Lipscomb | 2-0 | 0-0 | 2-0 12/16/23 |
| Little Rock | 1-0 | 0-0 | 1-0 12/04/21
1-0 12/05/20 |
| Lipscomb
Little Rock | 1-0
1-0 | 0-0
1-0 | 1-0 12/05/20
0-0 11/16/18 |
| LSU | 7-5 | 0-0 | 7-5 03/07/24 |
| Louisville | 1-0 | 0-0 | 1-0 11/21/22 |
| Loyola-Chicago | 1-1 | 1-1 | 0-0 11/28/18 |
| Loyola Marymount
Massachusetts | 1-0
1-0 | 1-0
1-0 | 0-0 11/14/16
0-0 11/23/18 |
| Mercer | 1-0 | 0-0 | 2-0 11/09/21 |
| Memphis | 0-1 | 0-0 | 0-1 11/23/23 |
| Ole Miss | 4-1 | 0-0 | 4-1 01/24/24 |
| Mississippi State | 2-5 | 0-0 | 2-5 02/18/24 |
| Mississippi Valley
Missouri | 1-0
8-3 | 0-0
0-0 | 1-0 11/25/20
8-3 02/24/24 |
| Montana | 2-0 | 1-0 | 1-0 11/16/19 |
| Montana State | 1-0 | 1-0 | 0-0 11/15/15 |
| Morehead State | 2-1 | 2-1 | 0-0 04/01/16 |
| New Mexico | 5-3 | 5-3 | 0-0 02/09/19 |
| New Mexico State North Carolina | 1-0
0-1 | 0-0
0-0 | 1-0 03/19/22
0-1 11/24/23 |
| | U I | 0 0 | 0 1 11/L4/L3 |

| MUSSELM | AN VS. I | ALL OPP | ONEN | TS |
|----------------------|------------|------------|----------------|----------------------|
| Opponent | Overall | at | at
Arkansas | Last |
| North Dakota State | 1-0 | 0-0 | 1-() | 11/07/22 |
| North Texas | 2-0 | 0-0 | 2-0 | 11/29/20 |
| Northern Iowa | 1-0 | 0-0 | 1-0 | 11/17/21 |
| Northern Kentucky | 1-0 | 0-0 | 1-0 | 11/30/19 |
| Oakland | 1-0 | 1-0 | 0-0 | 11/23/16 |
| Oklahoma | 1-2 | 0-0 | 1-1 | 12/09/22 |
| Oklahoma State | 0-1 | 0-0 | 0-1 | 01/30/21 |
| Old Dominion | 1-0 | 0-0 | 1-0 | 11/13/23 |
| Oral Roberts | 2-0 | 0-0 | 2-0 | 03/27/21 |
| Oregon State | 1-1 | 1-1 | 0-0 | 11/18/16 |
| Pacific | 4-0 | 4-0 | 0-0 | 11/09/18 |
| Penn | 1-0 | 0-0 | 1-0 | 11/28/21 |
| Portland State | 1-0 | 1-0 | 0-0 | 11/25/15 |
| Radford | 1-0 | 1-0 | 0-0 | 12/17/17 |
| Rhode Island
Rice | 1-0
1-0 | 1-0
0-0 | 0-0
1-0 | 11/13/17
11/05/19 |
| Saint Mary's | 0-1 | 0-0 | 0-0 | 11/11/16 |
| San Diego State | 4-7 | 3-7 | 1-0 | 11/23/22 |
| San Francisco | 0-1 | 0-1 | 0-0 | 12/23/17 |
| San Jose State | 6-0 | 6-0 | 1-0 | 12/03/22 |
| Santa Clara | 2-0 | 2-0 | 0-0 | 11/15/17 |
| South Carolina | 3-3 | 0-0 | 3-3 | 01/14/24 |
| South Dakota | 1-0 | 0-0 | 1-0 | 11/22/19 |
| South Dakota State | 2-0 | 1-0 | 1-0 | 11/16/22 |
| Southern | 1-0 | 0-0 | 1-0 | 1209/20 |
| Southern Cal | 1-0 | 1-0 | 0-0 | 12/01/18 |
| Southern Illinois | 1-0 | 1-0 | 0-0 | 12/22/17 |
| Stanford | 1-0 | 0-0 | 1-0 | 11/22/23 |
| Tennessee | 2-5 | 0-0 | 2-5 | 02/14/24 |
| Texas | 1-0 | 1-0 | 0-0 | 03/16/18 |
| Texas A&M | 6-5 | 0-0 | 6-5 | 02/20/24 |
| Texas Tech | 1-0 | 0-0 | 1-0 | 03/21/21 |
| TCU | 1-1 | 0-1 | 1-0 | 01/25/20 |
| Texas Southern | 1-0 | 0-0 | 1-0 | 11/19/19 |
| Texas Tech | 0-1 | 0-1 | 0-0 | 12/05/17 |
| Towson | 1-0
1-0 | 1-0
0-0 | 0-0
1-0 | 12/21/16
11/28/22 |
| Troy
Tulsa | 2-0 | 1-0 | 1-0 | 12/14/19 |
| UC Davis | 1-0 | 1-0 | 0-0 | 12/19/17 |
| UC Irvine | 2-0 | 2-0 | 0-0 | 12/02/17 |
| UC Santa Barbara | 1-0 | 1-0 | 0-0 | 12/22/16 |
| UNC Asheville | 1-0 | 0-0 | 1-0 | 12/21/22 |
| UNC Greensboro | 1-1 | 0-0 | 1-1 | 11/17/23 |
| UNC Wilmington | 1-0 | 0-0 | 1-0 | 12/30/23 |
| UNLV | 7-2 | 7-2 | 0-0 | 02/27/19 |
| UT Arlington | 1-0 | 0-0 | 1-0 | 12/02/20 |
| Utah | 1-0 | 1-0 | 0-0 | 12/29/18 |
| Utah State | 7-2 | 7-2 | 0-0 | 03/02/19 |
| Valparaiso | 1-0 | 0-0 | 1-0 | 12/21/19 |
| Vanderbilt | 4-3 | 0-0 | 4-3 | 03/13/24 |
| Vermont | 2-0 | 1-0 | 1-0 | 03/17/16 |
| Washington | 1-0 | 1-0 | 0-0 | 12/11/16 |
| West Virginia | 1-0 | 0-0 | 1-0 | 01/29/22 |
| Western Kentucky | 0-1 | 0-0 | 0-1 | 12/07/19 |
| Wichita State | 0-1 | 0-1 | 0-0 | 12/22/15 |
| Wyoming | 5-1 | 5-1 | 0-0 | 02/16/19 |
| Totals | 221-93 | 110-34 | 111-59 | |
| MIISSEI MAN VS | CONFEE | TNOTO | | |
| THE WAY | | 4.301 | | |

| ı | | | | | | |
|---|-------------------|-----|-----------------|-------|----------------|-------|
| | MUSSELMA | N V | S. CONFERE | NCES | 3 | |
| | American Athletic | 4-1 | CAA | 3-1 | Ohio Valley | 3-1 |
| | American East | 2-0 | C-USA | 4-1 | Pac-12 | 6-1 |
| | ACC | 4-2 | Horizon League | 2-0 | Patriot League | 1-0 |
| | Atlantic Sun | 3-0 | Ind./Non D-1 | 2-0 | SEC | 51-48 |
| | Atlantic 10 | 4-0 | Ivy League | 1-0 | SoCon | 3-1 |
| | Big East | 0-2 | MAAC | 1-1 | Southland | 2-0 |
| | Big Sky | 6-0 | Mid-American | 1-0 | SWAC | 4-0 |
| | Big South | 5-0 | MEAC | 0-0 | Summit League | 6-0 |
| | Big Ten | 2-0 | Missouri Valley | 8-2 | Sun Belt | 6-0 |
| | Big 12 | 7-8 | Mountain West | 62-21 | WCC | 9-2 |
| | Big West | 5-2 | Northeast | 0-0 | WAC | 4-0 |
| | | | | | | |

| | RD BREAKDOWN |
|---|---|
| OVERALL: | 221-93 111-59 |
| | |
| | 71-15 at Arkansas
18-31 at Arkansas |
| 1way | 22-13 at Arkansas |
| CONFEDENCE CAME | |
| · AT ARKANSAS | S: 101-60
47-42 |
| lome: 63-19 | 31-14 at Arkansas |
| \wav- 38-41 | 16-28 at Arkansas |
| S RANKED TEAMS: 14-29 | AS RANKED TEAM:82-28 - AT ARKANSAS44-15 Home:44-3 / 26-2 at Ark Away:15-11 / 3-5 at Ark Neutral:23-14 / 15-9 at Ark |
| AT ARKANSAS12-26 | - AT ARKANSAS44-15 |
| ome:6-8 / 6-8 at Ark | Home:44-3 / 26-2 at Ark |
| way:2-11 / 2-10 at Ark | Away:15-11 / 3-5 at Ark |
| leutral:6-10 / 4-8 at Ark | Neutral:23-14 / 15-9 at Ark |
| RECOI | RD BY MONTH: |
| | 26-4 at Arkansas |
| | 24-6 at Arkansas |
| | 20-21 at Arkansas |
| | 23-15 at Arkansas |
| | 18-12 at Arkansas |
| UEN LEADING &T !! | 0-0 at Arkansas
IALFTIME: 170-16 |
| THEN LEADING AT H | IALF I IME: 170-16
87-12 |
| ULEN TOUIS AT I | HALFTIME: 47-76 |
| at Arkansas | TALFTIME: 47-70 |
| VHEN TIED AT HAI F | TIME: 4-1 |
| at Arkansas | 2-1 |
| UT-REBOUNDING O | PP: 139-21 |
| at Arkansas | 69-11 |
| EING OUT-REBOUN | DED: 70-67
37-45 |
| at Arkansas | 37-45 |
| REBOUNDS ARE EVE | |
| ULEN COODING FIRE | 5-3
5T: 130-43 |
| WITEN SCUKING FIKS | 13 0-43
64-27 |
| VHEN OPPONENT SO | ORES FIRST: 91-50 |
| at Arkansas | 47-32 |
| NE-POSSESSION GA | MES: 30-19 |
| at Arkansas | MES: 30-19
15-11 |
| OVERTIME GAMES: | 12-7
6-4 |
| at Arkansas | 6-4 |
| GAMES DECIDED BY | 1-5 PTS: 49-34 |
| SAMES DECIDED BY | 6-10 PTS: 42-26 |
| at Arkansas | 27-18
11-19 PTS: 68-20 |
| at Arkansas | |
| GAMES DECIDED BY | 20-PLUS PTS: 52-13 |
| at Arkansas
SHOOTING 50 PERCE | 24-9
ENT OR BETTER: 76-5 |
| at Arkansas | 38-4 |
| at Arkansas | TER THAN OPP: 183-15 |
| | SE THAN OPP: 36-77 |
| SHOOTING PCT. SAM | |
| OUT-SCORING OPP B | ENCH: 113-23 |
| at Arkansas | 60-22 |
| at Arkansas | P BENCH: 99-60
46-36 |
| BENCH SCORING EVI | EN: 8-1
4-1 |
| at Arkansas | 4-1 |
| MOST POINTS B | Y A MUSSELMAN TEAM |
| NOTE: MISSING SOME RESULTS
42 Arkansas Mississip | FROM RAPID CITY (CBA) AND FLORIDA (USBL) ii Valley State 11/25/20 W, 142-62 |
| | |

| | NOTE: MISSING SO | ME RESULTS FROM RAPID CITY | (CBA) AND FL | ORIDA (USBL) |
|-----|------------------|----------------------------|--------------|-----------------|
| 142 | Arkansas | Mississippi Valley State | 11/25/20 | W, 142-62 |
| 138 | LA D-Fenders | Erie BayHawks | 02/06/12 | W, 138-107 |
| 135 | LA D-Fenders | Stockton Kings | 11/28/11 | W, 135-103 |
| 135 | Sacramento | Charlotte Bobcats | 02/28/07 | W, 135-120 |
| 135 | Golden State | Orlando Magic | 11/16/02 | W, 135-92 |
| 133 | Golden State | at Milwaukee Bucks | 03/08/03 | L, 133-138 (OT) |
| 132 | LA D-Fenders | Rio Grande Valley Vipers | 12/05/11 | W, 132-126 |
| | Sacramento | Los Angeles Lakers | 12/29/06 | L, 128-132 (OT) |
| 128 | Caldan Stata | Iltah lazz | U1/U8/U3 | W 128-102 |

Canton Charge

Idaho Stampede

LA D-Fenders

Reno

01/30/12 12/01/10

Rio Grande Valley Vipers 004/20/11 L, 126-134

W, 127-87 W, 127-117

| <u> PLAY</u> | <u>EK</u> | GAME HIGHS: | 1 |
|----------------|-----------|--|----|
| | | MOST POINTS: | 1 |
| t Nevada: | 45 | Jordan Caroline at New Mexico 01/07/17 | ĉ |
| | 40 | Jordan Caroline at Colorado St 02/06/19 | |
| | 37 | D.J. Fenner vs UNLV 02/08/17 | |
| | 34 | Marqueze Coleman at Hawai'i 11/16/15 | |
| | 33 | Caleb Martin at Utah 12/29/18 | |
| | 32 | Marcus Marshall at Wyoming 01/14/17 | |
| | 32 | Marcus Marshall at Washington 12/11/16 | Ŀ |
| | 32 | Tyron Criswell vs Eastern Washington 03/21/16 | П |
| | 30 | 4x | i |
| t Arkansas: | 42 | Khalif Battle vs Missouri 02/24/24 | 1 |
| | 41 | Mason Jones vs Tulsa 12/14/19 | ı |
| | 40 | Mason Jones vs Auburn 02/04/20 | ı |
| | 38 | Mason Jones vs Miss State 02/15/20 | 1 |
| | 37 | Mason Jones vs Tennessee 02/26/20 | L |
| | 36 | Khalif Battle vs Vanderbilt 02/27/24 | ı |
| | 36 | Mason Jones vs LSU 03/04/20 | ı |
| | 35 | | ı |
| | 34 | | ı |
| | 34 | | ı |
| | 34
34 | | ١. |
| | 33 | | П |
| | | 2x LAST Keyon Menifield Jr. vs UNCW 12/30/23 | L |
| | 31 | 2x LAST Reyon Melineid 31. VS UNCW 12/30/23
2x LAST Stanley Umude at Georgia 02/02/22 | Ľ |
| | 30 | 5x LAST JD Notae vs Kentucky 02/26/22 | ı |
| eason Onene | | ason Jones vs Rice 11/05/19 | ı |
| | | Joe & Mason Jones vs TX A&M 01/04/20 | ı |
| | | if Battle vs Missouri 02/24/20 | ı |
| | | es Moody vs LSU 03/13/20 | L |
| | | stin Smith vs Colgate 03/19/21 | Ľ |
| | | alif Battle vs Missouri 02/24/20 | ı |
| load Game: 3 | 34 (2x) | LAST Khalif Battle at Kentucky 03/02/24 | ı |
| | | amon Mark vs North Carolina 11/24/23 | ı |
| | | on Jones vs Auburn 02/04/20 | Ŀ |
| | | Moody (Bama, USC, TX A&M, LSU) | L |
| | | t Ole Miss 01/11/20 | L |
| unior: //1 Mac | on Ion | ρε νε Tule 2 12/14//10 | 1 |

Junior: 41 Mason Jones vs Tulsa 12/14//19
Senior+: 42, Khalif Battle vs Missouri 02/24/20

| | MO | OST FIELD GOALS MADE: |
|--------------|----|---|
| at Nevada: | 17 | Jordan Caroline at New Mexico 01/07/17 |
| | 13 | Cody Martin vs Utah State 02/17/18 |
| | 12 | Jordan Caroline at UNLV 02/25/17 |
| | 12 | Cameron Oliver vs Eastern Washington 03/21/16 |
| | 12 | D.J. Fenner v UNLV 02/08/17 |
| at Arkansas: | 14 | Jimmy Whitt Jr. vs Vanderbilt 01/15/20 |
| | 13 | Tramon Mark vs North Carolina 11/24/23 |
| | 12 | Jalen Graham vs Florida 02/18/23 |
| | 12 | Ricky Council IV vs Troy 11/28/22 |
| | 12 | Stanley Umude at Georgia 02/02/22 |
| | 12 | Mason Jones vs Auburn 02/04/20 |
| | 12 | Mason Jones vs Tulsa 12/14/19 |
| | 12 | Mason Jones vs Rice 11/05/19 |
| | MC | OST 3-POINTERS MADE: |

| | MO | OST 3-POINTERS MADE: |
|--------------|----|---|
| at Nevada: | 8 | Marcus Marshall at UNLV 02/25/17 |
| | 7 | 6x |
| at Arkansas: | 8 | Mason Jones at Texas A&M 03/07/20 |
| | 7 | Isaiah Joe at Ole Miss 01/11/20 |
| | 6 | 6x - LAST: Khalif Battle vs Missouri 02/24/24 |
| | MO | ST FREE THROWS MADE: |
| at Nevada: | 15 | Marcus Marshall vs Boise State 02/22/17 |
| | 15 | Marqueze Coleman vs UNLV 01/23/16 |
| | 15 | Marqueze Coleman at Hawai'i 11/16/15 |

Jordan Caroline vs Rhode Island 11/13/17

Marcus Marshall at Wyoming 01/14/17 at Arkansas: Mason Jones vs Miss State 02 Khalif Battle at Kentcuky 03/02/24 Tramon Mark vs Texas A&M 01/16/24 Moses Moody vs Alabama 02/24/21 Mason Jones vs South Carolina 01/29/20

MOST REBOUNDS: at Nevada: Cameron Oliver vs Fresno State 02/1/16 Cameron Oliver at UNLV 02/20/16 Cameron Oliver vs Colorado State 03/04/17 **Trevon Brazile vs Stanford (11/22/23)**Justin Smith vs Oral Roberts 12/20/20 at Arkansas: 17

Jaylin Williams vs Tennessee 02/19/22 Connor Vanover vs North Texas 11/28/20 Jaylin Williams vs New Mexico St 03/19/22

Jaylin Williams vs West Virginia 01/29/22 Jimmy Whitt Jr. vs LSU 03/04/20 Season Opener: 12 Trevon Brazile vs North Dakota State 11/07/22

SEC Opener: 6 Mason Jones vs Texas A&M 01/04/20 SEC Game: 16 Jaylin Williams vs Tennessee 02/19/22 SEC Tourney: 11 Jaylin Williams vs LSU 03/11/22 NCAA Tourney: 15 Jaylin Williams vs New Mexico St 03/19/22 Bud Walton: 17 Justin Smith vs Oral Roberts 12/20/20

Road Game: 14 Makhi Mitchell at Missouri 01/31/24 Neutral Site: 17 Trevon Brazile vs Stanford 11/22/23 Ranked Opp: 16 Jaylin Williams vs #16 Tennessee 02/19/22 rosh: 10 (6x) last Jordan Walsh at South Carolina 02/04/23

Soph: 17 Trevon Brazile vs Stanford 11/22/23 Junior: 12 Mason Jones vs South Carolina 01/29/20 enior+: 17 Justin Smith vs Oral Roberts 12/20/20

| at Nevada: 11 AJ West at Pacific 11/21/15 8 Cameron Oliver vs Fresno State 02/1/16 at Arkansas: 11 Justin Smith vs Oral Roberts 03/27/21 |
|--|
| |
| at Arkansas: 11 Justin Smith vs Oral Roberts 03/27/21 |
| |
| 10 Justin Smith vs Oral Roberts 12/12/20 |
| 8 Trevon Brazile vs Stanford 11/22/23 |
| 7 Trevon Brazile vs Memphis 11/23/23 |
| 6 Au'Diese Toney vs Cincinnati 11/23/21 |
| 6 Justin Smith vs UT Arlington 12/02/20 |
| 6 Reggie Chaney at Missouri 02/08/20 |
| MOST DEFENSIVE REBOUNDS: |
| at Nevada: 16 Cameron Oliver vs Fresno State 02/1/16 |
| 14 Cameron Oliver vs Colorado State 03/04/17 |
| 14 Cameron Oliver at Wyoming 0/14/17 |
| 13 Cameron Oliver vs Colorado State 03/11/17 |
| 13 Cameron Oliver at Air Force 02/15/17 |
| at Arkansas: 15 Jaylin Williams vs Tennessee 02/19/22 |
| 15 Jaylin Williams vs West Virginia 01/29/22 |
| 14 Makhi Mitchell vs UNCG 12/06/22 |
| 14 Connor Vanover vs North Texas 11/28/20 |
| 14 |
| 13 Jaylin Williams vs New Mexico St 03/19/22 |
| 13 Jaylin Williams at LSU 01/15/22 |
| MOST ASSISTS: |
| at Nevada: 11 Cody Martin vs BYU 11/06/18 |
| 11 Cody Martin vs Colorado State 02/25/18 |
| 11 Marqueze Coleman vs Holy Names 11/30/15 |
| 10 Cody Martin vs Little Rock 11/16/18 |
| 10 Cody Martin vs Pacific 11/09/18 |
| 10 Marcus Marshall vs Colorado State 03/04/17 |
| at Arkansas: 11 Jalen Tate vs UCA 12/12/12 |
| 10 Jalen Tate vs Georgia 01/09/21 |
| 9 Mason Jones at Ole Miss 01/11/20 |
| 8 EIGHT TIMES |
| LAST Davonte Davis vs Furman 12/04/23 |
| Season Opener: 7 Isaiah Joe vs Rice 11/05/19 |
| SEC Opener 5 Jalen Harris vs Texas A&M 01/04/20
SEC Game: 10 Jalen Tate vs Georgia 01/09/21 |

SEC Game: 10 Jalen Tate vs Georgia 01/09/21 SEC Tourney: 6 (2x) LAST Anthony Black vs Auburn 03/09/23 NCAA Tourney: 6 (2x) LAST JD Notae vs Gonzaga 03//24/22 Bud Walton: 11 Jalen Tate vs Central Arkansas 12/12/12 Road Game: 9 Mason Jones at Ole Miss 01/11/20 Neutral Site: 6 Jalen Tate vs Oral Roberts 03/27/21 Ranked Opp: 6 (3x) last El Ellis 11/29/23 Frosh: 8 (3x) Anthony Black vs Ole Miss, at TX A&M and vs UGA

Soph: 8 Davonte Davis vs Charlotte 12/07/21 Junior: 9 Mason Jones at Ole Miss 01/11/20 Senior+: 11 Jalen Tate vs Central Arkansas 12/12/12

MOST STEALS: at Nevada: Caleb Martin vs California Baptist 11/19/18 Jordan Caroline at San Diego St 02/12/17 Marqueze Coleman at New Mexico 12/30/15 5 at Arkansas: JD Notae vs New Mexico St 03/19/22

JD Notae vs Mercer 11/09/21 JD Notae vs Vanderbilt 01/04/22 Jaylin Williams vs Texas A&M 01/22/22 5 10x: last Anthony Black at Kentucky 02/07/23 Season Opener: 7 JD Notae vs Mercer 11/09/21 SEC Opener 3 Mason Jones vs Texas A&M 01/04/20 SEC Gamer 7 JD Notae vs Vanderbilt 01/04/21 SEC Tourney: 4 JD Notae vs LSU 03/11/22 & Davis vs LSU 03/13/20

NCAA Tourney: 8 JD Notae vs New Mexico St 03/019/22 Bud Walton: 7 JD Notae vs Mercer 11/09/21 Road Game: 5 (2x) last JD Notae at South Carolina

Neutral Site: 8 JD Notae vs New Mexico St 03/019/22 Ranked Opp: 4 Desi Sills vs Auburn 02/04/20 Frosh: 5 (2x) Anthony Black vs Ole Miss 01/21/23 / at UK 02/07/23

Soph: 6 Jaylin Williams vs Texas A&M 01/22/22 Junior: 5 (5x) Last Davonte Davis vs Bradley 12/17/22

Senior+: 8 JD Notae vs New Mexico St 03/019/22

| Comor 10 00 Hotels to Hot montes of copenyal | | | |
|--|---|---|--|
| | N | OST BLOCKED SHOTS: | |
| at Nevada: | 6 | Cameron Oliver vs Morehead State 04/01/16 | |
| | 5 | 7x | |
| at Arkansas: | 7 | Makhel Mitchell vs Texas A&M 01/31/23 | |
| | 6 | Chandler Lawson vs Duke (1/29/23) | |
| | 6 | Connor Vanover vs North Texas 11/28/200 | |
| | 5 | SEVEN TIMES | |

Last: Chandler Lawson vs Stanford 11/22/23 Season Opener: 3 Connor Vanover vs Miss Valley 11/25/20 SEC Opener: 3 Jaylin Williams at Mississippi State 12/29/21

SEC Game: 7 Makhel Mitchell vs Texas A&M 01/31/23 SEC Tourney: 4 (4x) Last Trevon Brazile vs Vanderbilt 03/13/23 NCAA Tourney: 3 Moses Moody vs Oral Roberts 03/27/21

Bud Walton: 6 (2x) last Chandler Lawson vs Duke (11/29/23) Road Game: 5 (2x) last Makhel Mitchell at Kentucky 02/07/23 Neutral Site: 5 (2x) last Chandler Lawson vs Stanford 11/22/23

Ranked Opp: 6 Chandler Lawson vs Duke (11/29/23) Frosh: 4 Jaylin Williams vs LSU 02/27/21

Soph: 6 Connor Vanover vs North Texas 11/28/20 Junior: 3 (4x) last Tramon Mark vs LSU 03/06/24 Senior+: 7 Makhel Mitchell vs Texas A&M 01/31/23

| ## WOST POINTS: at Nevada: 119 vs Fresno State 12/09/15 W, 119-70 110 vs UMass 11/23/18 W, 110-87 108 vs Holy Names 11/30/15 W, 108-57 105 at New Mexico 01/07/17 W, 105-104 (0T) 104 vs UNLV 02/08/17 W, 104-77 103 at Wyoming 01/24/18 L, 103-104 (20T) 102 vs Fresno State 01/31/18 W, 102-92 101 at UNLV 02/28/18 W, 101-75 100 vs Colorado State 01/32/19 W, 100-60 at Arkansas: 142 vs Mississippi Valley 11/25/20 W, 106-90 102 at Kentucky 03/02/24 L, 111-102 ### Wost Point No. 119-70 43 vs at Arkansas 44 vs at Arkansas 54 vs at Arkansas 54 vs at Arkansas 54 vs at Arkansas 54 vs at Arkansas 99 vs at Arkansas 99 vs at Arkansas 100 vs at Arkansas 100 vs at Arkansas 100 vs | -14) at Cal State Fulerton 11/28/15 -20) at Pacific 11/8/17 -111) vs Duke 03/26/22 -27-28) at Kentucky 03/02/24 -18) vs Oklahoma 12/11/21 -18) at LSU 01/08/20 -14) vs Mississippi State 02/02/21 |
|--|---|
| at Nevada: 119 vs Fresno State 12/09/15 W, 119-70 43 at 100 vs UMass 11/23/18 W, 110-87 108 vs Holy Names 11/30/15 W, 108-57 105 at New Mexico 01/07/17 W, 105-104 (01) 104 vs UNLV 02/08/17 W, 104-77 103 at Wyoming 01/24/18 L, 103-104 (201) 102 vs Fresno State 01/31/18 W, 101-75 101 at UNLV 02/28/18 W, 101-75 100 vs Colorado State 01/23/19 W, 100-60 at Arkansas: 142 vs Mississippi Valley 11/25/20 W, 106-90 102 at Kentucky 03/02/24 L, 111-102 102 at Kentucky 03/02/24 at Arkansas 1.000 (iii at Arkansas 1.000 (ii at Ar | Pacific 11/21/15 Tulsa 11/22/18 S LSU 03/04/20 S UNCW 12/30/23 Alabama 02/24/21 S Texas A&M 01/16/24 S South Carolina 01/29/20 EE THROW PERCENTAGE: -14) vs Loyola-Chicago 03/22/18 -14) at Cal State Fulerton 11/28/15 -3-20) at Pacific 11/18/17 -111) vs Duke 03/26/22 -17-28) at Kentucky 03/02/24 -18) vs Oklahoma 12/11/21 -18) at LSU 01/08/20 -14) vs Mississippi State 02/02/21 |
| 108 vs Holy Names 11/30/15 W, 108-57 105 at New Mexico 01/07/17 W, 105-104 (0T) 104 vs UNLV 02/08/17 W, 105-104 (0T) 103 at Wyoming 01/24/18 U, 103-104 (20T) 102 vs Fresno State 01/31/18 W, 102-92 101 at UNLV 02/28/18 W, 101-75 100 vs Colorado State 01/23/19 W, 100-60 at Arkansas: 100 vs UNCW 12/30/23 W, 106-90 102 at Kentucky 03/02/24 L, 111-102 at Arkansas 54 vs 43 vs 40 vs 40 vs 41 vs 42 vs 43 vs 44 vs 45 vs 46 vs 47 vs 48 vs 49 vs 40 vs 40 vs 40 vs 40 vs 40 vs 41 vs 42 vs 43 vs 44 vs 45 vs 46 vs 47 vs 48 vs 49 vs 40 vs 40 vs 40 vs 41 vs 42 vs 43 vs 46 vs 47 vs 43 vs 48 vs 49 vs 40 vs 40 vs 40 vs 40 vs 41 vs 42 vs 43 vs 46 vs 47 vs 43 vs 48 vs 49 vs 40 vs 40 vs 40 vs 41 vs 42 vs 43 vs 46 vs 46 vs 47 vs 43 vs 48 vs 49 vs 40 vs | ELSU 03/04/20
S UNCW 12/30/23
S Alabama 02/24/21
S Texas A&M 01/16/24
S South Carolina 01/29/20
EE THROW PERCENTAGE:
-14) vs Loyola-chicago 03/22/18
-14) at Cal State Fulerton 11/28/15
-3-20) at Pacific 11/18/17
-1-11) vs Duke 03/26/22
-1-28) at Kentucky 03/02/24
-18) vs Oklahoma 12/11/21
-18 at LSU 01/08/20
-14) vs Mississippi State 02/02/21 |
| 105 at New Mexico 01/07/17 W, 105-104 (0T) 104 vs UNLV 02/08/17 W, 104-77 L 103 at Wyoming 01/24/18 L, 103-104 (20T) 102 vs Fresno State 01/31/18 W, 102-92 101 at UNLV 02/28/18 W, 101-75 100 vs Colorado State 01/23/19 W, 100-60 at Arkansas: 142 vs Mississipipi Valley 11/25/20 W, 106-90 102 at Kentucky 03/02/24 L, 111-102 at Arkansas 1.000 (iii | s UNCW 12/30/23 s Alabama 02/24/21 s Texas ASM 01/16/24 s South Carolina 01/29/20 EE THROW PERCENTAGE: -14) vs Loyola-Chicago 03/22/18 at Cal State Fulerton 11/28/15 -3-20) at Pacific 11/18/17 -1-11) vs Duke 03/26/22 -27-28) at Kentucky 03/02/24 vs Oklahoma 12/11/21 -18) at LSU 01/08/20 -14) vs Mississippi State 02/02/21 |
| 104 vs UNLV 02/08/17 W, 104-77 43 vs 103 at Wyoming 01/24/18 L, 103-104 (20T) 102 vs Fresno State 01/31/18 W, 102-92 101 at UNLV 02/28/18 W, 101-75 100 vs Colorado State 01/23/19 W, 100-60 at Arkansas: 142 vs Mississippi Valley 11/25/20 W, 106-90 102 at Kentucky 03/02/24 L, 111-102 at Kentucky 03/02/24 L, 111-102 | s Texas A&M 01/16/24
S South Carolina 01/29/20
EE THROW PERCENTAGE:
1-4) vs Loyola-Chicago 03/22/18
1-14) at Cal State Fulerton 11/28/15
3-20) at Pacific 11/18/17
1-11) vs Duke 03/26/22
1-7-28) at Kentucky 03/02/24
vs Oklahoma 12/11/21
1-18) at LSU 01/08/20
1-14) vs Mississippi State 02/02/21 |
| 102 vs Fresno State 01/31/18 W, 102-92 101 at UNLV 02/28/18 W, 101-75 100 vs Colorado State 01/23/19 W, 100-60 at Arkansas: 142 vs Mississippi Valley 11/25/20 W, 106-90 102 at Kentucky 03/02/24 L, 111-102 106 vs UNCW 12/30/23 W, 106-90 107 at Kentucky 03/02/24 L, 111-102 | ES South Carolina 01/29/20 EE THROW PERCENTAGE: 1-14) vs Loyola-Chicago 03/22/18 3-20) at Pacific 11/18/17 1-11) vs Duke 03/26/22 77-28) at Kentucky 03/02/24 1-8) vs Oklahoma 12/11/21 1-8 at LSU 01/08/20 1-9 vs Mississippi State 02/02/21 |
| 101 at UNLV 02/28/18 W, 101-75 100 vs Colorado State 01/23/19 W, 100-60 at Arkansas: 142 vs Mississippi Valley 11/25/20 W, 106-90 100 vs UNCW 12/30/23 W, 106-90 102 at Kentucky 03/02/24 L, 111-102 at Arkansas 1.000 (iii | 1-14) vs Loyola-Chicago 03/22/18
at Cal State Fulerton 11/28/15
a-20) at Pacific 11/18/17
1-11) vs Duke 03/26/22
27-28) at Kentucky 03/02/24
vs Oklahoma 12/11/21
-18) at LSU 01/08/20
1-14) vs Mississippi State 02/02/21 |
| at Arkansas: 142 vs Mississippi Valley 11/25/20 W, 142-62 9.29 (13 106 vs UNCW 12/30/23 W, 106-90 9.00 (18 102 at Kentucky 03/02/24 L, 111-102 at Arkansas 1.000 (17 11-102 at Arkansas 1.000 | 1-14) at Cal State Fulerton 11/28/15
3-20) at Pacific 11/8/17
1-11) vs Duke 03/26/22
277-28) at Kentucky 03/02/24
vs Oklahoma 12/11/21
-18) at LSU 01/08/20
1-40) vs Mississippi State 02/02/21 |
| 106 vs UNCW 12/30/23 W, 106-90 9.00 (18 102 at Kentucky 03/02/24 L, 111-102 at Arkansas 1.000 (17 11-102 at Arkansas 1.000 (17 11-10 | 3-20) at Pacific 11/18/17 1-11) vs Duke 03/26/22 17-28) at Kentucky 03/02/24 1-18) vs Oklahoma 12/11/21 1-18) at LSU 01/08/20 1-14) vs Mississippi State 02/02/21 |
| 101 10 11 0 11 00 100 101 111 101 70 | 17-28) at Kentucky 03/02/24
-18) vs Oklahoma 12/11/21
-18) at LSU 01/08/20
vs Mississippi State 02/02/21 |
| 101 at 5000 t at 0000 at 0000 W 101-73 T 064/2 | -18) vs Oklahoma 12/11/21
-18) at LSU 01/08/20
-14) vs Mississippi State 02/02/21 |
| 100 vs Central Arkansas 12/12/12 W, 100-75 .944 (17- | -14) vs Mississippi State 02/02/21 |
| MOST FIELD GOALS MADE: 944 (17 929 (13 | |
| at Nevada: 40 vs UMass 11/23/18 923 (12-
40 vs Fresno State 12/09/15 923 (12- | -13) at South Carolina 03/02/21 |
| 40 vs Holy Names 11/30/15 | OST REBOUNDS: |
| | Pacific 11/21/15
Fresno Pacific 12/09/15 |
| | Fresno State 02/13/16 |
| | UNLV 02/20/16 |
| 30 VS | San Jose State 12/28/16
ral Roberts 12/20/20 |
| MOST FIELD CORES ATTEMITIES. | s Mississippi Valley 11/25/20 |
| | s Lipscomb 12/05/20
s Stanford 11/22/23 |
| | OFFENSIVE REBOUNDS: |
| | Pacific 11/21/15 |
| | Fresno Pacific 12/09/15
Fresno State 02/13/16 |
| 76 vs Stanford 11/22/23 | Florida 03/21/19 |
| 76 vs Control Arkanoos 12/12/20 dt Ai Adisas 24 vs | s Oral Roberts 12/20/20
s Stanford 11/22/23 |
| BEST FIELD GOAL PERCENTAGE: 21 at | Alabama 02/12/22 |
| at 110 fada. 1010 (10 00) 10 0 mass 11/20/10 | t Texas A&M 01/08/22
s Mississippi Valley 11/25/20 |
| iosi (io di) iorrodio dedeciziosi | DEFENSIVE REBOUNDS: |
| .593 (32-54) at Utah State 02/17/18 at Nevada: 43 vs | Fresno State 02/13/16 |
| | San Jose State 12/28/16
Fresno Pacific 12/09/15 |
| .627 (32-51) at Kentucky 02/07/23 40 vs | Little Rock 11/16/18 |
| | s Lipscomb 12/05/20
s Gardner-Webb 11/10/23 |
| .607 (37-61) vs Furman 12/04/23 | S UNCG 12/06/22 |
| | s Mississippi Valley 11/25/20
s LSU 02/27/21 |
| | s Valparaiso 12/21/19 |
| | MOST ASSISTS: |
| | Holy Names 11/30/15
Santa Clara 11/15/17 |
| 15 at New Mexico 01/07/17 25 vs | Illinois State 11/29/17 |
| | New Mexico 01/07/17
UC Davis 12/19/17 |
| 15 at South Carolina 03/02/21 at Arkansas 26 vs | s Georgia 02/21/23 |
| | s Central Arkansas 12/12/20
s Mississippi Valley 11/25/20 |
| MOST 3-POINT FIELD GOALS ATTEMPTED: 23 at | Georgia 02/02/22 |
| at Nevaud. 37 VS South Dakota State 12/13/10 | s Gardner-Webb 11/13/21
s San Jose State 12/03/22 |
| 37 vs San Jose State 02/21/18 | s Central Arkansas 12/01/21 |
| 34 vs San Jose State 01/09/19 22 at | Vanderbilt 01/23/21 |
| 34 at Pacific 11/18/17
at Arkansas 40 vs Mississippi Valley 11/25/20 at Nevada: 15 vs | MOST STEALS:
San Jose State 01/09/19 |
| 34 vs Lipscomb 12/05/20 15 vs | Utah State 01/02/19 |
| | New Mexico 12/30/15
New Mexico 01/28/17 |
| 12 V3 | s Bradley 12/17/22 |
| DEST STORY TIELD COAL TEROENTAGE. | s Central Arkansas 12/01/21
s UNC Asheville 12/21/22 |
| 588 (10-17) at Fresno State 12/27/17 | Georgia Tech 11/25/19 |
| .579 (11-19) vs Southern Illinois 12/22/17 | s South Dakota State 11/16/22
s Texas A&M 01/22/22 |
| .550 (11/20) vs Oakland 11/23/16 | s Auburn 02/04/20 |
| .667 (6-9) vs TCU 01/25/20 | Rice 11/05/19 |
| | Oregon State 12/05/15 |
| | Wyoming 01/20/16 |
| | Holy Names 11/30/15
UNLV 03/08/18 |
| at Nevada: 39 vs Morehead State 04/01/16 | New Mexico 01/07/17 |
| 36 VS KNOOE ISIANO 11/13/17 35 vs Tulsa 11/22/18 | s Gardner-Webb 11/10/23 |
| 31 at Wyoming 01/14/17 | s Texas A&M 01/31/23
s Texas A&M 03/10/23 |
| at Arkansas 36 vs LSU 03/04/20 11 vs | s Alabama 02/24/21 |
| 33 vs UNCW 12/30/23 10 vs | s LSU 03/06/24
s Furman 12/04/23 |
| | s Duke 11/29/23
s Elon 12/21/21 |
| | s Texas Southern 11/19/19 |

| | MICO T | 'AMA H | ر جارات ا | | AUPEDI | NAE A | ATC. | |
|-----------------------------------|---------------------------|-------------------------|----------------------------|---------------------------|---------------------------|--------------------|---------------------------|----------------------------|
| | MUSS 1 | | | | | | | 2022 22 |
| A-Turnover Ratio | 2015-16
232 / 9 | 2016-17
13/1 | 2017-18
2/1 | 2018-19
15/1 | 2019-20
140 / 4 | 2020-21
103 / 2 | 2021-22
110 / 4 | 2022-23
208 / 11 |
| Assists/Gm | 220/9 | 32/1 | 27/2 | 75/3 | 226/10 | 80/4 | 116/7 | 192 / 8 |
| Blocks/Gm | 7/1 | 64/3 | 74/2 | 100/2 | 84/9 | 17/4 | 71/8 | 14/4 |
| FG Pct | 251/9 | 146 / 5 | 60/3 | 68 / 4 | 147 / 6 | 100 / 4 | 218 / 10 | 60/2 |
| FG Pct Defense
FT Attempts | 28/2
2/1 | 120 / 7
13 / 1 | 140 / 4 | 42 / 3
16 / 1 | 169 / 12
8 / 2 | 70 / 5
5 / 1 | 58 / 4
1 / 1 | 94/7 |
| FT Made | 1/1 | 24 / 2 | 9/2 | 17 / 1 | 3/1 | 2/1 | 1/1 | 30/4 |
| FT Pct | 43/2 | 159/6 | 66/2 | 167 / 6 | 102/6 | 68/4 | 32/1 | 247 / 10 |
| Fouls/Gm
Dof Dob/Cm | 275 / 8 | 35/1 | 95/1 | 126/3 | 311 / 11 | 131/3 | 189 / 6 | 326 / 14 |
| Def Reb/Gm
Off Reb/Gm | 19/1
76/2 | 31 / Z
132 / 3 | 92 / 6
255 / 7 | 31 / 2
205 / 6 | 287 / 12
325 / 14 | 33 / 2
44 / 8 | 52 / 3
107 / 11 | 162 / 5
149 / 12 |
| Total Rebs/Gm | 18/1 | 41/1 | 171/6 | 72/4 | 322 / 14 | 18/2 | 50/5 | 146 / 10 |
| Reb Margin | 4/2 | 72/1 | 232 / 81 | 97/3 | 342 / 14 | 56/3 | 89/6 | 110/6 |
| Scoring Defense | 177 / 5 | 151/6
39/1 | 191 / 6
27 / 1 | 55/1 | 185 / 9
70 / A | 189 / 8 | 145 / 9 | 1113 / 6 |
| Scoring Margin
Scoring Offense | 117 / 5
113 / 5 | 37/1
37/1 | 27/1
18/2 | 28/1 | 70 / 4
56 / 5 | 24/1
11/2 | 53 / 5
50 / 4 | 77 / 5
119 / 4 |
| Steals/Gm | 98/3 | 262 / 8 | 174/6 | 172/4 | 41/1 | 48/4 | 72/8 | 28/3 |
| 3 Pt FG Att | 176 / 8 | 37/2 | 29/2 | 51/2 | 115/5 | 26/3 | 105/7 | 340 / 14 |
| 3 PT FG/Game | 323 / 11
314 / 11 | 33 / 2 | 31/3 | 74/3 | 143 / 4 | 169 / 5 | 279 / 11
320 / 11 | 342 / 14 |
| 3 PT FG Pct
3 Pt FG Defense | 314 / 11
59 / 2 | 42/1
18/2 | 26/2
20/1 | 155 / 6
113 / 3 | 175 / 5
1 / 1 | 198 / 7
174 / 9 | 320 / 11
125 / 11 | 315 / 12
40 / 5 |
| Turnover Margin | 184/5 | 169/7 | 22/2 | 22/1 | 9/1 | 58/2 | 40/4 | 68/4 |
| Turnovers Forced | 154/5 | 306/10 | 191/6 | 127/3 | 29/1 | 52/7 | 42/5 | 56/3 |
| Turnovers/Gm
W-L Pct | 208 / 7
93 / 3 | 26/2
17/1 | 4/1
17/1 | 13/1 | 47 / 1
89 / 5 | 151 / 3
17 / 2 | 133 / 4 | 212 / 10
108 / 8 |
| III L TUL | 70 3 | 17/1 | ,- | 1/1 | | ,- | 36 / 4 | 100 / 0 |
| at Nevada: | 21 | | ST TU
kas Tec | | VERS
/17 | | | |
| | 21 | vs Mo | orehead | State | 03/30/16 | 5 | | |
| | 20
20 | at Sa | | State | 03/11/16 | | | |
| at Arkansas | 21
21 | | ssouri
ce 11/05 | | 3 | | | |
| | 20
20 | vs Sc | | kota St | ate 11/16
1 | /22 | | |
| | 20 | at Te | nnesse | e 01/06 | /21 | | | |
| | 20 | | ustin Pe
AOST | | | | | |
| at Nevada: | 38
30 | at Wi | chita St
w Mexi | ate 12/ | 22/15 | | | |
| | 30 | at Ne | w Mexi | co 12/3 | 0/15 | | | |
| at Arkansas | 28
33 | | ah Stat
ssouri | | | | | |
| | 32
30 | | ssouri
nderbi | | | | | |
| | 28
28 | Misso | ouri 01/
xas A&I | 02/21 | | | | |
| | 20 | ut 18 | λυο ΜαΙ | 11 UJ/UI | ILU | | | - |
| OPPO | <u>N</u> EN | IT (| <u> </u> | <u>1E</u> | <u>HI</u> G | HS (| at A | <u>rk):</u> |
| POINTS | 111
99 | at Ke | ntuck
orgia 0 | y 03/0 | 2/24 | | | |
| | 97 | at Va | nderbil | t 01/14/ | | | | |
| | 95
92 | | SU 02/(
abama | |)/24 01 | | | |
| | 92
92 | vs Te | nnesse
U 01/13/ | e 02/ | | | | |
| FO 14:25 | 90 | 5x L/ | AST at | Florida | a 01/13, | /24 | | |
| FG MADE | 38
34 | | orgia 0
entuck | | | | | |
| | 34
34 | vs Au | iburn (
U 01/13/ | 1/06/ | | | | |
| | 33 | at Al | abama | 03/09 | | | | |
| FG ATTEMPTS | 33 | | nnesse
burn 0 | | | | | |
| | 76
76 | vs Te | xas A&I
U 02/21 | vi 01/31/ | | | | |
| | 75 | at Al | abama | 03/09 | | | | |
| FG PCT | .588 | vs Te
8 (30-5 | xas A8
1) vs | | 16/24
sippi Sta | te 02/15 | /20 | |
| | .585 | 5 (31-53
1 (31-54 | s) vs | Creigh | ton 11/22
03/23/2 | /22 | | |
| | .571 | (32-56 |) vs | Oklaho | ma 12/10 | | | |
| 3 PT MADE | 17
15 | | rthern
abama | | | | | |
| | 15 | at Au | burn 12 | /30/20 | | | | |
| | 14
13 | 5x LA | | klahon | na 12/11/ | | | |
| 3 PT ATT | 39
37 | | ssissipį
rthern | | y 11/25/2
/17/21 | 0 | | |
| | 33 | vs Ala | abama | 02/24/2 | 21 | | | |
| | 32
32 | vs Au | i rman 1
iburn 0 | 2/08/22 | 2 | | | |
| | 32 | at Mi | ssouri (| 02/13/21 | | | | |
| | | | | | | | | |

| 3 PT PCT | .667 (12-18) at Tennessee 03/05/22
.600 (6-10) vs Mississippi State 02/11/23 |
|------------------|---|
| | .591 (13-22) vs Oklahoma 12/11/21
.556 (10-18) at Vanderbilt 01/14/23 |
| | .538 (14-26) at Kentucky 02/09/21 |
| FT MADE | 34 at Kentucky 03/02/24 |
| | 34 at Missouri 02/08/20 |
| | 30 at Missouri 01/18/23 |
| | 29 at Vanderbilt 01/14/23 |
| FT ATTEMPTS | 44 at Missouri 02/08/20 |
| | 42 at Kentucky 03/02/24 |
| | 40 at Missouri 01/18/23 |
| | 39 at Texas A&M 02/20/24 |
| FT DOT | 39 vs Missouri 01/02/21 |
| FT PCT | 1.000 (13-13 at Ole Miss 01/26/22 |
| | 1.000 (14-14) vs Florida 02/16/21 |
| | .962 (25-26) at OIe Miss 01/11/20
.950 (19-20) vs Texas A&M 101/22/22 |
| | |
| REBOUNDS | .947 (18-19) vs LSU 03/02/22
60 vs Auburn 02/08/22 |
| KEBUUNDS | 53 at LSU 01/08/20 |
| | 52 at Missouri 02/08/20 |
| | 51 vs Missouri 01/02/21 |
| OFF REB | 24 vs Texas A&M 01/31/23 |
| OII KLD | 24 vs Auburn 02/08/22 |
| | 23 at LSU 01/08/20 |
| | 22 vs LSU 03/02/22 |
| DEF REB | 41 vs Missouri 01/02/21 |
| DEI NED | 37 at Georgia Tech 11/25/19 |
| | 36 vs Auburn 02/08/22 |
| | 35 2x - LAST: vs Auburn 01/06/24 |
| ASSISTS | 22 vs UConn 03/23/23 |
| | 20 vs South Carolina 01/20/24 |
| | 19 at Alabama 03/09/24 |
| | 40 17 1 1 00/00/04 |
| | 19 at Kentucky 03/02/24 |
| | 18 6x LAST vs South Carolina 03/14/24 |
| STEALS | 18 6x LAST vs South Carolina 03/14/24 13 at Missouri 01/18/23 |
| STEALS | 18 6x LAST vs South Carolina 03/14/24 13 at Missouri 01/18/23 12 vs Auburn 03/09/23 |
| STEALS | 18 6x LAST vs South Carolina 03/14/24 13 at Missouri 01/18/23 12 vs Auburn 03/09/23 12 at Mississippi State 12/29/21 |
| STEALS | 18 6x LAST vs South Carolina 03/14/24 13 at Missouri 01/18/23 12 vs Auburn 03/09/23 12 at Mississippi State 12/29/21 12 at Alabama 01/16/21 |
| | 18 6x LAST vs South Carolina 03/14/24 13 at Missouri 01/18/23 12 vs Auburn 03/09/23 12 at Mississippi State 12/29/21 13 at Alabama 01/16/21 14 2x - LAST at Tennessee 02/28/23 |
| STEALS BLOCKS | 18 6x LAST vs South Carolina 03/14/24 13 at Missouri 01/18/23 12 vs Auburn 03/09/23 12 at Mississippi State 12/29/21 13 at Alabama 01/16/21 14 2x - LAST at Tennessee 02/28/23 9 at Texas A&M 01/08/22 |
| | 18 6x LAST vs South Carolina 03/14/24 13 at Missouri 01/18/23 12 vs Auburn 03/09/23 12 at Mississippi State 12/29/21 13 at Alabama 01/16/21 14 2x - LAST at Tennessee 02/28/23 15 at Texas A&M 01/08/22 16 vs Auburn 01/20/21 |
| | 18 6x LAST vs South Carolina 03/14/24 13 at Missouri 01/18/23 12 vs Auburn 03/09/23 12 at Mississippi State 12/29/21 12 at Alabama 01/16/21 12 x - LAST at Tennessee 02/28/23 9 at Texas A&M 01/08/22 9 vs Auburn 01/20/21 9 at Tennessee 01/06/21 |
| | 18 6x LAST vs South Carolina 03/14/24 13 at Missouri 01/18/23 12 vs Auburn 03/09/23 12 at Mississippi State 12/29/21 12 at Alabama 01/16/21 11 2x - LAST at Tennessee 02/28/23 9 at Texas A&M 01/08/22 9 vs Auburn 01/20/21 9 at Tennessee 01/06/21 8 at Alabama 03/09/24 |
| BLOCKS | 18 6x LAST vs South Carolina 03/14/24 13 at Missouri 01/18/23 12 vs Auburn 03/09/23 12 at Mississippi State 12/29/21 13 at Alabama 01/16/21 14 2x - LAST at Tennessee 02/28/23 9 at Texas A&M 01/08/22 9 vs Auburn 01/20/21 9 at Tennessee 01/06/21 8 at Alabama 03/09/24 7 3x - LAST: at Auburn 01/07/23 |
| | 18 6x LAST vs South Carolina 03/14/24 13 at Missouri 01/18/23 12 vs Auburn 03/09/23 12 at Mississippi State 12/29/21 13 at Alabama 01/16/21 14 2x - LAST at Tennessee 02/28/23 15 at Texas A&M 01/08/22 16 vs Auburn 01/20/21 17 at Tennessee 01/06/21 18 at Alabama 03/09/24 18 at Alabama 03/09/24 20 vs Fordham 11/11/22 |
| BLOCKS | 18 6x LAST vs South Carolina 03/14/24 13 at Missouri 01/18/23 12 vs Auburn 03/09/23 12 at Mississippi State 12/29/21 12 at Alabama 01/16/21 11 2x - LAST at Tennessee 02/28/23 9 at Texas A&M 01/08/22 9 vs Auburn 01/20/21 9 at Tennessee 01/06/21 8 at Alabama 03/09/24 7 3x - LAST: at Auburn 01/07/23 30 vs Fordham 11/11/22 27 vs Bradley 12/17/22 |
| BLOCKS | 18 6x LAST vs South Carolina 03/14/24 13 at Missouri 01/18/23 12 vs Auburn 03/09/23 12 at Mississippi State 12/29/21 12 at Alabama 01/16/21 11 2x - LAST at Tennessee 02/28/23 24 t Texas A&M 01/08/22 25 vs Auburn 01/20/21 26 at Alabama 03/09/24 27 3x - LAST at Auburn 01/07/23 28 at Alabama 03/09/24 29 vs Fordham 11/11/22 27 vs Bradley 12/17/22 27 vs Rice 11/05/19 |
| BLOCKS TURNOVERS | 18 6x LAST vs South Carolina 03/14/24 13 at Missouri 01/18/23 12 vs Auburn 03/09/23 12 at Mississippi State 12/29/21 12 at Mississippi State 12/29/21 13 2x - LAST at Tennessee 02/28/23 14 Texas A&M 01/08/22 19 vs Auburn 01/20/21 19 at Tennessee 01/20/21 10 at Alabama 03/09/24 11 3x - LAST: at Auburn 01/07/23 12 vs Fordham 11/11/22 13 vs Fordham 11/11/22 14 vs Bradley 12/17/22 15 vs Rice 11/05/19 16 vs Mississippi State 02/02/21 |
| BLOCKS | 18 6x LAST vs South Carolina 03/14/24 13 at Missouri 01/18/23 12 vs Auburn 03/09/23 13 at Mississippi State 12/29/21 14 at Mississippi State 12/29/21 15 at Alabama 01/16/21 16 at Texas A&M 01/08/22 17 vs Auburn 01/20/21 18 at Tennessee 01/06/21 18 at Alabama 03/09/24 19 at Tennessee 01/06/21 20 vs Fordham 11/11/22 21 vs Bradley 12/17/22 22 vs Rice 11/05/19 23 vs LST: at Auburn 01/07/23 30 vs Fordham 11/11/22 27 vs Rice 11/05/19 28 vs Mississippi State 02/02/21 39 vs LSU 03/04/20 |
| BLOCKS TURNOVERS | 18 6x LAST vs South Carolina 03/14/24 13 at Missouri 01/18/23 12 vs Auburn 03/09/23 12 at Mississippi State 12/29/21 12 at Alabama 01/16/21 11 2x - LAST at Tennessee 02/28/23 9 at Texas A&M 01/08/22 9 vs Auburn 01/20/21 9 at Tennessee 01/06/21 8 at Alabama 03/09/24 7 3x - LAST: at Auburn 01/07/23 30 vs Fordham 11/11/22 27 vs Rice 11/05/19 26 vs Mississippi State 02/02/21 35 vs LSU 03/04/20 33 vs South Carolina 01/29/20 |
| BLOCKS TURNOVERS | 18 6x LAST vs South Carolina 03/14/24 13 at Missouri 01/18/23 12 vs Auburn 03/09/23 13 at Mississippi State 12/29/21 14 at Mississippi State 12/29/21 15 at Alabama 01/16/21 16 at Texas A&M 01/08/22 17 vs Auburn 01/20/21 18 at Tennessee 01/06/21 18 at Alabama 03/09/24 19 at Tennessee 01/06/21 20 vs Fordham 11/11/22 21 vs Bradley 12/17/22 22 vs Rice 11/05/19 23 vs LST: at Auburn 01/07/23 30 vs Fordham 11/11/22 27 vs Rice 11/05/19 28 vs Mississippi State 02/02/21 39 vs LSU 03/04/20 |

ARK TEAM GAME LOWS (w/Muss):

| AKK IE | <u> AM</u> | I GAME LUWS (w/Muss): |
|---------------|------------|---|
| FEWEST PTS | | at Ole Miss 01/24/24 |
| | | vs Auburn 01/06/24 |
| | | vs New Mexico State 03/19/22 |
| | | at Texas A&M 02/15/23 |
| | | vs Kentucky 01/27/24 |
| | | at Tennessee 02/28/23 |
| | | at LSU 12/28/22 |
| FEWEST FG | | vs New Mexico State 03/19/22 |
| | | at Tennessee 02/11/20 |
| | | vs Auburn 01/06/24 |
| | | at Tennessee 02/28/23 |
| | | vs UNCG 12/06/22 |
| | | vs Tennessee 02/19/22 |
| FEWEST FGA | | vs North Texas 11/12/19 |
| | 46 | vs Austin Peay 12/03/19 |
| | | vs Mississippi State 02/11/23 |
| | | at Tennessee 02/28/23 |
| | | at Tennessee 02/11/20 |
| | | 5x LAST vs Oklahoma 12/09/23 |
| LOWEST FG% | | 14-51) vs New Mexico State 03/19/22 |
| | .268 (| 19-71) vs Missouri 01/02/21 |
| | | 18-59) vs Tennessee 02/19/22 |
| | | (23-76) vs Stanford 11/22/23 |
| | | 15-49) at Tennessee 02/11/20 |
| FEWEST 3PT FG | | vs South Carolina 01/18/22 |
| | | vs Oral Roberts 03/27/21 |
| | 2 | vs Florida 02/18/23 |
| | 2 | vs Alabama 01/11/23 |
| | 2 | at Auburn 01/07/23 |
| | 2 | vs San Diego State 11/23/22 |
| | 2 | vs Fordham 11/11/22 |
| FEWEST 3 FGA | | vs Mississippi State 02/02/21 |
| FEWEST 3 FGA | | at Missouri 01/31/24 |
| | | at Kentucky 02/07/23 |
| | | vs Oral Roberts 03/27/21
vs TCU 01/25/20 |
| | | 3x LAST at Alabama 02/25/23 |
| | 10 | JA LAJI UL AIGUGIIIG V <i>LILJIL</i> J |

| LOWEST 3 PT% | .000 (0-11) vs South Carolina 01/18/22 |
|----------------|---|
| | .111 (1-9) vs Oral Roberts 03/27/21
.125 (2-16) at Auburn 01/07/23 |
| | .125 (2-16) vs Fordham 11/11/22 |
| | .118 (2-17) vs Mississippi State 02/02/21
.136 (3-22) vs Kansas State 11/22/21 |
| FEWEST FT | 4 vs Lipscomb 12/16/23 |
| | 4 at Georgia 02/02/22
4 at Oklahoma State 01/30/21 |
| | 5 at LSU 12/28/22 |
| FEWEST FTA | 6 at Mississippi State 01/22/20
7 at Georgia 02/02/22 |
| LEMESI LIA | 7 at Georgia 02/02/22
7 at Oklahoma State 01/30/21 |
| | 8 vs Lipscomb 12/16/23 |
| | 8 at Ole Miss 01/26/22
8 vs Central Arkansas 12/12/20 |
| LOWEST FT% | .471 (8-17) vs Southern 12/09/20 |
| | .500 (4-8) vs Lipscomb 12/16/23
.500 (7-14) at Texas A&M 02/15/23 |
| | .500 (7-14) at 18/85 A&W 02/15/25 |
| | .500 (13-26) vs Central Arkansas 12/01/21 |
| FEWEST REBS | .529 (9-17) vs Ole Miss 01/21/23
23 vs Missouri 02/22/20 |
| TEWEST KEDS | 24 vs North Texas 11/12/19 |
| | 24 at LSU 01/08/20
25 vs Tennessee 02/14/24 |
| | 25 vs Oklahoma 12/09/23 |
| | 25 vs Duke 03/26/22 |
| FEWEST OFF REB | 25 at Texas A&M 03/07/20
2 vs Missouri 02/22/20 |
| TEMEST OF RED | 3 vs Texas A&M 01/168/24 |
| | 3 vs New Mexico State 03/19/22
3 at LSU 01/08/20 |
| | 3 at Georgia Tech 11/25/19 |
| | 4 6x - LAST vs South Carolina 03/14/24 |
| FEWEST DEF REB | 15 vs UConn 03/23/23
15 at Florida 02/18/20 |
| | 16 vs Tennessee 02/14/24 |
| | 17 vs Oklahoma 12/10/22
17 vs Duke 03/26/22 |
| FEWEST ASSISTS | 17 vs Duke 03/26/22
4 vs Illinois 03/16/23) |
| | 4 at Texas A&M 02/15/23 |
| | 4 vs Troy 11/28/22
6 vs North Carolina 11/24/23 |
| | 6 vs Stanford 11/22/23 |
| | 6 at Alabama 02/25/23
6 at Tennessee 02/11/20 |
| FEWEST STEALS | 6 at Tennessee 02/11/20
0 vs Texas Tech 03/21/21 |
| | 1 vs Texas A&M 01/16/24 |
| | vs Abilene Christian 12/21/23 vs New Mexico State 03/19/22 |
| | 2 at Tennessee 01/06/21 |
| | |
| | 3 vs Old Dominion 11/13/23
3 at Vanderbilt 01/14/23 |
| FEWEST BLOCKS | 0 at Alabama 02/12/22 |
| | 1 at Kentucky 03/02/24
1 vs Vanderbilt 02/27/24 |
| | 1 vs New Mexico State 03/19/22 |
| | 1 vs Texas Tech 03/21/21 |
| | 1 vs Georgia 01/09/21
1 vs Northern Kentucky 11/30/19 |
| | 1 vs South Carolina 01/29/20 |
| | 1 vs Mississippi State 02/15/20
1 at Florida 02/18/20 |
| FEWEST TO | 4 vs Old Dominion 11/13/23 |
| | 5 vs Missouri 02/24/24
5 vs South Carolina 01/20/24 |
| | 5 vs South Carolina 01/20/24
5 vs New Mexico State 03/19/22 |
| | 5 vs Northern Iowa 11/17/21 |
| FOULS | 5 vs LSU 03/04/20
6 vs Mercer 11/09/21 |
| TOULS | 10 vs Southern 12/09.20 |
| | 12 vs Old Dominion 11/13/23 |
| | 12 vs Florida 02/18/23
12 vs Oklahoma 12/10/22 |
| | 12 vs Mississippi Valley 11/25/20 |
| | |
| | |
| <u>opp</u> ga | ME LOWS (w/Muss at ARK): |
| FEWEST PTS | 40 vs LSU 01/24/23
43 vs Missouri 01/12/22 |
| | |

| OPP GA | ۱M | E LOWS (w/Muss at ARK): |
|------------|----|-------------------------------|
| FEWEST PTS | 40 | vs LSU 01/24/23 |
| | 43 | vs Missouri 01/12/22 |
| | 43 | vs Rice 11/05/19 |
| | 43 | vs North Texas 11/12/19 |
| | 44 | vs Southern 12/09/20 |
| FEWEST FG | 14 | vs LSU 01/24/23 |
| | 14 | vs Missouri 01/12/22 |
| | 15 | vs Mississippi State 02/02/21 |
| | 15 | vs Lipscomb 12/05/20 |
| | 16 | vs Tennessee 02/19/22 |
| | 16 | vs Rice 11/05/19 |
| FEWEST FGA | 44 | vs Louisville 11/21/22 |
| | 45 | vs Bradley 12/17/22 |
| | 45 | vs Fordham 11/11/22 |
| | 45 | vs Texas A&M 01/04/20 |
| | 46 | at Florida 02/18/20 |

| LOWEST FG% | | | | | | | |
|-------------------------------|---|--|---|--|--|---|--|
| LOWEST 1070 | .254 | (15-5 | 9) | vs Lips | comb 12 | /05/20 | |
| | .259 | | | | 01/24/23 | | |
| | .271 (| | | | nessee 0 | | |
| | | | | | thern 12,
11/05/19 | | |
| FEWEST 3PT FG | 1 | | | &M 03/ | | | |
| TEWEST STITTO | i | | SU 01/ | | 10/23 | | |
| | i | | | s 01/27 | /21 | | |
| | 1 | | | rn 12/0 | | | |
| | 2 | 9x - | LAST: | vs UNC | C Ashevi | lle 12/21/22 | |
| FEWEST 3 FGA | 7 | | | | ate 02/15 | | |
| | 9 | | | | 11/06/ | 023 | |
| | 9 | | SU 01/ | , | 110/22 | | |
| | 10
10 | | | 1&M 03/
3/26/22 | | | |
| LOWEST 3 PT% | .063 | | | | -
Miss 01/2 | 27/21 | |
| LOWEST STITA | .077 | | | | thern 12 | | |
| | .080 | | | | 11/05/19 | | |
| | .100 | (1-10) | , | vs Texa | as A&M 0 | 3/10/23 | |
| | .111 (1 | | | | 01/24/23 | | |
| | .111 (2 | | | | | tate 11/23/22 | |
| FEWEST FT | .118 (| | | | th Texas | 11/12/19 | |
| LEMESILI | 3 | | | na 02/24
inni Va | 4/21
Iley 11/2! | 5/20 | |
| | 4 | | | | n 11/13/ | | |
| | 5 | | Ion 12 | | ,, | | |
| | 6 | 5x L | AST v | s Ole M | liss 01/21 | /23 | |
| FEWEST FTA | 3 | | | na 02/2 | | | |
| | 5 | | | | n 11/13/ | | |
| | 6 | | | | lley 11/25 | 5/20 | |
| | 9
9 | | . Ipsco
Ion 12, | | /16/23 | | |
| | 9 | | | ma 12/1 | 10/22 | | |
| LOWEST FT% | .375 | | | | ama 02, | /24/21 | |
| 20112011170 | .462 | | | | Miss 01/2 | | |
| | .467 | (7-15 |) | vs Cent | ral Arka | nsas 12/01/21 | |
| | .471 | | | | urn 02/0 | | |
| | .500 | | | | 12/28/22 | | |
| | | | | | | le 12/21/22 | |
| | .500 | | | | 02/27/21 | ina 01/18/22 | |
| | | (9-18 | | | ana 12/29 | | |
| FEWEST REBS | 19 | | | 03/09 | | ,,,,, | |
| | 21 | | | te 12/0 | | | |
| | 22 | | | 11/09/2 | | | |
| | 23 | | | ri 01/18, | | | |
| | 23 | | | ri 01/04 | | | |
| FEWEST OFF REBS | 25
4 | | | 02/18/2
te 12/0 | | | |
| LEMEST OLL KEDS | 4 | | | 11/09/2 | | | |
| | 4 | | | | ate 02/15 | 5/20 | |
| | 4 | | | bilt 01/ | | | |
| | 5 | | | | SU 02/0 | 3/24 | |
| FEWEST DEF REBS | 13 | | | 03/09 | | | |
| | 14 | | | ri 01/04 | | | |
| | 15
16 | | | ıri 01/ 3
ri 01/18, | | | |
| | 17 | at iv | 1133UU | | 143 | | |
| | | vs F | Iorida | | 23 | | |
| | | | | 02/18/ | | | |
| FEWEST ASSISTS | 17 | vs C | harlot | | 1/21 | | |
| FEWEST ASSISTS | 17
4
5 | vs C
vs L
vs 1 | harlot
ouisvi
exas | 02/18/2
te 12/0
lle 11/21
A&M 0 | 1 <u>/21</u>
1/22
1 /16/24 | | |
| FEWEST ASSISTS | 17
4
5
5 | vs C
vs L
vs 1
at B | harlot
ouisvi
exas
aylor | 02/18/2
te 12/0
lle 11/21
A&M 0
01/28/.2 | 1/21
1/22
1 /16/24
23 | , | |
| FEWEST ASSISTS | 17
4
5
5
5 | vs C
vs L
vs T
at B
vs S | harlot
ouisvi
exas
aylor
outhe | 02/18/2
te 12/0
lle 11/21
A&M 0
01/28/.2
rn 12/0 | 1/21
1/22
1 /16/24
23
19/20 | | |
| | 17
4
5
5
5
6 | vs C
vs L
vs 1
at B
vs S
6x | harlot
ouisvi
exas
aylor
outhe
LAST | 02/18/2
te 12/0
lle 11/21
A&M 0
01/28/.2
rn 12/0 | 1/21
1/22
1 /16/24
23
19/20
1issouri | 02/24/24 | |
| FEWEST ASSISTS FEWEST STEALS | 17
4
5
5
5
6 | vs C
vs L
vs 1
at B
vs S
6x · | harlot
ouisvi
exas
aylor
outhe
LAST | 02/18/2
te 12/0
lle 11/21
A&M 0
01/28/.2
rn 12/0
5: vs M
bilt 01/ | 1/21
1/22
1 1/16/24
23
19/20
1issouri
15/20 | 02/24/24 | |
| | 17
4
5
5
5
6 | vs C
vs L
vs 1
at B
vs S
6x -
vs V | harlot
ouisvi
exas
aylor
outhe
LAST
ander
outh | 02/18/2
te 12/0
lle 11/21
A&M 0
01/28/.2
rn 12/0
5: vs M
bilt 01/ | 11/21
11/22
11/16/24
23
19/20
1issouri
15/20
na 01/2 | 02/24/24 | |
| | 17
4
5
5
5
6
0
1 | vs C
vs L
vs 1
at B
vs S
6x -
vs V
vs V | harlot
ouisvi
exas
aylor
outhe
LAST
ander
outh
ermore | 02/18/3
te 12/0
lle 11/21
A&M 0
01/28/3
rn 12/0
: vs M
bilt 01/
Caroli | 1/21
1/22
1 1/16/24
23
19/20
1issouri
15/20
na 01/2
9/22 | 02/24/24 | |
| | 17
4
5
5
6
0
1
1
1 | vs C
vs L
vs T
at B
vs S
6x ·
vs V
vs V
vs C
at K | harlot
ouisvi
exas
aylor
outhe
LAST
ander
outh
ermor
incinne | 02/18/3
tte 12/0
lle 11/21
A&M 0
01/28/.2
rn 12/0
f: vs M
bilt 01/
Caroli
nt 03/19
ati 11/2
ky 02/0 | 1/21
1/22
11/16/24
23
19/20
1issouri
15/20
na 01/2
2/22 | 02/24/24 | |
| FEWEST STEALS | 17
4
5
5
6
0
1
1
1
1 | vs C
vs L
vs S
os S
vs V
vs V
vs C
at K
at L | harlot
ouisvi
exas
aylor
outhe
LAST
ander
outh
ermor
incinr
entuci
SU 01/ | 02/18/i
tte 12/0
Ille 11/21
A&M 0
01/28/.2
rn 12/0
i: vs M
bilt 01/
Caroli
nt 03/19
acti 11/2
ky 02/0
08/20 | n/21
1/22
11/16/24
23
9/20
fissouri
15/20
na 01/2
9/22
23/21
19/21 | 02/24/24
0/24 | |
| | 17
4
5
5
5
6
0
1
1
1
1
1 | vs C
vs L
vs 1
at B
vs S
6x ·
vs V
vs C
at K
at L | harlot
ouisvi
exas
aylor
outhe
LAST
ander
outh
ermor
incinr
entuc
SU 01/ | 02/18/i
tte 12/0
Ille 11/21
A&M 0
01/28/.2
rn 12/0
i: vs M
bilt 01/
Carolin
t 03/19
acti 11/2
ky 02/0
08/20
Carolin | 1/21
1/22
1/16/24
23
19/20
1issouri
15/20
na 01/2
29/22
23/21
19/21 | 02/24/24
0/24 | |
| FEWEST STEALS | 17
4
5
5
6
0
1
1
1
1
0
0 | vs C
vs L
vs 1
at B
vs S
6x -
vs V
vs S
vs V
vs C
at K
at L
vs S | harlot
ouisvi
exas
aylor
outhe
LAST
ander
couth
ermor
incinr
entuct
SU 01/
couth | 02/18/2
tte 12/0
lle 11/21
A&M 0
01/28/2
01/28/2
01/28/2
Caroli
08/20
Caroli
08/20
Caroli | 1/21
1/22
1/16/24
23
19/20
1issouri
15/20
na 01/2
2/22
23/21
19/21 | 02/24/24
0/24
4/24 | |
| FEWEST STEALS | 17
4
5
5
5
6
0
1
1
1
1
0
0 | vs C
vs L
vs 3
at B
vs S
6x
vs V
vs C
at K
at L
vs S
vs L
vs N | harlot
ouisvi
exas
aylor
outhe
LAST
ander
couth
ermor
incinn
entuci
SU 01/
South
SU 03/
lorth | 02/18/ite 12/0 lie 11/21 A&M 0 01/28/.2 rn 12/0 ite 12/0 rn 12/0 ite vs M bilt 01/ Carolin t 03/19 acti 11/2 ky 02/0 08/20 Carolin 3/06/2 Carolin | 1/21
1/22
1/16/24
23
19/20
fissouri
15/20
na 01/2
2/3/21
19/21
na 03/1 | 02/24/24
0/24
4/24 | |
| FEWEST STEALS | 17
4
5
5
6
0
1
1
1
1
0
0 | vs C
vs L
vs 3
at B
vs S
6x
vs V
vs S
at K
at L
vs S
vs L
vs S | harlot
ouisvi
exas
aylor
outhe
LAST
ander
couth
ermor
incinr
entuc
SU 01/
couth
SU 03/
lorth
stanfo | 02/18/2
tte 12/0
lle 11/21
A&M 0
01/28/2
rn 12/0
i: vs M
bilt 01/
Caroli
att 11/2
ky 02/0
08/20
Caroli
3/06/2
Caroli
ii | 1/21
1/22
1/16/24
23
19/20
fissouri
15/20
na 01/2
2/3/21
19/21
na 03/1 | 02/24/24
0/24
4/24
1/23 | |
| FEWEST STEALS | 17
4
5
5
5
6
0
1
1
1
1
1
0
0
0 | vs C
vs L
vs 1
at B
vs S
6x ·
vs V
vs S
vs V
vs S
vs V
vs S
vs S
vs V
vs S
vs V
vs S
vs V
vs S
vs V
vs S
vs S
vs S
vs S
vs S
vs S
vs S
vs S | harlot ouisvi ouisvi ouisvi ouisvi outhe exas aylor outhe LAST anderr outh lermon incinn entuci SU 01/L Gouth SSU 03 lorth Gouth Gouth ordh ordh ordh | 02/18/2
tte 12/0
lle 11/21
A&M 0
01/28/.2
rn 12/0
f: vs M
bilt 01//
Caroli
nt 03/19
ati 11/2
ky 02/0
08/20
Caroli
3/06/2
Caroli
ord 11/2
er-Web
m 11/11/ | 11/21
1/22
11/16/24
23
19/20
15/20
15/20
16/22
23/21
19/21
109/21
11/24
12/23
12/23
12/23
12/23
12/24 | 02/24/24
0/24
4/24
1/23 | |
| FEWEST STEALS | 17
4
5
5
5
6
0
1
1
1
1
1
1
0
0
0
0
0
0 | vs C
vs L
vs 1
at B
vs S
6x -
vs V
vs C
at K
at L
vs S
vs U
vs S
vs V
vs S
vs V
vs S
vs V
vs S
vs V
vs S
vs V
vs S
vs S
vs S
vs S
vs S
vs S
vs S
vs S | harlof
ouisvii
ouisvii
outhee
outhee
- LAST
anders
outh
ermon
incinr
entuci
SSU 01//
South
SSU 03
lorth
SSU 03
lorth
oordha
lofstrafo | 02/18/2/18/2018 11/21 Ille 12/21 | 11/21
1/22
11/16/24
23
19/20
15/20
15/20
16/22
23/21
109/21
11/24
24
11/24
22/23
10 11/10 | 02/24/24
0/24
4/24
1/23 | |
| FEWEST STEALS | 17
4
5
5
6
0
1
1
1
1
1
0
0
0
0
0
0
0 | vs C vs S vs Vs Vs C at K at L vs S vs C vs F vs F vs G vs G vs F vs G vs G vs G | charlot
ouisvi
fexas
aylor
outhe
- LAST
ander
fouth
fermor
incinnientuci
SU 01/
fouth
SU 03/
fouth
ordha
lofstra
feeorgia | 02/18//
11le 11/21
11le 11/21
11le 11/21
11le 11/21
11le 11/21
11le 11/21
12le 12le 1/21
12le 12le 1/21
12le 12le 1/21
12le 1/21
12l | 11/21
1/22
11/16/24
23
99/20
1issouri
15/20
na 01/2
23/21
09/21
na 03/1
24
na 11/24
22/23
0b 11/10/22
21/21 | 02/24/24
0/24
4/24
1/23 | |
| FEWEST STEALS | 17
4
5
5
6
0
1
1
1
1
1
0
0
0
0
0
0
0
0
0
0
0
0
0 | vs C
vs L
vs T
at B
vs S
6x
vs V
vs C
at K
at L
vs S
vs L
vs C
vs F
vs S
S
os C
os C
os C
os C
os C
os C
os C
os C | harloi
ouisvi
fexas
aylor
outhe
LAST
ander
fouth
fermor
incinni
entuci
SU 01/
fouth
SU 03/
lorth
oordha
lofstra
feeorgia
thern | 02/18//
11e 11/21
11e 11/21
11 | 11/21
1/22
11/16/24
23
9/20
1issouri
15/20
na 01/2
23/21
09/21
na 03/1
24
na 11/24
22/23
ob 11/10
1/22
21
1/21 | 02/24/24
0/24
4/24
1/23 | |
| FEWEST STEALS | 17
4
5
5
6
0
1
1
1
1
1
0
0
0
0
0
0
0
0
0
0
0
0
0 | vs C
vs L
vs T
at B
vs S
6x
vs V
vs C
at K
at L
vs S
vs U
vs C
s ot V
vs C
s ot V
s S
S
ot S
vs V
s V
s S
S
ot S
S
ot S
S
vs S
S
vs S
S
ot S
s
ot S
ot S
ot S
ot S
ot S
ot S
ot S
ot S | harloi
ouisvi
fexas
aylor
outhe
- LAST
ander
fouth
fermon
incinn
entuci
SU 01/
SOU 01
SOU 01 | 02/18//. tte 12/0/2 Ille 11/21(18/12) Ille 11/21(28/12) Ille 11/21 | 11/21
1/22
11/16/24
23
99/20
1issouri
15/20
na 01/2
29/22
13/21
199/21
na 03/1
24
na 11/24
22/23
25/21
26/22
21/21 | 02/24/24
0/24
4/24
1/23 | |
| FEWEST STEALS | 17
4
5
5
6
0
1
1
1
1
1
0
0
0
0
0
0
0
0
0
0
0
0
0 | vs C
vs I at B
vs S
6x · vs V
vs S
vs V
vs C
at K
at L
vs S
vs I
vs S
S
out S
vs S
S
vs V
s S
vs S
vs V
s S
vs S
vs S
vs S
vs S
vs S
vs S
vs S | charlot
ouisvi
fexas
aylor
outhe
LAST
ander
Gouth
ermor
incinn
entuci
SU 01/
South
Stanfo
Stanfo
Gardna
lofstra
ecorgia
thern
lorth 1
lorth 1 | 02/18//s tte 12/0/18/18/18/18/18/18/18/18/18/18/18/18/18/ | 11/21
1/22
23
99/20
lissouri
15/20
na 01/2
23/21
199/21
na 03/1
24
na 11/2
22/23
bb 11/10
22/21
21
/21
/21
/20
/1/2/19 | 02/24/24
0/24
4/24
4/23
/23 | /24 |
| FEWEST STEALS | 17
4
5
5
6
0
1
1
1
1
1
0
0
0
0
0
0
0
0
0
0
0
0
0 | vs C
vs I at B
vs S
6x · vs V
vs S
vs V
vs C
at K
at L
vs S
vs C
vs F
vs G
vs G
vs S
vs C
vs S
vs C
vs S
vs S
vs S
vs S
vs S
vs S
vs S
vs S | charlot
ouisvi
fexas
aylor
outhe
LAST
Gouth
ferion
entuci
SU 01/
South
South
ordha
dofstran
thern
lorth 1
inustin
inustin | 02/18//ite 12/0/18/ite 12/18/ite 1 | 11/21
1/22
23
99/20
lissouri
15/20
na 01/2
23/21
199/21
na 03/1
24
na 11/2
22/23
bb 11/10
22/21
21
/21
/21
/20
/1/2/19 | 02/24/24
0/24
4/24
4/23
/23 | '24 |
| FEWEST STEALS FEWEST BLKS | 17
4
5
5
5
5
6
0
1
1
1
1
1
0
0
0
0
0
0
0
0
0
0
0
0
0 | vs C
vs I at B
vs S
6x -
vs V
vs C
at K
at L
vs S
vs C
vs F
vs C
vs F
vs C
vs C
vs S
vs C
vs C
vs S
vs C
vs C
vs S
vs S
vs S
vs S
vs S
vs S
vs S
vs S | harlot ouisvi rexas aylor outhes - LAST outhe ermor incinrentuci SU 01/1/South LSU 03/Jorth ordha lofstranfor deergia thern lourtin LLAS rexas ennes | 02/18//ste 12/0/lile 11/21/21/21/21/21/21/21/21/21/21/21/21/2 | 11/21
1/22
1/23
19/20
18issouri
15/20
19/21
19/21
19/21
19/21
19/21
19/21
19/21
19/21
19/21
19/21
19/21
19/21
19/21
19/21
19/21
19/21
19/21
19/21
19/21
19/21
19/21
19/21
19/21
19/21
19/21
19/21
19/21
19/21
19/21
19/21
19/21
19/21
19/21
19/21
19/21
19/21
19/21
19/21
19/21
19/21
19/21
19/21
19/21
19/21
19/21
19/21
19/21
19/21
19/21
19/21
19/21
19/21
19/21
19/21
19/21
19/21
19/21
19/21
19/21
19/21
19/21
19/21
19/21
19/21
19/21
19/21
19/21
19/21
19/21
19/21
19/21
19/21
19/21
19/21
19/21
19/21
19/21
19/21
19/21
19/21
19/21
19/21
19/21
19/21
19/21
19/21
19/21
19/21
19/21
19/21
19/21
19/21
19/21
19/21
19/21
19/21
19/21
19/21
19/21
19/21
19/21
19/21
19/21
19/21
19/21
19/21
19/21
19/21
19/21
19/21
19/21
19/21
19/21
19/21
19/21
19/21
19/21
19/21
19/21
19/21
19/21
19/21
19/21
19/21
19/21
19/21
19/21
19/21
19/21
19/21
19/21
19/21
19/21
19/21
19/21
19/21
19/21
19/21
19/21
19/21
19/21
19/21
19/21
19/21
19/21
19/21
19/21
19/21
19/21
19/21
19/21
19/21
19/21
19/21
19/21
19/21
19/21
19/21
19/21
19/21
19/21
19/21
19/21
19/21
19/21
19/21
19/21
19/21
19/21
19/21
19/21
19/21
19/21
19/21
19/21
19/21
19/21
19/21
19/21
19/21
19/21
19/21
19/21
19/21
19/21
19/21
19/21
19/21
19/21
19/21
19/21
19/21
19/21
19/21
19/21
19/21
19/21
19/21
19/21
19/21
19/21
19/21
19/21
19/21
19/21
19/21
19/21
19/21
19/21
19/21
19/21
19/21
19/21
19/21
19/21
19/21
19/21
19/21
19/21
19/21
19/21
19/21
19/21
19/21
19/21
19/21
19/21
19/21
19/21
19/21
19/21
19/21
19/21
19/21
19/21
19/21
19/21
19/21
19/21
19/21
19/21
19/21
19/21
19/21
19/21
19/21
19/21
19/21
19/21
19/21
19/21
19/21
19/21
19/21
19/21
19/21
19/21
19/21
19/21
19/21
19/21
19/21
19/21
19/21
19/21
19/21
19/21
19/21
19/21
19/21
19/21
19/21
19/21
19/21
19/21
19/21
19/21
19/21
19/21
19/21
19/21
19/21
19/21
19/21
19/21
19/21
19/21
19/21
19/21
19/21
19/21
19/21
19/21
19/21
19/21
19/21
19/21
19/21
19/21
19/21
19/21
19/21
19/21
19/21
19/21
19/21
19/21
19/21
19/21
19/21
19/21
19/21
19/21
19/21
19/21
19/21
19/21
19/21
19/21
19/21
19/21
19/21
19/21
19/21
19/21
19/21
19/21
19/21
19/21
19/21
19/21
19/21
19/21
19/21
19/2 | 02/24/24
0/24
4/24
4/23
/23 | <u>'24</u> |
| FEWEST STEALS FEWEST BLKS | 17
4 5 5 5 5 6 0 1 1 1 1 1 1 1 0 0 0 0 0 0 0 0 0 0 0 | vs C
vs I
at B
vs S
6x -
vs V
vs C
at K
at L
vs S
vs I
vs G
vs B
vs C
vs B
vs C
vs B
vs C
vs B
vs S
vs C
vs S
vs S
vs S
vs S
vs S
vs S
vs S
vs S | harlot ouisvi exas aylor - LAST outh ermoi incinn eentucl south tsanfor Gouth tsanfor Gouth incinn i | 02/18//
tte 12/0
Ille 11/21
Ille 11/21
Ille 11/21
Ille 11/21
Ille 11/21
Ille 11/28//
Ille 11 | 11/21
1/22
1/22
23
9/20
1lissouri
115/20
na 01/2
20/22
23/21
10/21
22
22
22
21
1/21/20
1/21/20
1/21/20
1/21/20
1/21/20
1/21/20
1/21/20
1/21/20
1/21/20
1/21/20
1/21/20
1/21/20
1/21/20
1/21/20
1/21/20
1/21/20
1/21/20
1/21/20
1/21/20
1/21/20
1/21/20
1/21/20
1/21/20
1/21/20
1/21/20
1/21/20
1/21/20
1/21/20
1/21/20
1/21/20
1/21/20
1/21/20
1/21/20
1/21/20
1/21/20
1/21/20
1/21/20
1/21/20
1/21/20
1/21/20
1/21/20
1/21/20
1/21/20
1/21/20
1/21/20
1/21/20
1/21/20
1/21/20
1/21/20
1/21/20
1/21/20
1/21/20
1/21/20
1/21/20
1/21/20
1/21/20
1/21/20
1/21/20
1/21/20
1/21/20
1/21/20
1/21/20
1/21/20
1/21/20
1/21/20
1/21/20
1/21/20
1/21/20
1/21/20
1/21/20
1/21/20
1/21/20
1/21/20
1/21/20
1/21/20
1/21/20
1/21/20
1/21/20
1/21/20
1/21/20
1/21/20
1/21/20
1/21/20
1/21/20
1/21/20
1/21/20
1/21/20
1/21/20
1/21/20
1/21/20
1/21/20
1/21/20
1/21/20
1/21/20
1/21/20
1/21/20
1/21/20
1/21/20
1/21/20
1/21/20
1/21/20
1/21/20
1/21/20
1/20 | 02/24/24
0/24
4/24
4/23
/23 | |
| FEWEST STEALS FEWEST BLKS | 17
4 5 5 5 5 6 0 1 1 1 1 1 1 1 1 0 0 0 0 0 0 0 0 0 0 | vs C
vs I
at B
vs S
6x -
vs V
vs C
at K
at L
vs S
vs C
vs F
vs B
vs C
vs B
vs C
vs B
vs C
vs C
vs C
vs C
vs S
vs C
vs S
vs C
vs S
vs C
vs S
vs C
vs S
vs S
vs S
vs S
vs S
vs S
vs S
vs S | harlot
ouisvii
exas
aylor
- LAST
Gouth
fermor
incinnnentuci
SSU 01//
SSU 01/
SSU 01/
S | 02/18//ste 12/0 te 12/0 01/18/zte 12 | 11/21
1/22
1/23
9/20
1issouri
1isouri
1isouri
1isouri
1isouri
1isouri
1isouri
1isouri
1isouri
1isouri
1isouri
1isouri
1isouri
1isouri
1isouri
1isouri
1isouri
1isouri
1isouri
1isouri
1isouri
1isouri
1isouri
1isouri
1isouri
1isouri
1isouri
1isouri
1isouri
1isouri
1isouri
1isouri
1isouri
1isouri
1isouri
1isouri
1isouri
1isouri
1isouri
1isouri
1isouri
1isouri
1isouri
1isouri
1isouri
1isouri
1isouri
1isouri
1isouri
1isouri
1isouri
1isouri
1isouri
1isouri
1isouri
1isouri
1isouri
1isouri
1isouri
1isouri
1isouri
1isouri
1isouri
1isouri
1isouri
1isouri
1isouri
1isouri
1isouri
1isouri
1isouri
1isouri
1isouri
1isouri
1isouri
1isouri
1isouri
1isouri
1isouri
1isouri
1isouri
1isouri
1isouri
1isouri
1isouri
1isouri
1isouri
1isouri
1isouri
1isouri
1isouri
1isouri
1isouri
1isouri
1isouri
1isouri
1isouri
1isouri
1isouri
1isouri
1isouri
1isouri
1isouri
1isouri
1isouri
1isouri
1isouri
1isouri
1isouri
1isouri
1isouri
1isouri
1isouri
1isouri
1isouri
1isouri
1isouri
1isouri
1isouri
1isouri
1isouri
1isouri
1isouri
1isouri
1isouri
1isouri
1isouri
1isouri
1isouri
1isouri
1isouri
1isouri
1isouri
1isouri
1isouri
1isouri
1isouri
1isouri
1isouri
1isouri
1isouri
1isouri
1isouri
1isouri
1isouri
1isouri
1isouri
1isouri
1isouri
1isouri
1isouri
1isouri
1isouri
1isouri
1isouri
1isouri
1isouri
1isouri
1isouri
1isouri
1isouri
1isouri
1isouri
1isouri
1isouri
1isouri
1isouri
1isouri
1isouri
1isouri
1isouri
1isouri
1isouri
1isouri
1isouri
1isouri
1isouri
1isouri
1isouri
1isouri
1isouri
1isouri
1isouri
1isouri
1isouri
1isouri
1isouri
1isouri
1isouri
1isouri
1isouri
1isouri
1isouri
1isouri
1isouri
1isouri
1isouri
1isouri
1isouri
1isouri
1isouri
1isouri
1isouri
1isouri
1isouri
1isouri
1isouri
1isouri
1isouri
1isouri
1isouri
1isouri
1isouri
1isouri
1isouri
1isouri
1isouri
1isouri
1isouri
1isouri
1isouri
1isouri
1isouri
1isouri
1isouri
1isouri
1isouri
1isouri
1isouri
1isouri
1isouri
1isouri
1isouri
1isouri
1isouri
1isouri
1isouri
1isouri
1isouri
1isouri
1isouri
1isouri
1isouri
1isouri
1isouri
1isouri
1isouri
1isouri
1isouri
1isouri
1isouri
1isouri
1isouri | 02/24/24
0/24
4/24
4/23
/23 | ······································ |
| FEWEST STEALS FEWEST BLKS | 17
4 5 5 5 6 6 0 1 1 1 1 1 1 0 0 0 0 0 0 0 0 0 0 0 | vs C
vs I
at B
vs S
6x -
vs V
vs C
at K
at L
vs S
vs V
vs C
vs F
vs B
vs B
vs B
vs B
vs B
vs B
vs B
vs S
os C
vs B
vs S
vs C
vs B
vs S
os C
vs B
vs S
os C
vs B
vs S
os C
vs B
vs S
os C
vs B
vs B
vs B
vs B
vs B
vs B
vs B
vs B | harlot
ouisvi
exas
aylor
outhee
LAST
lander
fouth
ermor
intucts
SU 01/
South
SU 03/
fouth
SU 03/
fouth
intucts
lander
fouth
fouth
ofstarfor
ordha
lofstra-
leeorgh
intucts
lander
lander
fouth
fouth
su 01/
su 01/
s | 02/18//te 12/0 te 12/0 001/28/.z A&M 0 01/28/.z A&M 0 01/28/.z A&M 0 01/28/.z A&M 0 01/28/.z Carolinit 03/15 Carolinit 03/15 Carolinit 03/15 Carolinit 11/2 Carolinit | 11/21
1/22
1/23
1/33
19/20
1issouri
1/15/20
10/2/2/2/3/21
1/2/2
1/2/2
1/2/2
1/2/2
1/2/2
1/2/2
1/2/2
1/2/2
1/2/2
1/2/2
1/2/2
1/2/2
1/2/2
1/2/2
1/2/2
1/2/2
1/2/2
1/2/2
1/2/2
1/2/2
1/2/2
1/2/2
1/2/2
1/2/2
1/2/2
1/2/2
1/2/2
1/2/2
1/2/2
1/2/2
1/2/2
1/2/2
1/2/2
1/2/2
1/2/2
1/2/2
1/2/2
1/2/2
1/2/2
1/2/2
1/2/2
1/2/2
1/2/2
1/2/2
1/2/2
1/2/2
1/2/2
1/2/2
1/2/2
1/2/2
1/2/2
1/2/2
1/2/2
1/2/2
1/2/2
1/2/2
1/2/2
1/2/2
1/2/2
1/2/2
1/2/2
1/2/2
1/2/2
1/2/2
1/2/2
1/2/2
1/2/2
1/2/2
1/2/2
1/2/2
1/2/2
1/2/2
1/2/2
1/2/2
1/2/2
1/2/2
1/2/2
1/2/2
1/2/2
1/2/2
1/2/2
1/2/2
1/2/2
1/2/2
1/2/2
1/2/2
1/2/2
1/2/2
1/2/2
1/2/2
1/2/2
1/2/2
1/2/2
1/2/2
1/2/2
1/2/2
1/2/2
1/2/2
1/2/2
1/2/2
1/2/2
1/2/2
1/2/2
1/2/2
1/2/2
1/2/2
1/2/2
1/2/2
1/2/2
1/2/2
1/2/2
1/2/2
1/2/2
1/2/2
1/2/2
1/2/2
1/2/2
1/2/2
1/2/2
1/2/2
1/2/2
1/2/2
1/2/2
1/2/2
1/2/2
1/2/2
1/2/2
1/2/2
1/2/2
1/2/2
1/2/2
1/2/2
1/2/2
1/2/2
1/2/2
1/2/2
1/2/2
1/2/2
1/2/2
1/2/2
1/2/2
1/2/2
1/2/2
1/2/2
1/2/2
1/2/2
1/2/2
1/2/2
1/2/2
1/2/2
1/2/2
1/2/2
1/2/2
1/2/2
1/2/2
1/2/2
1/2/2
1/2/2
1/2/2
1/2/2
1/2/2
1/2/2
1/2/2
1/2/2
1/2/2
1/2/2
1/2/2
1/2/2
1/2/2
1/2/2
1/2/2
1/2/2
1/2/2
1/2/2
1/2/2
1/2/2
1/2/2
1/2/2
1/2/2
1/2/2
1/2/2
1/2/2
1/2/2
1/2/2
1/2/2
1/2/2
1/2/2
1/2/2
1/2/2
1/2/2
1/2/2
1/2/2
1/2/2
1/2/2
1/2/2
1/2/2
1/2/2
1/2/2
1/2/2
1/2/2
1/2/2
1/2/2
1/2/2
1/2/2
1/2/2
1/2/2
1/2/2
1/2/2
1/2/2
1/2/2
1/2/2
1/2/2
1/2/2
1/2/2
1/2/2
1/2/2
1/2/2
1/2/2
1/2/2
1/2/2
1/2/2
1/2/2
1/2/2
1/2/2
1/2/2
1/2/2
1/2/2
1/2/2
1/2/2
1/2/2
1/2/2
1/2/2
1/2/2
1/2/2
1/2/2
1/2/2
1/2/2
1/2/2
1/2/2
1/2/2
1/2/2
1/2/2
1/2/2
1/2/2
1/2/2
1/2/2
1/2/2
1/2/2
1/2/2
1/2/2
1/2/2
1/2/2
1/2/2
1/2/2
1/2/2
1/2/2
1/2/2
1/2/2
1/2/2
1/2/2
1/2/2
1/2/2
1/2/2
1/2/2
1/2/2
1/2/2
1/2/2
1/2/2
1/2/2
1/2/2
1/2/2
1/2/2
1/2/2
1/2/2
1/2/2
1/2/2
1/2/2
1/2/2
1/2/2
1/2/2
1/2/2
1/2/2
1/2/2
1/2/2
1/2/2
1/2/2
1/2/2
1/2/2
1/2/2
1/2/2
1/2/2
1/2/2
1/2/2
1/2/2
1/2/2
1/2/2
1/2/2
1/2/2
1/2/2
1/2/2
1/2/2
1/2/2
1/2/2
1/2/2
1/2/2
1/2/2
1/2/2
1/2/2
1/2/2
1/2/2
1/2/2
1/2/2
1/2/2
1/2/2
1/2/2
1/2/2
1/2/2
1/2/2
1/2/2
1/2/2
1/2/2
1/2/2
1/2/2
1/2/2
1/2/2
1/2/2
1/2/2
1/2/2
1/2/2
1/2/2
1/2/2
1/ | 02/24/24
0/24
4/24
4/23
/23 | |
| FEWEST STEALS FEWEST BLKS | 17
4 5 5 5 6 6 0 1 1 1 1 1 1 0 0 0 0 0 0 0 0 0 0 0 | vs C
vs I
at B
vs S
6x -
vs V
vs C
at K
at L
vs S
vs V
vs C
vs E
vs E
vs E
vs E
vs E
vs E
vs E
vs E | harlot
ouisviicexas
aylor
outheermoorincin
entucicessu 01/16
outh
SU 01/16
outh
SU 03/07th
Stanfo
Stanfo
ordha
lofstra-
leorgia
thern
loustin
loustin
enesseeness
ermoorincin
fexas
enesseeness
ermoorincin
fexas
enesseeness
ermoorincin
fexas
enesseeness
ermoorincin
loustin
fexas
enesseeness
ermoorincin
fexas
enesseeness
ermoorincin
fexas
enesseeness
ermoorincin
fexas
enesseeness
ermoorincin
fexas
enesseeness
ermoorincin
fexas
enesseeness
ermoorincin
fexas
enesseeness
ermoorincin
fexas
enesseeness
ermoorincin
fexas
enesseeness
ermoorincin
fexas
enesseeness
ermoorincin
fexas
enesseeness
ermoorincin
fexas
enesseeness
ermoorincin
fexas
enesseeness
ermoorincin
fexas
enesseeness
ermoorincin
fexas
enesseeness
ermoorincin
fexas
enesseeness
ermoorincin
fexas
enesseeness
ermoorincin
fexas
enesseeness
ermoorincin
fexas
enesseeness
ermoorincin
fexas
enesseeness
ermoorincin
fexas
enesseeness
ermoorincin
fexas
enesseeness
ermoorincin
fexas
enesseeness
ermoorincin
fexas
enesseeness
ermoorincin
fexas
enesseeness
ermoorincin
fexas
enesseeness
ermoorincin
fexas
enesseeness
ermoorincin
fexas
enesseeness
ermoorincin
fexas
enesseeness
ermoorincin
fexas
enesseeness
ermoorincin
fexas
enesseeness
ermoorincin
fexas
enesseeness
ermoorincin
fexas
enesseeness
ermoorincin
fexas
enesseeness
ermoorincin
fexas
enesseeness
ermoorincin
fexas
enesseeness
ermoorincin
fexas
enesseeness
ermoorincin
fexas
enesseeness
ermoorincin
enesseeness
ermoorincin
enesseeness
ermoorincin
enesseeness
ermoorincin
enesseeness
ermoorincin
enesseeness
ermoorincin
enesseeness
ermoorincin
enesseeness
ermoorincin
enesseeness
ermoorincin
enesseeness
ermoorincin
enesseeness
ermoorincin
enesseeness
ermoorincin
enesseeness
ermoorincin
enesseeness
ermoorincin
enesseeness
ermoorincin
enesseeness
enesseeness
ermoorincin
enesseeness
enesseeness
enesseeness
enesseeness
enesseeness
enesseenesse
enesse
enesse
enesse
enesse
enesse
enesse
enesse
enesse
enesse
enesse
enesse
enesse
enesse
enesse
enesse
enesse
enesse
enesse
enesse
enesse
enesse
enesse
enesse
enesse
enesse
enesse
enesse | 02/18//t
12/00/18/18/18/18/18/18/18/18/18/18/18/18/18/ | 11/21
1/22
1/23
1/39/20
1/35 out 1
15/20
10 0 1/35 out 1
10 0 1/36 out 1
10 0 0 1/36 out 1
10 0 0 1/36 out 1
10 0 0 0 0 1
10 0 0 0 0 0 0 0 0 0 0 0 0 0 0 0 0 0 0 | 02/24/24
0/24
4/24
4/23
/23 | /24 |
| FEWEST STEALS FEWEST BLKS | 17
4 5
5 5
6 0
1 1 1 1 1 1 1 0
0 0 0 0 0 0 0 0 0 0 0 | vs C vs I vs S G vs V vs C at K at L vs S G vs V vs C vs I vs M vs S G vs M vs C vs I vs C vs C vs I at T vs C vs C vs C vs I at T vs C vs C vs C vs I at T vs C vs | harlot ouisvi rexas aylor outhee LAST anderresouth cermon centucion centucio | 02/18//ste 12/0 102/18/2 12 12/0 101/28/2 12 12 12 12 12 12 12 12 12 12 12 12 12 1 | 11/21
1/22
1/16/24
23
9/20
9/20
18issouri
15/20
na 01/2
9/22
3/21
109/21
109/21
22
22
22
21
1/21
20
1/16/24
20
1/16/24
3
3
3
1/16/24
3
3
3
1/16/24
3
3
3
3
3
3
3
3
1/12/19
3
3
3
3
3
3
3
3
3
3
3
3
3
3
3
3
3
3
3 | 02/24/24
0/24
4/24
4/23
/23 | ' <u>'24</u> |
| FEWEST STEALS FEWEST BLKS | 17
4 5 5 5 6 6 0 1 1 1 1 1 1 0 0 0 0 0 0 0 0 0 0 0 | vs C vs I vs S vs C vs S S S vs S S S vs S S v | harlot ouisvir (exas aylor outher LAST) ander horizonth outher LAST) outh outher horizonth | 02/18/is 12/02/18/is 12/18/is 18/18/is | 11/21
1/22
1/23
1/39/20
1/35 out 1
15/20
10 0 1/35 out 1
10 0 1/36 out 1
10 0 0 1/36 out 1
10 0 0 1/36 out 1
10 0 0 0 0 1
10 0 0 0 0 0 0 0 0 0 0 0 0 0 0 0 0 0 0 | 02/24/24
0/24
4/24
4/23
/23
arolina 01/20/ | <u>'24</u> |



MUSSELMAN MILESTONE COLLEGIATE WINS

OVERALL

| 1 | 11/13/15 | vs Coastal Carolina (Honolulu, Hawaii) | 73-56 |
|-----|----------|--|--------|
| 100 | 01/24/19 | Colorado State (Reno, Nev.) | 100-60 |
| 200 | 02/07/23 | at Kentucky (Lexington, Ky.) | 88-73 |

AT ARKANSAS

| 1 | 11/05/19 | Rice (Fayetteville, Ark.) | 91-43 |
|-----|----------|----------------------------------|-------|
| 50 | 11/23/21 | vs Cincinnati (Kansas City, Mo.) | 73-67 |
| 100 | 11/29/23 | vs #7 Duke (Fayetteville, Ark.) | 80-75 |

MUSSELMAN PLAYERS OF NOTE

CODY MARTIN

NEVADA

- Charlotte Hornets (Free Agent) 2019-pres.
- 2x All-Mountain West (2018 and 2019)

CALEB MARTIN

NEVADA

- · Hornets (2019 2nd Rd / 36th pick) · Heat 2021-pres.
- 2x First Team All-America (2018 and 2019)

JORDAN CAROLINE

NEVADA

- 3x First Team All-Mountain West (2018 and 2019)
- **CAM OLIVER**

Rockets (2021 Free Agent)

NEVADA

NEVADA

ARKANSAS

ARKANSAS

 Led Australian NBL in rebounding in 2020 **JALEN HARRIS**

• Toronto Raptors (2nd Rd / 59th pick) • 2020

ISAIAH JOE

• 76ers (2nd Rd • 49th pick) 2020-22: Thunder 2022-pres. **MASON JONES** ARKANSAS

- Rockets, 76ers, Lakers & Kings (2021 Free Agent)
- · 2020 All-American & 2020 SEC Player of the Year

MOSES MOODY

- Golden State Warriors (1st Rd •14th pick) 2021
- 1st "one-and-done" in Arkansas history
- 2021 All-American & 2021 SEC Freshman of the Year

JD NOTAE

- 2021 6th Man of the Year Bleacher Report's National & SEC
- · 2022 All-American and consensus 1st team All-SEC

STANLEY UMUDE

ARKANSAS

ARKANSAS

ARKANSAS

ARKANSAS

ARKANSAS

Away:

Neutral

- Detroit Pistons (2023 free agent) **JAYLIN WILLIAMS**
- OKC Thunder (2nd Rd 34th pick)

1st team All-SEC / Defensive All-SEC

ANTHONY BLACK ARKANSAS

- Orlando Magic (1st Rd 6th pick)
- · 2nd team All-SEC / SEC All-Freshman Team

NICK SMITH JR.

· Charlotte Hornets (1st Rd · 27th pick)

JORDAN WALSH

· Boston Celtics (2nd Rd · 38th pick)

RICKY COUNCIL IV

- · Philadelphia 76ers (free agent)
- 2nd team All-SEC

IN HIS FIRST EIGHT YEARS AS A **COLLEGIATE HEAD COACH**

- » Twice led the NCAA in FT Made (2016 & 2022)
- Led the NCAA in FT Attempts (2022)
- Led the NCAA in 3-pt FG Pct Defense (2020)
- Ranked 1st (4x) or 2nd (3x) seven times in the league in FT Made
- Ranked 1st (5x) or 2nd (2x) seven times in the league in FT Attempts
- 8x Ranked among NCAA top 25 in FT Atts AND 7x in FT Made 4x - Led the league in Scoring Margin
- (2017, '18, '19, '21) 4x - Led the league in Fewest Turnovers
- (2017, '18, '19, '20) 3x - Led the league in Overall W-L Percentage
- (2017, '18, '19) 3x - Led the league in Assist-To-TO Ratio (2017, '18, '19)
- » 3x In NCAA top 20 in 3PTFG% Defense (2017, '18, '20)

OTHER TEAM HIGHLIGHTS

- 2nd in the NCAA in Total Rebounds (2016)
- 2nd in the NCAA in Free Throws Made (2021)
- » 4th in the NCAA in Rebound Margin (2016)
- » 4th in the NCAA in Fewest TO Per Gm (2018)

- 4 All-Americans
- » 21 All-Conference Honors

Scoring Below 50 Points:

- » 3 Conference Newcomers of the Year
- 3 Conference 6th Man Award
- 2 Conference Players of the Year

» 1 Conference Defensive Player of the Year

0-0

.1-1 at Arkansas

0-0 at Arkansas

Away:

Neutral:

2nd in the NCAA in Assist-To-TO Ratio (2018)

- 3rd in the NCAA in Total Blocked Shots (2016)

PLAYER HIGHLIGHTS

- No Players in the NBA in 8 yrs as college coach
 Ax Players led his league in 3-PT FG Made
- 3x Player led his league in points scored
- (Caleb Martin 2x, Mason Jones. Moses Moody, JD Notae)
- 7 All-Defensive Team Honors

- » 2 Conference Freshman of the Year

MUSSELMAN RECORD • POINTS SCORED

| | UW DU PUIILS. | 0-0 |
|---------------------------------|-----------------|------------------------------------|
| - At Arkansas | S | 0-0
0-0 at Arkansas |
| Home: | 0-0 | 0-0 at Arkansas |
| Away: | 0-0 | 0-0 at Arkansas |
| Neutral: | 0-0 | 0-0 at Arkansas |
| Scoring 50- | 59 Points: | 1-16 |
| - At Arkansas | s: | 1-8 |
| Home: | 0-3 | 0-2 at Arkansas |
| Away: | 0-11 | 0-6 at Arkansas |
| Neutral: | 1-2 | 1-0 at Arkansas |
| Scoring 60- | 69 Points: | 25-31 |
| | | 18-20 |
| Home: | 14-8 | 11-6 at Arkansas |
| Away: | 6-14 | 4-8 at Arkansas |
| Neutral: | 5-9 | 4-8 at Arkansas
2-6 at Arkansas |
| Scoring 70- | 79 Points: | 78-30 |
| - At Arkansas | 5 | 40-19 |
| Home: | 43-7 | 24-5 at Arkansas |
| Away: | 16-15 | 4-9 at Arkansas |
| | | 15-5 at Arkansas |
| Scoring 80- | 89 Points: | 72-10 |
| - At Arkansas | S | 30-8 |
| Home: | 44-1 | 21-1 at Arkansas |
| Away: | 17-6 | 5-5 at Arkansas |
| | | 4-2 at Arkansas |
| | 99 Points: | 32-1 |
| At Arkansas | 5 | 17-0 |
| Home: | 20-0 | 12-0 at Arkansas |
| | | 4-0 at Arkansas |
| | | 1-0 at Arkansas |
| Scoring 100 | or More Points: | 12-2 |
| - At Arkansas | 5 | |
| Home: | 8-0 | 3-0 at Arkansas |
| | | |

.3-2.

1-0..

BEST WINNING PERCENTAGE

active NCAA Division I head coaches (min 5 vrs • Division I wins - Thru 2023-24

| (IIIIII o yra biviaidii i iii | iio iiiiu Et | LU LT | |
|-------------------------------|---|--|---|
| Mark Few, Gonzaga | 715-143 | .833 | 25 yrs |
| Bill Self, Kansas | 795-248 | .762 | 31 yrs |
| John Calipari, Kentucky | 813-261 | .757 | 32 yrs |
| Brian Dutcher, San Diego St. | 177-58 | .753 | 7 yrs |
| Darian DeVries, Drake | 150-55 | .732 | 6 yrs |
| Chris Jans, Mississippi State | 185-71 | .723 | 8 yrs |
| Tony Bennett, Virginia | 433-169 | .719 | 18 yrs |
| Thad Matta, Butler | 471-187 | .716 | 19 yrs |
| Bruce Pearle, Auburn | 662-264 | .715 | 29 yrs |
| Randy Bennett, Saint Mary's | 533-216 | .712 | 23 yrs |
| Rick Pitino, St. John's | 731-303 | .707 | 36 yrs |
| Tom Izzo, Michigan State | 707-295 | .706 | 29 yrs |
| ERIC MUSSELMAN, ARKANSAS | 221-93 | .704 | 9 yrs |
| Grant McCasland, Texas Tech | 234-100 | .701 | 10 yrs |
| Chris Beard, Ole Miss | 257-110 | .700 | 12 yrs |
| | Mark Few, Gonzaga Bill Self, Kansas John Calipari, Kentucky Brian Dutcher, San Diego St. Darian DeVries, Drake Chris Jans, Mississippi State Tony Bennett, Virginia Thad Matta, Butler Bruce Pearle, Auburn Randy Bennett, Saint Mary's Rick Pitino, St. John's Tom Izzo, Michigan State ERIC MUSSELMAN, ARKANSAS Grant McCasland, Texas Tech | Mark Few, Gonzaga 715-143 Bill Self, Kansas 795-248 John Calipari, Kentucky 813-261 Brian Dutcher, San Diego St. 177-58 Darian DeVries, Drake 150-55 Chris Jans, Mississippi State 185-71 Tony Bennett, Virginia 433-169 Thad Matta, Butler 471-187 Bruce Pearle, Auburn 662-264 Randy Bennett, Saint Mary's 533-216 Rick Pitino, St. John's 731-303 Tom Izzo, Michigan State ERIC MUSSELMAN, ARKANSAS Grant McCasland, Texas Tech 234-100 | Mark Few, Gonzaga 715-143 .833 Bill Self, Kansas 795-248 .762 John Calipari, Kentucky 813-261 .757 Brian Dutcher, San Diego St. 177-58 .753 Darian DeVries, Drake 150-55 .732 Chris Jans, Mississippi State 185-71 .723 Tony Bennett, Virginia 433-169 .719 Thad Matta, Butler 471-187 .716 Bruce Pearle, Auburn 662-264 .715 Randy Bennett, Saint Mary's 533-216 .712 Rick Pitino, St. John's 731-303 .707 Tom Izzo, Michigan State 707-295 .706 ERIC MUSSELMAN, ARKANSAS 221-93 .704 Grant McCasland, Texas Tech 234-100 .701 |



MUSSELMAN RECORD • POINTS ALLO

| Opponent So | cores Below 50 Points: | 12-0 |
|---------------------------------|-------------------------|------------------|
| - At Arkansas | ••••• | 10-0 |
| | 10-0 | |
| | 1-0 | |
| Neutral: | 1-0 | 1-0 at Arkansas |
| Opponent So | cores 50-59 Points: | 40-1 |
| At Arkansas | ••••• | 22-0 |
| Home: | 28-1 | 17-0 at Arkansas |
| Away: | 9-0 | 3-0 at Arkansas |
| Neutral: | 3-0 | 2-0 at Arkansas |
| Opponent So | cores 60-69 Points: | 78-12 |
| At Arkansas | ••••• | 34-6 |
| Home: | 47-1 | 22-1 at Arkansas |
| Away: | 13-6 | 2-4 at Arkansas |
| Neutral: | 18-5 | 10-1 at Arkansas |
| Opponent So | cores 70-79 Points: | 66-32 |
| At Arkansas | 35-9 | 34-22 |
| Home: | 35-9 | 18-8 at Arkansas |
| | 18-18 | |
| Neutral: | 13-5 | 8-3 at Arkansas |
| Opponent So | cores 80-89 Points: | 22-30 |
| At Arkansas | ••••• | 9-20 |
| | 9-7 | |
| | 9-14 | |
| Neutral: | 4-9 | 1-8 at Arkansas |
| Opponent So | cores 90-99 Points: | 3-12 |
| At Arkansas | ••••• | 2-9 |
| Home: | 3-3 | 2-1 at Arkansas |
| | 0-7 | |
| Neutral: | 0-2 | 0-1 at Arkansas |
| Opponent So | ores 100 or More Points | s: 1-3 |
| At Arkansas | ••••• | 0-1 |
| Home: | 0-0 | 0-0 at Arkansas |
| | | |

.0-1 at Arkansas



FULL BIO/STATS

DIO/ OTATO

Including 2023-24, has TWO years of collegiate eligibility ... Graduated from Temple (Summer '23) - Adult & Organizational Development ... Pursuing a second undergraduate degree from Arkansas in Food, Health & Nutrition ... Born on June 24, 2000, in Hillside, N.J. ... Son of Gary & Daniella Battle ... Brother: Tyus played at Syracuse. Sister: GiGi

| IN THE RANKINGS | No. | SEC | NCAA |
|-----------------|------|------|------|
| FT Made | 186 | 2nd | 17th |
| FT Att | 213 | 2nd | 33rd |
| FT% | .873 | 5th | 45th |
| Points | 14.8 | 16th | |

| CAREER DOUBLE-D | OUBLES | (3) |
|-----------------------------|--------|--------|
| SOPHOMORE (at Temple) | | (3) |
| 01/26/21 • TULSA | 22 pts | 11 reb |
| 02/21/21 • SOUTH FLORIDA | 32 pts | 10 reb |
| 03/11/21 • vs South Florida | 18 pts | 10 reb |

- NAMED THE SEC PLAYER OF THE WEEK (FEB. 26) ... Helped the Razorbacks go 2-0 thanks. Battle had a
 career-high 42-point performance versus Missouri and scored 15 points in the win at Texas A&M. For
 the week, Battle averaged 28.5 points, 5.0 rebounds and was 23-of-24 from the free throw line.
- 7th on the UA single-season list for FT made at 186 ... IN SEC GAMES, his 96 FT makes ranks 3rd in UA history and his 88.9 FT% is 6th
- Led the team in scoring a team-best 14 times
- In 13 starts, scored double-figures 11 times, including 9-straight to end the season (Last 9, averaged 26.7 pts and was 100-of-109 (91.7%) at the line)

2023-24 HIGHLIGHTS

- ALCORN: Led the team in scoring with 21 points (5-of-9 FG 3-of-6 3PT 8-of-9 FT) and tied for the team lead at +23.
- GWU: Once again, led the team in scoring with 21 points (5-of-9 FG 3-of-4 3PT 8-of-10 FT).
- MEMPHIS: Led the team with 21 points, making 3-of-4 3-pointers and going 8-of-11 at the line.
- DUKE: Led the team with 21 points ... Added five rebounds and five assists ... Scored 15 of his 21 in the second half including 13 during a 16-3 run.
- FURMAN: Reached 1,000 career points, making his first shot attempt a 3-pointer at 16:07 in the first half ... Led the team in scoring with a season-high 25 points, making season highs in FG (7) and 3's (4) ... Scored 20 in the second half (5-of-8 FG; 3-of-5 3PT; 7-of-8 FT).
- OKLAHOMA: Led the team with 13 points, going 8-of-8 from the free throw line.
- ACU: Scored 18 points ... Had 14 second-half points, making 3-of-4 from deep, as Arkansas erased a seven-point halftime deficit ... Was +17 for the game.
- @ OLE MISS: Led the team with 11 points and tied for the team lead with four rebounds ... Added two assists.
- @ MISS STATE: Scored an SEC best 18 points, going 7-of-13 from the field and 4-of-6 at the line ... The 7 field goals made and 13 attempts not only were SEC bests, but tied his overall season bests as well ... Played 34:09.
- SEC PLAYER OF THE WEEK: averaged 28.5 points, 5.0 rebounds and was 23-of-24 from the free throw line ... @ TEXAS A&M: Was just 3-of-15 from the field but scored 15 points, going 9-of-10 at the line ... The 9 makes were a then season-high and the 10 attempts were a then SEC best ... Added two steals, tying a season high, and played a season-high 35:12 minutes ... Scored 10 of his 15 points in the first half ... Went 5-of-6 at the line inside the final 1:15 to secure the win ... MIZZOU: Scored a career-high 42 points (the most by an SEC player this season, 2nd-most my a Hog in an SEC game and seventh-most by a Razorback all time ... Was 14-of-14 at the free throw line, the best effort in a league game ever by a Razorback ... Set career highs with 11 field goals made, 14 free throws made and 14 free throws attempted while tying a career-high with six 3-pointers made ... In the second half, scored 19 in a 24-10 run to put the Hogs up 11. In the run, he had back-to-back 3's to turn a 1-point Arkansas lead into a 7-point lead and capped the run with a 4-point play.
- VANDY: Led the team in points (36), rebounds (6), assists (3) and steals (3) ... Went 9-of-17 from the field and 4-of-10 from 3-point ... For the second-straight
 game hit a then career-high 14 free throws (on career-high 17 attempts) and with six rebounds ... Added a season-high three steals and tied an SEC high with
 three assists ... Played all 20 minutes of the second half, scoring 21 points (6-10 FG, 4-7 3PT, 5-5 FT) with all three of his assists ... With Arkansas down 16 with 5:54
 left, scored 11 in a 27-13 run to trim the deficit to one.
- @ KENTUCKY: Led the team in points (34) and rebounds (8) ... Had career highs for free throws made (17) and attempts (18) ... The eight boards were a season high and he played a then season-high 39:21.
- LSU: Led the team with 29 points 19 in the second half with a career-high three bocked shots
- @ ALABAMA: Led the team in both points (22) and rebounds (7) ... Was 11-of-11 at the line.
- vs VANDY: Scored a team-best 24 points (13-of-14 FT) with six rebounds .. Tied for team-high honors with three assists and two steals ... Had 21 of his 24 points after halftime ... Scored 14 points in the second half and seven of the team's 12 points in overtime, including a layup with 18 seconds left to seal the win ... Played a career-high 40:24.

MUALIE DATTLE 2022-24 GAME STATS

• vs SOUTH CAROLINA: Led the team in both points (20) and rebounds (7) ... Played all 40 minutes.

| | | | | | HAL | <u>.IF B</u> | ATT | 13 | <u> 2025</u> | <u> -24</u> | GA | ME S | <u> 1/1</u> | [5] | | | | | | | | | | |
|--------------------|----------|----|-----|-----|-----|--------------|-----|-----|--------------|-------------|------|-------|-------------|-----|-----|-----|------|------|-----|-----|-----|-----|-----|------|
| Opponent | Date | GS | Min | FG | FGA | Pct | 3FG | 3A | Pct | FT | FTA | Pct | 0 | D | | Avg | PF | F0 | A | TO | Blk | Stl | Pts | Avg |
| ALCORN | 11/06/23 | | 19 | 5 | 9 | .556 | 3 | 6 | .500 | 8 | 9 | .889 | 1 | 2 | 3 | 3.0 | 3 | 0 | 2 | 3 | 0 | 0 | 21 | 21.0 |
| GARDNER-WEBB | 11/10/23 | | 25 | 5 | 9 | .556 | 3 | 4 | .750 | 8 | 10 | .800 | 0 | 4 | | 3.5 | 1 | 0 | 1 | 0 | 0 | 0 | 21 | 21.0 |
| OLD DOMINION | 11/13/23 | | 20 | 3 | 6 | .500 | 2 | 3 | .667 | 5 | 6 | .833 | 0 | 2 | 2 | 3.0 | 2 | 0 | 1 | 1 | 0 | 0 | 13 | 18.3 |
| UNC GREENSBORO | 11/17/23 | | 34 | 2 | 10 | .200 | 1 | 6 | .167 | 6 | 8 | .750 | 0 | 6 | 6 | 3.8 | 3 | 0 | 2 | 2 | 0 | 0 | 11 | 16.5 |
| vs Stanford | 11/22/23 | | 31 | 2 | 11 | .182 | 1 | 4 | .250 | 4 | 4 | 1.000 | 0 | 1 | | 3.2 | 5 | 1 | 0 | 1 | 0 | 1 | 9 | 15.0 |
| vs Memphis | 11/23/23 | | 30 | 5 | 8 | .625 | 3 | 4 | .750 | 8 | 11 | .727 | 0 | 2 | 2 | 3.0 | 5 | 1 | 0 | 4 | 0 | 1 | 21 | 16.0 |
| vs North Carolina | 11/24/23 | | 18 | 3 | 7 | .429 | 0 | 3 | .000 | 3 | 3 | 1.000 | 0 | 4 | 4 | 3.1 | 4 | 0 | 1 | 1 | 0 | 0 | 9 | 15.0 |
| DUKE | 11/29/23 | | 31 | 5 | 13 | .385 | 3 | 8 | .375 | 8 | 11 | .727 | 0 | 5 | 5 | 3.4 | 4 | 0 | 5 | 2 | 0 | 0 | 21 | 15.8 |
| FURMAN | 12/04/23 | | 24 | 7 | 11 | .636 | 4 | 7 | .571 | 7 | 8 | .875 | 0 | - 1 | 1 | 3.1 | 3 | 0 | 1 | 0 | 0 | 1 | 25 | 16.8 |
| vs Oklahoma | 12/09/23 | | 28 | 2 | 10 | .200 | 1 | 4 | .250 | 8 | 8 | 1.000 | 0 | 2 | | 3.0 | 1 | 0 | 1 | 2 | 0 | 1 | 13 | 16.4 |
| vs Lipscomb | 12/16/23 | | 11 | 1 | 5 | .200 | 0 | 2 | .000 | 0 | 0 | .000 | 0 | 2 | | 2.9 | 2 | 0 | 0 | - 1 | 0 | 0 | 2 | 15.1 |
| ABILENE CHRISTIAN | 12/21/23 | | 27 | 5 | 8 | .625 | 3 | 4 | .750 | 5 | 6 | .833 | 0 | 4 | | 3.0 | 3 | 0 | 0 | 3 | 0 | 1 | 18 | 15.3 |
| UNCW | 12/30/23 | | 7 | 0 | 5 | .000 | 0 | 2 | .000 | 2 | 2 | 1.000 | 0 | _1 | | 2.8 | 0 | 0 | 1 | 0 | 0 | 1 | 2 | 14.3 |
| AUBURN | 01/06/24 | | 17 | 1 | 4 | .250 | 0 | 1_ | .000 | 2 | 4 | .500 | 0 | 2 | | 2.8 | | 0 | 0 | 1_ | 1 | 0 | 4 | 13.6 |
| at Georgia | 01/10/24 | | 24 | 1 | 8 | .125 | 1 | 4 | .250 | 0 | 0 | .000 | 0 | 1 | | 2.7 | 3 | 0 | 3 | 1 | 0 | 1 | 3 | 12.9 |
| at Florida | 01/13/24 | | 2 | 0 | 2 | .000 | 0 | 1 | .000 | 0 | 0 | .000 | 0 | _1 | _1_ | 2.6 | 1 | 0 | 0 | 0 | 0 | 0 | 0 | 12.1 |
| TEXAS A&M | 01/16/24 | | DNP | | | | | | | | | | | | | | | | | | | | | |
| SOUTH CAROLINA | 01/20/24 | | 5 | 1 | 3 | .333 | 1 | 2 | .500 | 0 | 0 | .000 | 0 | 0 | | 2.4 | 0 | 0 | 0 | 0 | 0 | 0 | 3 | 11.5 |
| at Ole Miss | 01/24/24 | * | 27 | 2 | 9 | .222 | 1 | 5 | .200 | 6 | 7 | .857 | 1 | 3 | | 2.5 | | 0 | 2 | _1 | 1 | 0 | 11 | 11.5 |
| KENTUCKY | 01/27/24 | * | 34 | 3 | 10 | .300 | 2 | 6 | .333 | 3 | 4 | .750 | 1 | 4 | | 2.6 | 2 | | 2 | 1_ | 1 | 1 | 11 | 11.5 |
| at Missouri | 01/31/24 | * | 15 | 2 | 6 | .333 | 2 | 2 | 1.000 | 0 | 0 | .000 | 0 | 3 | | 2.7 | 3 | 0 | 2 | 1_ | 0 | 2 | 6 | 11.2 |
| at LSU | 02/03/24 | * | 9 | 0 | 3 | .000 | 0 | 2 | .000 | 0 | 0 | .000 | 0 | _1 | | 2.6 | | 0 | 0 | 0 | 0 | 1 | 0 | 10.7 |
| GEORGIA | 02/10/24 | | 3 | 0 | 1_ | .000 | 0 | 1_ | .000 | 0 | 0 | .000 | 0 | 0 | | 2.5 | | 0 | 0 | 0 | 0 | 0 | 0 | 10.2 |
| TENNESSEE | 02/14/24 | | 15 | 2 | 5 | .400 | 1 | 3 | .333 | 3 | 3 | 1.000 | 0 | 1_ | | 2.4 | 2 | | 1 | 0 | 0 | 2 | 8 | 10.1 |
| at Mississippi St. | 02/17/24 | * | 34 | 7 | 13 | .538 | 0 | 4 | .000 | 4 | 6 | .667 | 0 | 2 | | 2.4 | 5 | 1 | 2 | 0 | 0 | 0 | 18 | 10.4 |
| at Texas A&M | 02/20/24 | * | 35 | 3 | 15 | .200 | 0 | 3 | .000 | 9 | 10 | .900 | 1 | 3 | | 2.4 | | 0 | 2 | 1_ | 0 | 2 | 15 | 10.6 |
| MISSOURI | 02/24/24 | * | 38 | 11 | 15 | .733 | 6 | 10 | .600 | 14 | 14 | 1.000 | 0 | 6 | | 2.6 | | 0 | 1 | 0 | 0 | 1 | 42 | 11.8 |
| VANDERBILT | 02/27/24 | * | 39 | 9 | 17 | .529 | 4 | 10 | .400 | 14 | 17 | .824 | 1 | 5 | | 2.7 | | 0 | 3 | 6 | 0 | 3 | 36 | 12.7 |
| at Kentucky | 03/02/24 | * | 39 | 8 | 16 | .500 | 1 | 4 | .250 | 17 | 18 | .944 | 2 | 6 | | 2.9 | 4 | | 1_ | 0 | 0 | 2 | 34 | 13.5 |
| LSU | 03/06/24 | * | 34 | 7 | 14 | .500 | 2 | 6 | .333 | 13 | 14 | .929 | 0 | 4 | 4 | 2.9 | | 0 | 2 | 3 | 3 | 1 | 29 | 14.0 |
| at Alabama | 03/09/24 | * | 37 | 5 | 16 | .313 | 1 | 6 | .167 | 11 | 11 | 1.000 | 0 | 7 | 7 | 3.1 | 2 | 0 | 1 | 6 | _1 | 1 | 22 | 14.3 |
| vs Vanderbilt | 03/13/24 | * | 40 | 5 | 12 | .417 | 1 | 5 | .200 | 13 | 14 | .929 | 1 | 5 | | 3.2 | 1 | 0 | 3 | 4 | 0 | 2 | 24 | 14.6 |
| vs South Carolina | 03/14/24 | * | 40 | 7 | 12 | .583 | 1 | 4 | .250 | 5 | 5 | 1.000 | 0 | 7 | | 3.3 | | 0 | 2 | 3 | _1 | 1 | 20 | 14.8 |
| Totals | | 13 | 792 | 119 | 293 | .406 | 48 | 136 | .353 | 186 | 213 | .873 | 8 | 97 | 105 | 3.3 | 73 | 3 | 42 | 48 | 8 | 26 | 472 | 14.8 |
| | | | | | | | | | 771 | | - 07 | A 4 3 | FA | ΑĐ | 44. | - 2 | 3.43 | r.i. | Tec | | | | | |



| POINT | 5 | |
|---------|---------|-------------------------------|
| Season: | 42 | vs Missouri (02/24/24) |
| Career: | 42 | vs Missouri (02/24/24) |
| SEC: | 42 | vs Missouri (02/24/24) |
| FG MA | DE | |
| Season: | 11 | vs Missouri (02/24/24) |
| Career: | 11 | vs Missouri (02/24/24) |
| SEC: | 11 | vs Missouri (02/24/24) |
| FG AT | TEMPT | |
| Season: | 16 | at Kentucky (03/02/24) |
| Career: | 22 | vs South Florida (02/21/21) |
| SEC: | 16 | at Kentucky (03/02/24) |
| 3-POI | NT FG | MADE |
| Season: | 6 | vs Missouri (02/24/24) |
| Career: | 6 (2x) | LAST vs Missouri (02/24/24) |
| SEC: | 6 | vs Missouri (02/24/24) |
| 3-PT I | FG AT1 | TEMPTS |
| Season: | 10 (2x) | LAST vs Vanderbilt (02/27/24) |
| Career: | 14 | at Tulsa (01/10/23) |
| SEC: | 10 (2x) | LAST vs Vanderbilt (02/27/24) |
| FT MA | DE | |
| Season: | 17 | at Kentucky (03/02/24) |
| Career: | 17 | at Kentucky (03/02/24) |
| SEC: | 17 | at Kentucky (03/02/24) |
| FT AT | TEMPT | TED |
| Season: | 18 | at Kentucky (03/02/24) |
| Career: | 18 | at Kentucky (03/02/24) |
| SEC: | 18 | at Kentucky (03/02/24) |
| | | |

BATTLE'S PERSONAL BESTS

POINTS

| ASSIS | TS | |
|---------|--------|-------------------------------|
| Season: | 5 | vs Duke (11/29/23) |
| Career: | 6 | vs UMES (12/20/22) |
| SEC: | 3 (2x) | LAST vs Vanderbilt (02/27/24) |
| STEAL | .S | |
| Season: | 3 (2x) | LAST at Kentucky (03/02/24) |
| Career: | 4 (2x) | LAST vs UMES (12/20/22) |

3 (2x) LAST at Kentucky (03/02/24)

at Kentucky (03/02/24) vs Tulsa (01/26/21)

at Kentucky (03/02/24)

REBOUNDS

Season: 8
Career: 11

| RFOCE | KED | SHOTS |
|---------|-----|-------------------|
| Season: | 3 | vs LSU (03/06/24) |
| Career: | 3 | vs LSU (03/06/24) |
| SEC: | 3 | vs LSU (03/06/24) |

| MINUT | TES . | |
|---------|-------|--------------------------|
| Season: | 40.24 | vs Vanderbilt (03/13/24) |
| Career: | 40:24 | vs Vanderbilt 03/13/24) |
| SEC: | 39:21 | at Kentucky (03/02/24) |

| | | | | | | | | - 11 | <i>1</i> .1711 | 7.1 | 770.1 | | CIL.III | SILUS | | | | | | | | | | | |
|------------------|-----|----|------|------|-----|-----|------|------|----------------|------|-------|-----|---------|-------|-----|-----|-----|-----|----|-----|-----|-----|-----|------|------|
| Year | GP | GS | Min | Avg | FG | FGA | Pct | 3FG | 3FGA | Pct | FT | FTA | Pct | 0ff | Def | Tot | Avg | PF | F0 | Ast | TO | Blk | Stl | Pts | Avg |
| 2019-20 (Butler) | 24 | 0 | 262 | 10.9 | 25 | 75 | .333 | 13 | 43 | .302 | 9 | 14 | .643 | 0 | 25 | 25 | 1.0 | 32 | 0 | 13 | 18 | 0 | 10 | 72 | 3.0 |
| 2020-21 (Temple) | 11 | 4 | 346 | 31.5 | 51 | 146 | .349 | 23 | 73 | .315 | 40 | 50 | .800 | 8 | 62 | 70 | 6.4 | 34 | 0 | 26 | 30 | 2 | 4 | 165 | 15.0 |
| 2021-22 (Temple) | * 7 | 7 | 223 | 31.9 | 50 | 93 | .538 | 21 | 43 | .488 | 29 | 36 | .806 | 3 | 24 | 27 | 3.9 | 16 | 0 | 7 | 15 | 0 | 3 | 150 | 21.4 |
| 2022-23 (Temple) | 27 | 8 | 869 | 32.2 | 155 | 378 | .410 | 77 | 220 | .350 | 97 | 108 | .898 | 8 | 88 | 96 | 3.6 | 53 | 0 | 49 | 62 | 3 | 26 | 484 | 17.9 |
| 2023-24 (ARK) | 32 | 13 | 792 | 24.8 | 119 | 293 | .406 | 48 | 136 | .353 | 186 | 213 | .873 | 8 | 97 | 105 | 3.3 | 73 | 3 | 42 | 48 | 8 | 26 | 472 | 14.8 |
| TOTAL | 101 | 32 | 2492 | 24.7 | 400 | 985 | .406 | 182 | 515 | .353 | 361 | 421 | .857 | 27 | 296 | 323 | 3.2 | 208 | 3 | 137 | 203 | 13 | 69 | 1343 | 13.3 |

G • 6-1 • 150 • So. (3) || Flint, Mich. (PHHoenix (Arz.) Prep / Washington)

Is a walkon for the 2023-24 season ... Has THREE years of collegiate eligibility remaining including this year ... Major: Communications ... Born on Feb. 23, 2003, in Beecher, Mich. ... Son of Keyon Menifield Sr. and Shamere Lundy • Brother: Keyonta. Sisters: Diondra and Serenity

- Missed the first 10 games ... Granted a waiver by the NCAA and became eligible to play starting the Dec. 16 game versus Lipscomb.
- SEC PLAYER OF THE WEEK (Jan. 1) scored a career-high 32 points in the win over UNCW.

2023-24 HIGHLIGHTS

- LIPSCOMB: Made his debut in a Razorback uniform at 11:46 in the first half ... Scored his first basket on an offensive put-back at 4:06 ... Added three rebounds and two assists with zero turnovers.
- ACU: Had 11 points and six rebounds ... Played all 20 minutes of the second half when he scored 11 points and had five rebounds to help Arkansas erase a seven-point halftime deficit ... Led the team with a +21 for the game.
- UNCW: Scored a career-high 32 points with five assists and four rebounds to be named SEC PLAYER OF THE WEEK ... Was 8-of-14 from the field (3-of-7 3PT) and with career-high in free throws made and attempts (13-of-17) ... 1 of 2 Razorbacks to have a plus/minus in double-digits at +17 in the 6-point win ... Scored 17 first-half points (5-of-7 FG • 2-of-3 3PT • 5-of-8 FT)..
- AUBURN: For the second straight game, led the team in scoring with 14 points while tying a career-high with four 3's made ... Added a team-high four assists.
- TEXAS A&M: Had two steals and a tied his career high with two blocked shots.
- @ MIZZOU: Scored 16 points, going 6-of-6 at the line, with three assists.
- GEORGIA: Tied for the team lead with 15 points and added four rebounds ... Scored 11 of his 15 in the second half ... Also tied for team lead with a +8.

| | | | 1 | 11 N | 1471 | 4144 | <u>, , , , , , , , , , , , , , , , , , , </u> | JR. 2 | <u>U25</u> | 24 | UAL | ME S | 1/:1 | ы | | | | | | | | | |
|--------------------|----------|---------|----|------|------|------|---|-------|------------|-----|-------|------|------|-----|-----|----|----|----|----|-----|-----|-----|------|
| Opponent | Date | GS Min | FG | FGA | Pct | 3FG | 3A | Pct | FT | FTA | Pct | 0 | D | Tot | Avg | PF | F0 | A | TO | Blk | StI | Pts | Avg |
| ALCORN | 11/06/23 | | | | | | | | | | | | | | | | | | | | | | |
| GARDNER-WEBB | 11/10/23 | | | | | | | | | | | | | | | | | | | | | | |
| OLD DOMINION | 11/13/23 | | | | | | | | | | | | | | | | | | | | | | |
| UNC GREENSBORO | 11/17/23 | | | | | | | | | | | | | | | | | | | | | | |
| vs Stanford | 11/22/23 | | | | | | | | | | | | | | | | | | | | | | |
| vs Memphis | 11/23/23 | | | | | | | | | | | | | | | | | | | | | | |
| vs North Carolina | 11/24/23 | | | | | | | | | | | | | | | | | | | | | | |
| DUKE | 11/29/23 | | | | | | | | | | | | | | | | | | | | | | |
| FURMAN | 12/04/23 | | | | | | | | | | | | | | | | | | | | | | |
| vs Oklahoma | 12/09/23 | | | | | | | | | | | | | | | | | | | | | | |
| vs Lipscomb | 12/16/23 | 19 | 1 | 3 | .333 | 0 | 1 | .000 | 0 | 0 | .000 | 1 | 2 | 3 | 3.0 | 3 | 0 | 2 | 0 | 0 | 0 | 2 | 2.0 |
| ABILÉNE CHRISTIAN | 12/21/23 | 28 | 4 | 8 | .500 | 0 | 3 | .000 | 3 | 4 | .750 | 1 | 5 | 6 | 4.5 | 1 | 0 | 2 | 4 | 0 | 0 | 11 | 6.5 |
| UNCW | 12/30/23 | * 35 | 8 | 14 | .571 | 3 | 7 | .429 | 13 | 17 | .765 | 1 | 3 | 4 | 4.3 | 0 | 0 | 5 | 3 | 0 | 0 | 32 | 15.0 |
| AUBURN | 01/06/24 | * 32 | 5 | 15 | .333 | 4 | 9 | .444 | 0 | 3 | .000 | 0 | 3 | 3 | 4.0 | 0 | 0 | 4 | 2 | 0 | 1 | 14 | 14.8 |
| at Georgia | 01/10/24 | * 15 | 0 | 5 | .000 | 0 | 2 | .000 | 0 | 0 | .000 | 0 | 0 | 0 | 3.2 | 1 | 0 | 1 | 1 | 0 | 1 | 0 | 11.8 |
| at Florida | 01/13/24 | 3 | 0 | 1 | .000 | 0 | 0 | .000 | 0 | 0 | .000 | 0 | 0 | 0 | 2.7 | 0 | 0 | 0 | 0 | 0 | 0 | 0 | 9.8 |
| TEXAS A&M | 01/16/24 | 12 | 1 | 4 | .250 | 1 | 2 | .500 | 0 | 0 | .000 | 0 | 1 | 1 | 2.4 | 4 | 0 | 2 | 0 | 2 | 1 | 3 | 8.9 |
| SOUTH CAROLINA | 01/20/24 | 2 | 1 | 2 | .500 | 0 | 1 | .000 | 0 | 0 | .000 | 0 | 0 | 0 | 2.1 | 0 | 0 | 0 | 0 | 0 | 0 | 2 | 8.0 |
| at Ole Miss | 01/24/24 | * 24 | 3 | 10 | .300 | 1 | 3 | .333 | 0 | 0 | .000 | 0 | 1 | 1 | 2.0 | 1 | 0 | 1 | 1 | 0 | 1 | 7 | 7.9 |
| KENTUCKY | 01/27/24 | DNP | | | | | | | | | | | | | | | | | | | | | |
| at Missouri | 01/31/24 | 32 | 4 | 11 | .364 | 2 | 3 | .667 | 6 | 6 | 1.000 | 0 | 2 | 2 | 2.0 | 0 | 0 | 3 | 1 | 0 | 0 | 16 | 8.7 |
| at LSU | 02/03/24 | 21 | 1 | 5 | .200 | 0 | 2 | .000 | 2 | 3 | .667 | 0 | 1 | 1 | 1.9 | 1 | 0 | 1 | 2 | 0 | 0 | 4 | 8.3 |
| GEORGIA | 02/10/24 | 30 | 6 | 11 | .545 | 1 | 5 | .200 | 2 | 2 | 1.000 | 1 | 3 | 4 | 2.1 | 3 | 0 | 1 | 5 | 1 | 1 | 15 | 8.8 |
| TENNESSEE | 02/14/24 | 14 | 2 | 7 | .286 | 1 | 3 | .333 | 0 | 0 | .000 | 0 | 4 | 4 | 2.2 | 3 | 0 | 0 | 2 | 1 | 0 | 5 | 8.5 |
| at Mississippi St. | 02/17/24 | 4 | 0 | 0 | .000 | 0 | 0 | .000 | 0 | 0 | .000 | 0 | 0 | 0 | 2.1 | 0 | 0 | 0 | 0 | 0 | 0 | 0 | 7.9 |
| at Texas A&M | 02/20/24 | DNP-Inj | | | | | | | | | | | | | | | | | | | | | |
| MISSOURI | 02/24/24 | DNP-Inj | | | | | | | | | | | | | | | | | | | | | |
| VANDERBILT | 02/27/24 | DNÝ | | | | | | | | | | | | | | | | | | | | | |
| at Kentucky | 03/02/24 | DNP | | | | | | | | | | | | | | | | | | | | | |
| LSU | 03/06/24 | DNP | | | | | | | | | | | | | | | | | | | | | |
| at Alabama | 03/09/24 | DNP | | | | | | | | | | | | | | | | | | | | | |
| vs Vanderbilt | 03/13/24 | DNP | | | | | | | | | | | | | | | | | | | | | |
| vs South Carolina | 03/14/24 | DNP | | | | | | | | | | | | | | | | | | | | | |
| Totals | ,.,, | 4 271 | 36 | 96 | .375 | 13 | 41 | .317 | 26 | 35 | .743 | 4 | 25 | 29 | 2.1 | 17 | 0 | 22 | 21 | 4 | 5 | 111 | 7.9 |

VEVON MENICIEI D. ID. 2022-24 CAME STATS



MENIFIELD'S PERSONAL BESTS

| POINTS | | | | | | | | | | | |
|---------|----|------------------------------|--|--|--|--|--|--|--|--|--|
| Season: | 32 | vs UNC Wilmington (12/30/23) | | | | | | | | | |
| Career: | 32 | vs UNC Wilmington (12/30/23) | | | | | | | | | |
| SEC: | 16 | at Missouri (01/31/24) | | | | | | | | | |

FG MADE

| Season: | 8 | vs UNC Wilmington (12/30/23) |
|---------|----|------------------------------|
| Career: | 11 | vs Oregon (02/15/23) |
| SEC: | 5 | vs Auburn (01/06/24) |

FG ATTEMPTED

| SEC: | 15 | vs Auburn (01/06/24) |
|---------|----|-----------------------------|
| Career: | 21 | vs North Florida (11/11/22) |
| season. | IJ | VS AUDUITI (UI/U0/24) |

3-POINT FG MADE

| Season: | 4 | vs Auburn (01/06/24) |
|---------|--------|---------------------------|
| Career: | 4 (3x) | LAST vs Auburn (01/06/24) |
| SEC: | 4 | vs Auburn (01/06/24) |
| | | |

3-PT FG ATTEMPTS

| Career: | 9 | vs Auburn (01/06/24) |
|---------|----|----------------------|
| SEC: | 9 | vs Auburn (01/06/24) |
| FT 144 | DE | |

SF

| ason: | 13 | vs UNC Wilmington (12/30/23) | |
|-------|----|------------------------------|--|
| reer: | 13 | vs UNC Wilmington (12/30/23) | |
| ۲. | 6 | at Miccouri (01/31/24) | |

FT ATTEMPTED

| Season: | 17 | vs UNC Wilmington (12/30/23) |
|---------|----|------------------------------|
| Career: | 17 | vs UNC Wilmington (12/30/23) |
| SEC: | 6 | at Missouri (01/31/24) |

REBOUNDS

| Season: | 6 | vs Abilene Christian (12/21/23) |
|---------|--------|---------------------------------|
| Career: | 8 | vs Oregon State (02/18/23) |
| SEC: | 4 (2x) | LAST vs Tennessee (02/14/24) |

ASSISTS

| EC: | 4 | vs Auburn (01/06/24) |
|--------|---|------------------------------|
| areer: | 8 | at Arizona State (01/08/23) |
| eason: | 5 | vs UNC Wilmington (12/30/23) |

STEALS

| Season: | 1 (3x) | LAST vs Texas A&M (01/16/24) |
|---------|--------|------------------------------|
| Career: | 4 | vs Stanford (01/12/23) |
| SEC: | 1 (3x) | LAST vs Georgia (02/10/24) |

BLOCKED SHOTS

| Season: | 2 | vs Texas A&M 01/16/24 |
|---------|--------|------------------------------|
| Career: | 2 (2x) | LAST vs Texas A&M (01/16/24) |
| SEC: | 2 | vs Texas A&M 01/16/24 |

MINUTES

| Season: | | vs UNC Wilmington (12/30/23) |
|---------|-------|------------------------------|
| Career: | 42:49 | vs Oregon (02/15/23) |
| SEC: | 31:17 | vs Auburn (01/06/24) |

| | KEYON MENIFIELD CAREER STATISTICS | | | | | | | | | | | | | | | | | | | | | | | |
|---------------|-----------------------------------|----|------|------|-----|-----|------|-----|------|------|----|-----|------|-----|-----|-----|-----|-------|----|------|-----|-----|-----|------|
| Year | GP | GS | Min | Avg | FG | FGA | Pct | 3FG | 3FGA | Pct | FT | FTA | Pct | 0ff | Def | Tot | Avg | PF FC | As | t TO | Blk | Stl | Pts | Avg |
| 2022-23 (WASH |) 32 | 21 | 918 | 28.7 | 121 | 295 | .410 | 35 | 106 | .330 | 44 | 63 | .698 | 23 | 69 | 92 | 2.9 | 40 C | 9 | 9 53 | 7 | 36 | 321 | 10.0 |
| 2023-24 (ARK) | 14 | 4 | 271 | 19.4 | 36 | 96 | .375 | 13 | 41 | .317 | 26 | 35 | .743 | 4 | 25 | 29 | 2.1 | 17 C | 2 | 2 21 | 4 | 5 | 111 | 7.9 |
| TOTAL | 46 | 25 | 1189 | 25.8 | 157 | 391 | .402 | 48 | 147 | .327 | 70 | 98 | .714 | 27 | 94 | 121 | 2.6 | 57 C | 12 | 1 74 | 11 | 41 | 432 | 9.4 |

Pronounced: Trev-In "Brazil"

13 pts

14 pts

13 pts

19 pts

13 pts

SOPHOMORE (at ARK)

11/07/22 • NORTH DAKOTA STATE

11/16/22 • SOUTH DAKOTA STATE

R-SOPHOMORE (at ARK)

11/22/23 • vs Stanford

11/23/23 • vs Memphis

03/13/24 • vs Vanderbilt

- hack-to-hack games

11/29/23 • DUKE

🕵 F • 6-10 • 220 • R-So. (3) || Springfield, Mo. (Kickapoo HS / Missouri) Including 2023-24, has THREE years of collegiate eligibility ... Major: Communications ... Born on Jan. 7, 2003, in Springfield, Mo. ... The son of Phillip Brazile and Melissa Baldwin

. Siblings: Phillip Brazile II; Brittany Brazile; Reece Winn; Tamia Brazile; Mariah Fuller; Prince Fuller • 1 of 50 on the Jersey Mike's Naismith Player of the Year Trophy Preseason Watch List

- •1 of 20 on the Karl Malone Power Forward of the Year Preseason Watch List
- 2023-24 First Team Preseason All-SEC by media and coaches
- SEC PLAYER OF THE WEEK (Dec. 4) for his performance vs Duke.

| IN THE RANKINGS | No. | SEC | |
|-----------------|------|------|----------------|
| Blocks/gm | 1.23 | 9th | |
| Blocked Shots | 32 | 13th | (Missed 8 gms) |
| Double-Doubles | 4 | 13th | |

- Made 79 baskets for the year 52 of the 79 came by either dunks (28) or 3-pointers (24).
- Despite missing 8-plus games, led the Hogs in rebounding a team-best 12 times.

2023-24 HIGHLIGHTS

- GWU: Had 5 blocked shots, led the team in rebounds (7) and scored 10 points (4-of-4 FG, 1-of-1 3PT).
- ODU: Blocked four shots and scored 11 points 10 in the second half as he hit 2-of-4 from deep
- STANFORD: Had a career-high 17 rebounds (career-high eight offensive) and recorded his third career double-double, adding a season-high 14 points ... Made a 3-pointer to start second OT ... Was 6-of-6 at the free throw line ... Played a career-high 45:52.
- MEMPHIS: For the second consecutive game, recorded a double-double with 13 points and 10 rebounds (seven offensive).
- DUKE: For the third time in four games, had a double-double with 19 points and 11 rebounds ... Was 6-of-9 FG, making a career-high four 3-pointers ... All 11 rebounds were on the defensive end ... Added two blocked shots ... Hit a key 3-pointer with 2:16 left to put the Hogs up 12 ... Was later named SEC Player of the Week.
- UNCW: Just missed a double-double with 12 points and eight rebounds.
- AUBURN: Had 11 points (with three dunks) and led the team with seven rebounds and three blocked shots.
- TEXAS A&M: Tied career highs in both free throws made (6) and attempts (8).
- @ OLE MISS: Only played the first half (12:04) but still tied for the team lead with four rebounds for the game.
- VANDY: In his first full game back (8 game absence), led the team with six rebounds in just 16:40 played ... Had a blocked shot and a 3-pointer
- @ KENTUCKY: Only played 14;51 before fouling out, but scored eight points (4-of-5 FG) with a blocked shot.
- @ ALABAMA: Had his best game since returning from injury ... Scored 12 points, tying a season-highs and getting an SEC career-highs in field goals made (6) and attempted (12) ... Added six rebounds - five offensive.
- vs VANDY: Recorded his fourth double-double of the year with 13 points and 12 rebounds (9 defensive) ... Was 3-of-6 from 3-point range and led the tea with four blocked shots

TDEVON RDAZII E 2022-24 CAME STATS

| Opponent | | INCLUM BRAZILE ZUZS-Z4 GAME SIAIS | | | | | | | | | | | | | | | | | | | | | |
|--|----------------|-----------------------------------|---------|----|----------|-------|----|-------|----|-----|-------|------|----|-----|-----|----|----|----|----|-----|-----|-----|------|
| ARDORNER-WEBB 11/10/23 * 23 4 4 1.000 1 1 1.000 1 2 .500 1 6 7 6.5 4 0 0 3 5 0 1 0 1 1 1 1.30 1 1 1 1.000 1 1 2 .500 1 1 6 7 6.5 4 0 0 3 3 5 0 1 10 11.5 1.5 1.5 1.5 1.5 1.5 1.5 1.5 1.5 1. | | | | FG | | | 3A | | FT | FTA | | 0 | D | Tot | Avg | PF | FO | A | T0 | Blk | Stl | | |
| ORDININION 11/3/23 | ALCORN | 11/06/23 | LL | 4 | 5 .800 |) 1 | 2 | .500 | 4 | 4 | 1.000 | 1 | 5 | 6 | 6.0 | 0 | 0 | 0 | 1 | 0 | 1 | 13 | 13.0 |
| UILD COMMINION 11/17/23 | GARDNER-WEBB | 11/10/23 | * 23 | 4 | 4 1.000 |) 1 | 1 | 1.000 | 1 | 2 | .500 | 1 | 6 | 7 | 6.5 | 4 | 0 | 0 | 3 | 5 | 0 | 10 | 11.5 |
| STROPHICK STAINFORM STRAINFORM ST | OLD DOMINION | | อบ | | | | 4 | | | | | 2 | 2 | 4 | | | 0 | 2 | | | - 1 | 11 | |
| vs Memphis 11/23/23 * 39 5 10 .500 1 3 .333 2 2 1.000 7 3 10 8.8 4 0 1 3 0 2 13 1.7 vs North Carolina 11/24/23 * 21 0 4 000 0 1.000 0 0.000 0 2 27 9 3 0 1 3 0 0 2 0 | UNC GREENSBORO | 11/17/23 | * 29 | 3 | 6 .500 |) 1 | 4 | | 2 | 2 | 1.000 | 2 | 7 | 9 | 6.5 | 3 | 0 | 0 | 2 | 2 | 1 | 9 | 10.8 |
| VS NORTÍN CAROLÍNIA 11/24/23 * 21 0 4 .000 0 1 .000 0 0 .000 0 2 2 7.9 3 0 1 3 2 0 0 10.0 DUKE 11/29/23 * 37 6 9 .667 4 7 .571 3 6 .500 0 11 11 8.3 3 0 0 2 2 0 19 11.1 VS LÍDRMAN 12/04/23 * 27 5 8 .625 2 3 .667 1 1 .000 0 4 4 7.8 0 0 0 0 2 2 0 13 11.3 VS OKIAHOMA 12/09/23 * 15 0 2 .000 0 1 .000 0 0 .000 0 1 1 7.1 3 0 0 1 1 0 2 0 10.2 VS LÍDSCOMB 12/16/23 * 24 3 7 .429 0 1 .000 0 1 .000 0 1 .000 0 1 1 7.1 3 0 0 1 1 0 2 0 10.2 VS LÍDSCOMB 12/16/23 * 24 3 7 .429 0 1 .000 0 1 .000 0 2 4 6 7.0 0 0 1 2 1 0 0 6 9.8 ABILENE CHRISTIAN 12/21/23 * 15 3 6 .500 1 2 .500 1 2 .500 1 2 .500 2 2 4 6.8 1 0 0 2 1 1 8 9.7 UNCW 12/30/23 * 33 5 8 .625 0 1 .000 2 3 .667 2 6 8 6.8 5 1 1 1 0 0 12 9.8 AUBURN 10/10/24 * 33 3 7 .429 1 4 .250 2 4 .500 3 3 .667 2 6 8 6.8 5 1 1 1 0 0 0 12 9.8 AUBURN 10/10/24 * 33 3 7 .429 1 4 .250 2 4 .500 3 3 .667 8 1 0 .0 1 3 0 0 11 9.9 at Georgia 10/10/24 * 33 3 7 .429 1 4 .250 2 4 .500 3 3 .667 8 1 0 .0 1 3 0 0 11 9.9 at Georgia 10/10/24 * 34 1 5 .200 0 2 .000 6 8 .750 0 5 5 6.7 2 0 0 1 1 3 0 0 1 3 0 0 9 9.9 TEXAS ABM 10/16/24 * 34 1 5 .200 0 2 .000 6 8 .750 0 5 5 6.7 2 0 0 1 1 3 0 2 7 9.7 TEXAS ABM 10/16/24 * 34 1 5 .200 0 2 .000 6 8 .750 0 5 5 6.7 2 0 0 1 1 0 0 0 1 1 3 9.2 AT OND PINI AT OND PINI AT OND PINI TENNESSEE 10/10/24 DNP-INI 41 EXEMPTICARY 10/13/24 DNP-INI 42 EXEMPTICARY 10/13/24 DNP-INI 42 EXEMPTICARY 10/13/24 DNP-INI 43 EXEMPTICARY 10/13/24 DNP-INI 44 EXEMPTICARY 10/13/24 DNP-INI 45 EXEMPTICARY 10/13/24 DNP-INI 47 EXEMPTICARY 10/13/24 DNP-INI 47 EXEMPTICARY 10/13/24 DNP-INI 4 | | | 43 | 3 | | | 5 | | 6 | 6 | | 8 | 9 | 17 | | 2 | 0 | 2 | 2 | 0 | 2 | | |
| DUKE 11/29/23 * 37 6 9 .667 4 7 .571 3 6 .500 0 11 11 8.3 3 0 0 2 2 0 19 11. FURMAN 12/04/23 * 27 5 8 .625 2 3 .667 1 1 1.000 0 4 4 7.8 0 0 0 0 2 0 13 11.3 vs Oklahoma 12/09/23 * 15 0 2 .000 0 1 1 .000 0 0 .000 0 1 1 7.1 3 0 1 1 0 2 0 10.2 vs Lipscomb 12/16/23 * 24 3 7 .429 0 1 .000 0 1 1 .000 2 4 6 7.0 0 0 1 1 2 1 0 6 9.8 ABILENE CHRISTIAN 12/21/23 * 15 3 6 .500 1 2 .500 1 2 .500 2 2 4 6 .8 1 0 0 2 1 1 8 9.7 UNCW 12/30/23 * 33 5 8 .625 0 1 .000 2 3 .667 2 6 8 6.8 5 1 1 1 0 0 12 9.8 ABILENE CHRISTIAN 12/21/23 * 3 5 9 .556 1 5 .200 0 0 .000 1 6 7 6.9 1 0 0 1 3 0 11 9.9 at Georgia 01/10/24 * 33 5 9 .556 1 5 .200 0 0 .000 1 6 7 6.9 1 0 0 1 3 0 11 9.9 at Georgia 01/10/24 * 33 3 7 .429 1 4 .250 2 4 .500 3 3 6 6 .8 3 0 0 3 0 0 3 0 0 9 9.9 at Florida 01/13/24 * 26 3 10 .300 1 4 .250 0 0 0.000 1 6 7 6.8 1 0 1 3 0 2 7 9.7 texas ABM 01/20/24 * 25 1 3 .333 0 1 .000 1 2 .500 0 6 6 6 6.7 1 0 0 0 1 1 0 8 9.6 SOUTH CAROLINA 01/20/24 * 25 1 3 .333 0 1 .000 1 .000 1 2 .500 0 6 6 6 6.7 1 0 0 0 1 1 0 8 9.6 SOUTH CAROLINA 01/20/24 * 25 1 3 .333 0 1 .000 1 .000 1 2 .500 0 6 6 6 6.7 1 0 0 0 0 1 1 0 8 9.6 SOUTH CAROLINA 01/20/24 * 25 1 3 .333 0 1 .000 1 .000 1 2 .500 0 6 6 6 6.7 1 0 0 0 0 1 1 0 8 9.6 SOUTH CAROLINA 01/20/24 * 25 1 3 .333 0 1 .000 1 .000 1 2 .500 0 6 6 6 6.7 1 0 0 0 0 1 1 0 8 9.6 SOUTH CAROLINA 01/20/24 * 12 0 1 .000 0 1 .000 0 1 .000 0 0 .000 0 6 6 6 6.7 1 0 0 0 0 1 1 0 8 9.6 SOUTH CAROLINA 01/20/24 * 12 0 1 .000 0 1 .000 0 1 .000 0 0 .000 0 0 0 | vs Memphis | | | 5 | | | 3 | | 2 | 2 | | 7 | 3 | 10 | | | 0 | 1 | 3 | 0 | 2 | 13 | |
| FURMAN 12/04/23 * 27 5 8 .625 2 3 .667 1 1 1 .000 0 4 4 7.8 0 0 0 0 2 0 13 11.3 vs Oklahoma 12/09/23 * 15 0 2 .000 0 1 .000 0 1 .000 0 1 1 7.1 3 0 1 1 0 2 2 0 10.2 vs Lipscomb 12/16/23 * 24 3 7 .429 0 1 .000 0 1 .000 0 1 .000 2 4 6 7.0 0 0 1 2 1 0 6 9.8 ABILENE CHRISTIAN 12/21/23 * 15 3 6 .500 1 2 .500 1 2 .500 2 2 4 6.8 1 0 0 2 1 1 8 9.7 UNCW 12/30/23 * 33 5 8 .625 0 1 .000 2 3 .667 2 6 8 6.8 5 1 1 1 0 0 2 1 1 8 9.7 UNCW 12/30/23 * 33 5 8 .625 0 1 .000 2 3 .667 2 6 8 6.8 5 1 1 1 0 0 12 9.8 ABILENE CHRISTIAN 10/16/24 * 33 5 9 .556 1 5 .200 0 0 .000 1 6 7 6.9 1 0 0 1 3 0 0 1 12 9.8 ABILENE CHRISTIAN 01/13/24 * 26 3 10 .300 1 4 .250 0 0 .000 1 6 7 6.9 1 0 0 1 3 0 0 1 9 9.9 at Florida 01/13/24 * 26 3 10 .300 1 4 .250 0 0 .000 1 6 7 6.8 1 0 0 1 3 0 0 2 7 9.7 TEXAS ABM 01/16/24 * 34 1 5 .200 0 2 .000 6 8 .750 0 5 5 6.7 2 0 0 1 1 0 8 9.6 KENTUCKY 01/27/24 DNP-Inj at Missouri 01/31/24 DNP-Inj at Missouri 01/31/24 DNP-Inj at Missouri 01/31/24 DNP-Inj at Missouri 01/31/24 DNP-Inj at Exass ABM 02/20/24 DNP-Inj at Missouri 01/31/24 DNP-Inj at Exass ABM 02/20/24 DNP-Inj at Missouri 01/31/24 DNP-Inj at Missouri 01/31/24 DNP-Inj at Kentucky 03/06/24 * 13 3 .67 1 1 1.000 2 4 .500 2 4 .500 2 2 6.0 5 1 0 1 0 0 0 0 0 0 0 0 0 0 0 0 0 0 2 2 1 1 0 0 0 0 | | | . 21 | 0 | | | 1 | | 0 | 0 | | 0 | 2 | 2 | | | 0 | 1 | 3 | 2 | 0 | 0 | |
| VS OKIAINOMA 12/09/23 * 15 0 2 .000 0 1 .000 0 0 .000 0 1 1 7.1 3 0 1 1 0 2 0 10.2 VS LIPSCOMD 12/16/23 * 24 3 7 .429 0 1 .000 0 1 .000 2 4 6 7.0 0 0 1 2 1 0 6 9.8 BILENE CHRISTIAN 12/21/23 * 15 3 6 .500 1 2 .500 1 2 .500 2 2 4 6 8 1 0 0 2 1 1 8 9.7 UNCW 12/30/23 * 33 5 8 .625 0 1 .000 2 3 .667 2 6 8 6.8 5 1 1 1 0 0 12 9.8 AUBURN 01/06/24 * 33 5 9 .556 1 5 .200 0 0 0.000 1 6 7 6.9 1 0 0 1 3 0 11 9.9 at Florida 01/10/24 * 33 3 7 .429 1 4 .250 2 4 4 .500 3 3 6 6.8 3 0 0 3 0 0 11 9.9 at Florida 01/10/24 * 33 3 7 .429 1 4 .250 2 4 .500 3 3 6 6.8 3 0 0 3 0 0 1 9.9 at Florida 01/16/24 * 34 1 5 .200 0 2 .000 6 8 .750 0 5 5 6.7 2 0 0 1 1 0 8 9.6 SOUTH CAROLINA 01/20/24 * 25 1 3 .333 0 1 .000 1 2 .500 0 6 6 6 6.7 1 0 0 0 1 1 0 8 9.6 SOUTH CAROLINA 01/20/24 * 25 1 3 .333 0 1 .000 1 2 .500 0 6 6 6 6.7 1 0 0 0 1 1 3 9.2 KENTUCKY 01/27/24 DNP-Inj at MISSOURI 02/03/24 DNP-Inj at Rississippi St. 02/17/24 DNP-Inj at Rississispi St. 03/06/24 * 13 3 4 .750 0 1 .000 0 0 .000 0 0 .000 0 0 0 .000 0 0 0 0 0 0 0 0 0 0 0 0 0 0 0 0 0 0 | | 11/29/23 | * 37 | 6 | | | 7 | | 3 | 6 | | 0 | 11 | 11 | | 3 | 0 | 0 | 2 | 2 | 0 | | |
| NENDITICARDLINA 01/3/24 12/02/24 13 | | | | | | | 3 | | 1 | 1 | | _ | 4 | 4 | | | • | 0 | 0 | | | | |
| NSLIPSCUMP 12/30/23 * 15 3 6.500 1 2.500 1 2.500 2 2 4 6.8 1 0 0 2 1 1 8 9.7 UNCW 12/30/23 * 33 5 8.625 0 1 0.000 2 3 0.667 2 6 8 6.8 5 1 1 1 0 0 0 12 9.8 AUBURN 01/06/24 * 33 5 9.556 1 5 200 0 0 0.000 1 6 7 6.9 1 0 0 1 3 0 11 9.9 at Georgia 01/10/24 * 26 3 10.300 1 4 2.500 2 4 4.500 3 3 6 6 8 3 0 0 3 0 0 9 9.9 at Florida 01/13/24 * 26 3 10.300 1 4 2.50 0 0 0.000 1 6 7 6.8 1 0 1 3 0 2 7 9.7 TEXAS AEM 01/16/24 * 34 1 5 2.00 0 2 0.00 6 8 .750 0 5 5 6.7 2 0 0 1 1 0 8 9.6 SOUTH CAROLINA 01/20/24 * 25 1 3 .333 0 1 0.000 1 2 .500 0 6 6 6 6.7 1 0 0 0 1 1 3 9.2 ALORING 01/21/24 DNP-Inj 4 | | | IJ | _ | | | 1 | | _ | 0 | | _ | 1 | _1_ | | _ | - | 1 | 1 | 0 | 2 | 0 | |
| NOTE THE CHRISTIAN 12/21/23 * 33 5 8 .625 0 1 .000 2 3 .667 2 6 8 .68 5 1 1 1 0 0 12 9.8 AUBURN 01/06/24 * 33 5 9 .556 1 5 .200 0 0 0.000 1 6 7 6.9 1 0 0 1 3 0 11 9.9 at Georgia 01/10/24 * 33 3 7 .429 1 4 .250 2 4 .500 3 3 6 6.8 3 0 0 3 0 0 9 9.9 at Florida 01/13/24 * 26 3 10 .300 1 4 .250 0 0 0.000 1 6 7 6.8 1 0 1 3 0 2 7 9.7 TEXAS ARM 01/16/24 * 34 1 5 .200 0 2 .000 6 8 .750 0 5 5 6.7 2 0 0 1 1 0 8 9.6 SOUTH CAROLINA 01/20/24 * 25 1 3 .333 0 1 .000 1 2 .500 0 6 6 6 7.7 1 0 0 0 1 1 0 8 9.6 SOUTH CAROLINA 01/20/24 * 25 1 3 .333 0 1 .000 1 2 .500 0 6 6 6 7.7 1 0 0 0 1 1 3 9.2 KENTUCKY 01/27/24 DNP-Inj at Missouri 01/31/24 DNP-Inj at Missouri 01/31/24 DNP-Inj at Missouri 01/31/24 DNP-Inj at Missouri 01/31/24 DNP-Inj at Missouri 02/10/24 DNP-Inj at Missouri 02/10/24 DNP-Inj at Missouri 02/20/24 DNP-Inj by DNP-Inj at Missouri 02/20/24 DNP-Inj at Misso | | | 24 | | | | 1 | | 0 | 1 | | | | 6 | | 0 | 0 | 1 | | 1 | 0 | | |
| AUBURN 01/06/24 * 33 5 9 .556 1 5 5.200 0 0 0.000 1 6 7 6.9 1 0 0 1 3 0 11 9.9 at Georgia 01/10/24 * 33 3 7 .429 1 4 .250 2 4 .500 3 3 6 6.8 3 0 0 3 0 0 9 9.9 9 for the foliation of the foliati | | | IJ | | | | 2 | | 1 | | | | | 4 | | | 0 | 0 | 2 | 1 | 1_ | | |
| RIBORN | | | 33 | | | | 1 | | | | | | | 8 | | _ | • | 1 | 1 | | _ | | |
| At Florida 01/10/24 * 26 3 10 300 1 4 .250 0 0 .000 1 6 7 6.8 1 0 1 3 0 2 7 9.7 TEXAS A&M 01/16/24 * 34 1 5 .200 0 2 .000 6 8 .750 0 5 5 6.7 2 0 0 1 1 0 8 9.6 SOUTH CAROLINA 01/20/24 * 25 1 3 .333 0 1 .000 1 2 .500 0 6 6 6.7 1 0 0 0 1 1 0 3 9.2 KENTUCKY 01/27/24 DNP-Inj at Missouri 01/31/24 DNP-Inj at Missouri 01/31/24 DNP-Inj at Missouri 02/03/24 DNP-Inj at Missouri 03/05/24 DNP-Inj DNP- | | | งง | | | | 5 | | | | | | | 7 | | | 0 | 0 | 1 | 3 | 0 | | |
| ATRIONIDIA | | | 33 | | | | 4 | | | | | 3 | | 6 | | _ | • | 0 | | | _ | | |
| TEARS ARM | | | 20 | 3 | | | 4 | | | | | 1 | | 7 | | | • | 1 | 3 | 0 | | | |
| at Ole Miss | | | 34 | 1 | | | 2 | | 6 | | | | | 5 | | | _ | | 1 | 1 | 0 | | |
| RENTUCKY | | | 23 | 1 | | | 1 | | 1 | | | 0 | | 6 | | | _ | | | 1 | 1_ | | |
| at LSU 02/03/24 DNP-Inj GEORGIA 02/10/24 DNP-Inj GEORGIA 02/10/24 DNP-Inj GEORGIA 02/10/24 DNP-Inj GEORGIA 02/10/24 DNP-Inj GEORGIA 02/17/24 TNP-Inj GEORGIA 02/17/24 TNP-I | | | | 0 | 1 .000 | 0 | 1 | .000 | 3 | 4 | .750 | 1 | 3 | 4 | 6.5 | 0 | 0 | 0 | 3 | 0 | _1_ | 3 | 8.9 |
| at LSU 02/03/24 DNP-Inj 6EORGIA 02/10/24 DNP-Inj 1 | | | | | | | | | | | | | | | | | | | | | | | |
| GEORGIA 02/10/24 DNP-Inj TENNESSEE 02/14/24 DNP-Inj At Missorial DNP-Inj At Missorial DNP-Inj At Missorial DNP-Inj At Texas A&M 02/20/24 DNP-Inj At Texas A&M 02/20/24 DNP-Inj At Texas A&M 02/20/24 DNP-Inj AMISSOURI 02/24/24 4 0 0 0.000 0 0 0.000 0 0 0.000 0 0 0.00 | | | | | | | | | | | | | | | | | | | | | | | |
| TENNESSEE 02/14/24 DNP-inj at Mississippi St. 02/17/24 DNP-inj at Mississippi St. 02/17/24 DNP-inj at Texas A&M 02/20/24 DNP-inj at Texas A&M 02/20/24 DNP-inj at Texas A&M 02/20/24 17 2 3 .667 1 1 1.000 2 4 .500 2 4 .6 6.2 5 1 0 0 1 0 7 8.4 at Kentucky 03/02/24 * 15 4 5 .800 0 1 .000 0 0 0.000 0 2 2 6.0 5 1 0 1 1 0 8 8.4 tsus 03/06/24 * 13 3 4 .750 0 1 .000 0 0 0.000 1 5 1 5.8 3 0 1 0 0 0 6 8.3 at Alabama 03/09/24 * 30 6 12 .500 0 3 .000 0 0 .000 5 1 6 5.8 1 0 0 2 2 1 12 8.4 sy Vanderbilt 03/13/24 * 43 5 10 .500 3 6 .500 0 0 .000 3 9 12 6.0 3 0 1 0 4 2 13 8.6 vs South Carolina 03/14/24 * 20 2 5 .400 2 4 .500 2 2 1.000 0 2 2 5.9 4 0 0 1 0 0 8 8.6 | | | | | | | | | | | | | | | | | | | | | | | |
| at Mississippi St. 02/17/24 DNP-Inj at Texas A&M 02/20/24 DNP-Inj billion SSOURI 02/24/24 4 4 0 0 0.000 0 0.000 0 0.000 0 0.000 0 0 0.000 0 0 0.000 0 0 0.000 0 0 0.000 0 0 0.000 0 0 0.000 0 0 0.000 0 0 0.000 0 0 0.000 0 0 0.000 0 0 0.000 0 0 0.000 0 0.000 0 0 0.000 0 0 0.000 0 0 0.000 0 0 0.000 0 0 0.000 0 0 0.000 0 0 0.000 0 0 0.000 0 0 0.000 0 0 0.000 0 0 0.000 0 0 0.000 0 0.000 0 0 0.000 0 0 0.000 0 0 0.000 0 0. | | | | | | | | | | | | | | | | | | | | | | | |
| at Texas A&M 02/20/24 DNP-Inj | | | | | | | | | | | | | | | | | | | | | | | |
| MISSOURI 02/24/24 4 0 0 0.000 0 0.000 0 0.000 0 0 0.00 0 0 0.00 0 0 0.00 0 0 0.00 0 0 0 0.00 0 0 0 0.00 0 0 0 0.00 0 0 0 0.00 0 0 0 0.00 0 0 0 0 0.00 0 0 0 0 0.00 0 0 0 0 0.00 0 0 0 0.00 0 0 0.00 0 0 0.00 0 0 0.00 0 0 0 0.00 0 0 0 0.00 0 0 0 0.00 0 0 0 0.00 | | | | | | | | | | | | | | | | | | | | | | | |
| VANDERBILT 02/27/24 17 2 3 .667 1 1 1.000 2 4 5.00 2 4 6 2.2 5 1 0 0 1 0 7 8.4 at Kentucky 03/02/24 * 15 4 5 .800 0 1 .000 0 .000 0 2 2 6.0 5 1 0 1 1 0 8 8.4 LSU 03/06/24 * 13 3 4 .750 0 1 .000 0 .000 1 0 1 5.8 3 0 1 0 0 6 8.3 3 1 0 0 6 8.2 8.4 LSU 03/06/24 * 30 6 12 .500 0 0 0.000 5 1 6 5.8 1 0 0 2 1 12 | | | DNP-Inj | | | | | | | | | | | | | | | | | | | | |
| at Kentucky 03/02/24 * 15 4 5 .800 0 1 .000 0 0 .000 0 2 2 6.0 5 1 0 1 1 0 8 8.4 LSU 03/06/24 * 13 3 4 .750 0 1 .000 0 0 .000 1 0 1 5.8 3 0 1 0 0 0 6 8.3 at Alabama 03/09/24 * 30 6 12 .500 0 3 .000 0 0 .000 5 1 6 5.8 1 0 0 2 2 1 12 8.4 sy Vanderbilt 03/13/24 * 43 5 10 .500 3 6 .500 0 0 .000 3 9 12 6.0 3 0 1 0 4 2 13 8.6 vs South Carolina 03/14/24 * 20 2 5 .400 2 4 .500 2 2 1.000 0 2 2 5.9 4 0 0 1 0 0 8 8.6 | | | | _ | | | 0 | | | | | | _ | 0 | | | • | | | 0 | 0 | | |
| at Rentucky 03/02/24 13 3 4 .750 0 1 .000 0 0 .000 1 0 1 5.8 3 0 1 0 0 0 6 8.3 at Alabama 03/09/24 * 30 6 12 .500 0 3 .000 0 0 .000 5 1 6 5.8 1 0 0 2 2 1 12 8.4 vs Vanderbilt 03/13/24 * 43 5 10 .500 3 6 .500 0 0 .000 3 9 12 6.0 3 0 1 0 4 2 13 8.6 vs South Carolina 03/14/24 * 20 2 5 .400 2 4 .500 2 2 1.000 0 2 2 5.9 4 0 0 1 0 0 8 8.6 | | | | | <u> </u> | | 1 | | | | | | _ | | | | • | | 0 | 1_ | | | |
| 13 | | | I J | | | | 1 | | 0 | | | | | 2 | | | • | 0 | 1 | 1_ | 0 | | |
| ar Naturalistic System (1972) 10 10 10 10 10 10 10 1 | | | IJ | | | | 1 | | 0 | | | | 0 | _1 | | 3 | 0 | 1 | | | 0 | | |
| vs South Carolina 03/14/24 * 20 2 5 .400 2 4 .500 2 2 1.000 0 2 2 5.9 4 0 0 1 0 0 8 8.6 | | | 30 | | | | 3 | | | | | | 1 | | | | _ | 0 | | | 1_ | | |
| VS SOULH CATOLINA 03/14/24 20 2 3 .400 2 4 .300 2 2 1.000 0 2 2 3.7 4 0 0 1 0 0 0 0.0 | | | 43 | | | | 6 | | | | | | | | | | | 1 | 0 | | | | |
| Totals 23 665 79 162 .488 24 68 .353 41 59 .695 44 109 153 5.9 61 3 12 39 32 17 223 8.6 | | 03/14/24 | 20 | | | | | | | | | | | | | | • | | _1 | | | | |
| | Totals | | 23 665 | 79 | 162 .488 | 24 | 68 | .353 | 41 | 59 | .695 | 44 1 | 09 | 153 | 5.9 | 61 | 3 | 12 | 39 | 32 | 17 | 223 | 8.6 |



BRAZILE'S PERSONAL BESTS

LAST vs Auburn (01/06/24)

POINTS

Season: vs Duke (11/29/23) vs San Jose State (12/03/22) Career: 23

11 (2x) FG MADE

LAST at Alabama (03/09/24) vs San Jose State (12/03/22) 6 (2x) Career: 8 at Alabama (013/09/24)

FG ATTEMPTED

Season: 12 (2x) LAST at Alabama (03/09/24) Career: 14 (2x) LAST vs San Diego St (11/23/22) at Alabama (013/09/24)

vs Duke (11/29/23) Career: 4 vs Duke (11/29/23) LAST vs Vanderbilt (02/27/24)

3-PT FG ATTEMPTS

vs Duke (11/29/23) vs San Diego State (11/23/22) Career: 8 vs Auburn (01/06/24

FT MADE

Season: 6 (2x) LAST vs Teas A&M (01/16/24) Career: 6 (3x) LAST vs Texas A&M (01/16/24)
SEC: 6 vs Texas A&M (01/16/24)

FT ATTEMPTED

8 vs Texas A&M (01/16/21) 8 (2x) LAST vs Texas A&M (01/16/24) Season: SEC: vs Texas A&M (01/16/24)

REBOUNDS

Season: 17 vs Stanford (11/22/23) vs Stanford (11/22/23) Career: 17 vs Georgia (03/05/22) ASSISTS

2 (2x) Season:

LAST vs Stanford (11/22/23) vs Alabama (01/08/22) Career: 3 vs Alabama (01/08/22)

STEALS

Season: 2 (3x) LAST vs Oklahoma (12/09/23)

Career: 2 (8x) LAST vs Oklahoma (12/09/23) vs Texas A&M (01/15/22)

BLOCKED SHOTS

vs Gardner-Webb (11/10/23) vs Illinois (12/22/21) Season: 5 Career: 6 4 (2x) LAST vs Georgia (03/05/22)

MINUTES

Season: 45:52 vs Stanford (11/22/23) Career: 45:52 vs Stanford (11/22/23) SEC: 34:20 vs Texas A&M (01/16/24)

| | | | | | | | | TR | VON | BRAZ | ILE CA | Ree | STAT | ISTIC | S | | | | | | | | | | |
|-----------------|--------------------|----|------|------|-----|-----|------|-----|------|------|--------|-----|------|-------|-----|-----|-----|------|--------------|-----|----|-----|-----|-----|------|
| Year | GP | GS | Min | Avg | FG | FGA | Pct | 3FG | 3FGA | Pct | FT | FTA | Pct | Off | Def | Tot | Avg | PF F |) <i>F</i> | Ast | TO | Blk | Stl | Pts | Avg |
| 2021-22 (MIZZOU | <mark>l)</mark> 24 | 22 | 507 | 21.1 | 57 | 105 | .543 | 10 | 31 | .323 | 27 | 46 | .587 | 28 | 92 | 120 | 5.0 | 30 (| | 18 | 27 | 46 | 10 | 151 | 6.3 |
| 2022-23 (ARK) | * 9 | 0 | 243 | 27.0 | 37 | 77 | .481 | 11 | 29 | .379 | 21 | 31 | .677 | 9 | 45 | 54 | 6.0 | 23 | 1 | 9 | 20 | 11 | 9 | 106 | 11.8 |
| 2023-24 (ARK) | 26 | 23 | 665 | 25.6 | 79 | 162 | .488 | 24 | 68 | .353 | 41 | 59 | .695 | 44 | 109 | 153 | 5.9 | 61 3 | 3 | 12 | 39 | 32 | 17 | 223 | 8.6 |
| TOTAL | 59 | 45 | 1415 | 24.0 | 173 | 344 | .503 | 45 | 128 | .352 | 89 | 136 | .654 | 81 | 246 | 327 | 5.5 | 114 | 4 | 39 | 86 | 89 | 27 | 480 | 8.1 |



FULL BIO/STATS

G • 6-3 • 180 • Grad. Sr. (1) • Durham, N.C. (Quality Education Acad. ∕ Louisville)

The 2023-24 season is his final year of eligibility ... Graduated from Louisville (Spring '23) - Sport Management ... Pursuing a second undergraduate degree from Arkansas in Arts & Sciences ... Born on Dec. 18, 1999, in Durham, N.C. • Son of Elbert Ellis, Jr. and Tasha McArthur ... Dad (Elbert) was a six-time All-American track athlete at Pitt. Brothers: Deon McArthur, Mannie Ellis & Jeremiah Ellis

On the Department's Honor Roll (3.0-3.49 GPA) for Fall 2023.

CAREER DOUBLE-DOUBLES (1)


SENIOR (at Uofl)
12/14/22 • WESTERN KENTUCKY 30 pts 10 ast

2023-24 HIGHLIGHTS

- GWU: Grabbed a career-high six rebounds and scored 13 points.
- ODU: Led Arkansas with 17 points, scoring 15 in the second half on 6-of-8 shooting ... Finished with eight assists and ZERO turnovers.
- UNCG: Scored 19 points, all in the second half, going 7-of-8 at the line.
- MEMPHIS: Led the team with three assists
- DUKE: Led the team with six assists and had zero turnovers ... Played all 20 minutes of the second half and scored all nine of his points in the period with four of his assists.
- TEXAS A&M: Returned to the starting lineup and scored 15 points while tying his career high with six rebounds, which also tied for the team lead) ... Scored 8 of his 15 over a 4-minute span (11:19 to 7:25) then, at 6:03, assisted on a Devo Davis 3-pointer for a 10-point lead.
- GEORGIA: Tied for the team lead in points (15), rebounds (5), assists (3) and steals (3) ... Played a season-high 37:24 ... His assists were a SEC-high and, after entering the game with four steals for the season, had a season-high three steals versus the Bulldogs ... Scored 10 of his 15 in the second half, going 4-of-6 from the field and 2-of-4 from 3-point while collecting all three of his steals ... After going down one, drained a 3-pointer with 1:42 left to put the Hogs back on top.
- @ MISS STATE: Led the team with four assists, which was also his best total in an SEC game.
- VANDY: Tied his season-high with an SEC-high 19 points (7-of-12 FG, 3-of-6 3PT) and tied for the team high with three assists ... Hit two free throw with 6:01 left to score his 1,000th career point ... Scored 15 of his 19 in the second half (5-of-7 FG, 3-of-5 3PT) ... After going down n 16 with 5:54 left, Ellis scored 9 (making three 3's) in a 27-13 run to trim the deficit to one.
- LSU: Scored 16 points, making 6-of-7 from the field and 2-of-2 from 3-point ... Tied career highs with six rebounds ... Tied a season high with three steals and tied an SEC season-high with four assists.
- @ ALABAMA: Had 11 points with four rebounds and a team-high three assists.

| | | | | | - 1- | | 101 | | 3 L | | | SIA | | | | | | | | | | | | |
|--------------------|----------|----|-----|----|------|------|-----|-----|-------|----|----|-------|---|----|-----|-----|----|---|----|-----|-----|-----|-----|----|
| Opponent | Date | GS | Min | FG | FGA | Pct | 3FG | 3A | Pct | FT | | Pct | 0 | D | Tot | Avg | PF | | A | TO | Blk | Stl | Pts | A۱ |
| ALCORN | 11/06/23 | * | 24 | 3 | 6 | .500 | 1 | 4 | .250 | 1 | 2 | .500 | 0 | 0 | 0 | 0.0 | 2 | 0 | 4 | 3 | 0 | 1 | 8 | 8. |
| GARDNER-WEBB | 11/10/23 | * | 33 | 5 | 11 | .455 | 1 | 3 | .333 | 2 | 2 | 1.000 | 0 | 6 | 6 | 3.0 | 2 | 0 | 3 | 1 | 0 | 1 | 13 | 10 |
| OLD DOMINION | 11/13/23 | * | 34 | 7 | 11 | .636 | 1 | 2 | .500 | 2 | 4 | .500 | 0 | 3 | 3 | 3.0 | 0 | 0 | 8 | 0 | 0 | 1 | 17 | 12 |
| UNC GREENSBORO | 11/17/23 | * | 30 | 5 | 10 | .500 | 2 | 5 | .400 | 7 | 8 | .875 | 2 | 2 | 4 | 3.3 | 4 | 0 | 0 | 4 | 0 | 0 | 19 | 14 |
| vs Stanford | 11/22/23 | | 6 | 0 | 4 | .000 | 0 | - 1 | .000 | 0 | 0 | .000 | 0 | 0 | 0 | 2.6 | 1 | 0 | 0 | - 1 | 0 | 0 | 0 | 11 |
| vs Memphis | 11/23/23 | | 13 | 0 | 3 | .000 | 0 | 2 | .000 | 0 | 0 | .000 | 0 | 1 | - 1 | 2.3 | 0 | 0 | 3 | 2 | 0 | 0 | 0 | 9 |
| rs North Carolina | 11/24/23 | | 17 | 0 | 3 | .000 | 0 | 1 | .000 | 0 | 0 | .000 | 0 | 2 | 2 | 2.3 | 0 | 0 | 0 | 0 | 1 | 0 | 0 | 8 |
| DUKE | 11/29/23 | * | 31 | 3 | 9 | .333 | 0 | 2 | .000 | 3 | 4 | .750 | 0 | 3 | 3 | 2.4 | 1 | 0 | 6 | 0 | 1 | 0 | 9 | 8 |
| FURMAN | 12/04/23 | * | 11 | 1 | 4 | .250 | 0 | 1 | .000 | 1 | 2 | .500 | 1 | 2 | 3 | 2.4 | 0 | 0 | 2 | 2 | 0 | 1 | 3 | 7 |
| rs Oklahoma | 12/09/23 | * | 8 | 1 | 4 | .250 | 1 | 2 | .500 | 2 | 2 | 1.000 | 0 | 0 | 0 | 2.2 | 0 | 0 | 0 | 2 | 0 | 0 | 5 | 7 |
| rs Lipscomb | 12/16/23 | | 1 | 0 | 0 | .000 | 0 | 0 | .000 | 0 | 0 | .000 | 0 | 0 | 0 | 2.0 | 0 | 0 | 0 | 0 | 0 | 0 | 0 | 6 |
| ABILENE CHRISTIAN | 12/21/23 | * | 4 | 0 | 1 | .000 | 0 | 0 | .000 | 0 | 0 | .000 | 0 | 0 | 0 | 1.8 | 0 | 0 | 0 | 1 | 0 | 0 | 0 | 6 |
| JNCW | 12/30/23 | | 10 | 1 | 3 | .333 | 0 | 1 | .000 | 2 | 2 | 1.000 | 0 | 2 | 2 | 1.8 | 1 | 0 | 0 | 0 | 0 | 0 | 4 | 6 |
| AUBURN | 01/06/24 | | 7 | 0 | 2 | .000 | 0 | 1 | .000 | 0 | 0 | .000 | 0 | 1 | 1 | 1.8 | 0 | 0 | 0 | 1 | 0 | 0 | 0 | 5 |
| nt Georgia | 01/10/24 | | 1 | 0 | 0 | .000 | 0 | 0 | .000 | 0 | 0 | .000 | 0 | 0 | 0 | 1.7 | 0 | 0 | 0 | 0 | 0 | 0 | 0 | 5 |
| nt Florida | 01/13/24 | | 3 | 0 | 1 | .000 | 0 | 0 | .000 | 0 | 0 | .000 | 0 | 0 | 0 | 1.6 | 1 | 0 | 0 | 0 | 0 | 0 | 0 | 4 |
| EXAS A&M | 01/16/24 | * | 32 | 3 | 11 | .273 | 1 | 3 | .333 | 8 | 8 | 1.000 | 0 | 6 | 6 | 1.8 | 1 | 0 | 2 | 3 | Ō | Ō | 15 | 5 |
| SOUTH CAROLINA | 01/20/24 | * | 24 | 3 | 9 | .333 | 1 | 2 | .500 | 2 | 2 | 1.000 | 1 | 1 | 2 | 1.8 | 2 | 0 | 2 | 1 | 0 | 0 | 9 | 5 |
| at Ole Miss | 01/24/24 | | 24 | 1 | 4 | .250 | 0 | 2 | .000 | 0 | 0 | .000 | 1 | 2 | 3 | 1.9 | 0 | 0 | 1 | 2 | 0 | 0 | 2 | 5 |
| KENTUCKY | 01/27/24 | * | 32 | 3 | 10 | .300 | 1 | 2 | .500 | Ō | 0 | .000 | 0 | 3 | 3 | 2.0 | 1 | 0 | 1 | 5 | 1 | 0 | 7 | 5 |
| nt Missouri | 01/31/24 | | DNP | | | | | | | | | | | | | | | | | | | | | |
| at LSU | 02/03/24 | | DNP | | | | | | | | | | | | | | | | | | | | | |
| GEORGIA | 02/10/24 | * | 37 | 6 | 11 | .545 | 3 | 6 | .500 | 0 | 0 | .000 | 0 | 5 | 5 | 2.1 | 1 | 0 | 3 | 1 | 0 | 3 | 15 | 6 |
| ENNESSEE | 02/14/24 | * | 20 | 2 | 5 | .400 | 2 | 4 | .500 | Ō | 0 | .000 | 2 | 0 | 2 | 2.1 | 0 | 0 | 1 | 3 | 0 | 2 | 6 | 6 |
| ıt Mississippi St. | 02/17/24 | * | 35 | 3 | 6 | .500 | 0 | 1 | .000 | 2 | 4 | .500 | 0 | 1 | 1 | 2.0 | 0 | 0 | 4 | 1 | 0 | 0 | 8 | |
| it Texas A&M | 02/20/24 | * | 26 | Ō | 3 | .000 | 0 | i | .000 | ī | 2 | .500 | 0 | 1 | i | 2.0 | 3 | 0 | 1 | i | 0 | Ō | 1 | 5 |
| MISSOURI | 02/24/24 | * | 24 | 2 | 5 | .400 | 0 | 3 | .000 | i | 2 | .500 | 0 | Ō | 0 | 1.9 | 5 | 1 | 1 | 2 | 0 | 1 | 5 | 5 |
| /ANDERBILT | 02/27/24 | * | 36 | 7 | 12 | .583 | 3 | 6 | .500 | 2 | 2 | 1.000 | 0 | 3 | 3 | 2.0 | 1 | 0 | 3 | 2 | 0 | 1 | 19 | 6 |
| it Kentucky | 03/02/24 | * | 20 | 2 | 5 | .400 | 0 | 0 | .000 | ō | ō | .000 | Ō | 0 | 0 | 1.9 | Ö | Ö | 2 | 1 | 0 | i | 4 | 6 |
| SU | 03/06/24 | * | 32 | 6 | 7 | .857 | 2 | 2 | 1.000 | 2 | 3 | .667 | 0 | 6 | 6 | 2.0 | 0 | 0 | 4 | 3 | 1 | 3 | 16 | 6 |
| it Alabama | 03/09/24 | * | 40 | 5 | 11 | .455 | 0 | 1 | .000 | 1 | 2 | .500 | 0 | 4 | 4 | 2.1 | 4 | 0 | 3 | 2 | Ö | 1 | 11 | 6 |
| rs Vanderbilt | 03/13/24 | * | 22 | 2 | 5 | .400 | 1 | 3 | .333 | Ö | Ō | .000 | 1 | 1 | 2 | 2.1 | 1 | 0 | 2 | 3 | 0 | Ö | 5 | 6 |
| rs South Carolina | 03/14/24 | * | 15 | ō | 2 | .000 | Ö | 1 | .000 | Ö | ŏ | .000 | Ö | Ö | | 2.0 | ö | Ö | 1 | 0 | ō | 2 | 0 | 6 |
| Totals | 00/11/27 | 22 | 652 | 71 | 178 | .399 | 20 | 62 | .323 | 39 | 51 | .765 | 8 | 55 | | 2.0 | 31 | 1 | 57 | 47 | 1 | 18 | 201 | 6 |

EL ELLIS 2023-24 GAME STATS



ELLIS' PERSONAL BESTS

| POINT | S |
|--------|---------|
| eason: | 19 (2x) |

vs Vanderbilt (02/27/24) at Miami (FL) (02/11/23) Career: 33 vs Vanderbilt (02/27/24)

FG MADE

Season: 7 (2x) LAST vs Vanderbilt (02/27/24)

Career: 12 (2x) LAST at Miami (FL) (02/11/23) vs Vanderbilt (02/27/24)

FG ATTEMPTED

Season: 12 vs Vanderbilt (02/27/24)

Career: 20 (2x) LAST at Miami (FL) (02/11/23) vs Vanderbilt (02/27/24)

3-POINT FG MADE

 Season:
 3 (2x)
 LAST vs Vanderbilt (02/27/24)

 Career:
 5
 vs North Carolina (02/01/22)

 SEC:
 3 (2x)
 LAST vs Vanderbilt (02/27/24)

3-PT FG ATTEMPTS

Season: 6 (2x) LAST vs Vanderbilt (02/27/24)

Career: 11 (3x) LAST vs Appa State (11/15/22) LAST vs Vanderbilt (02/27/24) 6 (2x)

FT MADE

vs Texas A&M (01/16/24) at NC State (12/22/22) Career: 10 vs Texas A&M (01/16/24)

FT ATTEMPTED

Season: 8 (2x) LAST vs Texas A&M (01/16/24)
Career: 11 (2x) LAST at NC State (12/22/22) vs Texas A&M (01/16/24)

REBOUNDS

 Season:
 6 (2x)
 LAST vs Texas A&M (01/16/24)

 Career:
 6 (4x)
 LAST vs Texas A&M (01/16/24)

 SEC:
 6
 vs Texas A&M (01/16/24)

ASSISTS Season:

vs Old Dominion (11/13/23) **vs Western Kentucky (12/14/22)** LAST vs LSU (03/02/24) Career: 10 4 (2x) STEALS

Season: 3 (2x)
Career: 4 LAST vs LSU (03/02/24) at Kentucky (12/31/22) 3 2x) LAST vs LSU (03/02/24)

BLOCKED SHOTS

Season: 1 (3x) LAST vs Kentucky (01/27/24)

Career: 1 (5x) LAST vs Kentucky (01/27/24) vs Kentucky (01/27/24)

MINUTES

 Season:
 37:24
 vs Georgia (02/10/24)

 Career:
 40:00 (4x) LAST at Clemson (01/11/23)

 SEC:
 37:24
 vs Georgia (02/10/24)

| | | | | | | | ΞL | ELLE | CAR | REER N | CAA I | DIVIS | ION I S | MATE | STIC: | \$ | | | | | | | | | |
|----------------|----|----|------|------|-----|-----|------|------|------|--------|-------|-------|---------|------|-------|-----|-----|-----|----|-----|-----|-----|-----|------|------|
| Year | GP | GS | Min | Avg | FG | FGA | Pct | 3FG | 3FGA | Pct | FT | FTA | Pct | Off | Def | Tot | Avg | PF | FO | Ast | TO | Blk | StI | Pts | Avg |
| 2021-22 (UofL) | 32 | 9 | 656 | 20.5 | 96 | 242 | .397 | 41 | 114 | .360 | 45 | 65 | .692 | 6 | 55 | 61 | 1.9 | 47 | 0 | 51 | 45 | 0 | 12 | 278 | 8.7 |
| 2022-23 (UofL) | 32 | 32 | 1150 | 35.9 | 189 | 461 | .410 | 59 | 185 | .319 | 128 | 158 | .810 | 10 | 74 | 84 | 2.6 | 52 | 0 | 140 | 120 | 2 | 31 | 565 | 17.7 |
| 2023-24 (ARK) | 31 | 22 | 652 | 21.0 | 71 | 178 | .399 | 20 | 62 | .323 | 39 | 51 | .765 | 8 | 55 | 63 | 2.0 | 31 | 1 | 57 | 47 | 4 | 18 | 201 | 6.5 |
| TOTAL | 95 | 63 | 2458 | 25.9 | 356 | 881 | .404 | 120 | 361 | .332 | 212 | 274 | .774 | 24 | 184 | 208 | 2.2 | 130 | 1 | 248 | 212 | 6 | 61 | 1044 | 11.0 |

10 reb

10 pts

16 pts 10 reb

DOUBLE-DOUBLES (2)

G • 6-4 • 185 • Sr. (2) || Jacksonville, Ark. (Jacksonville, HS)

Including 2023-24, has TWO years of collegiate eligibility ... Major: Recreation & Sport Management ... Born on Sept. 24, 2001, in Jacksonville, Ark. ... The son Terrie Davis and grandson of Yvette Davis

2023-24 Preseason 2nd Team All-SEC by media and coaches

• 2023 SEC All-Defensive Team selection

• 3-time SEC Academic Honor Roll ... Department's Honor Roll (3.0-3.49 GPA)

• Just the ninth Razorback to reach 900+ points, 400+ rebounds, 200+ assists & 100+ steals

12/06/22 • UNC GREENSBORO 01/11/23 • ALABAMA • Joined Todd Day as the only Razorbacks with at least 1,000 pts, 500 rebs - 300 assists

Davis 1,118 pts 31st UA all-time list 528 rebs 314 assists 9th on the UA all-time assists list Dav 2.395 pts 673 rebs 319 assists

All-time Rebounds among UA "GUARDS": 1,015 Sidney Moncrief • 673 Todd Day • 528 DAVONTE DAVIS (HogStats)

• Ranks 4th in school history with 3,720 minutes played and 5th (tied) for most games played with 132.

29-of-126 (.230) made 2+ 3's made in a Gm: 10 times Davis' first 81 career games: Davis' last 47 career games: 56-of-163 (.344) made 2+ 3's made in a Gm: 16 times

2023-24 HIGHLIGHTS

• ODU: Scored a season-high 16 points

- UNCG: Had a season-high six rebounds with a team best three assists.
- STANFORD: Played a career-high 45:14 ... Hit two free throws with six seconds left to force the first overtime ... Had a steal late in the first overtime, was fouled and gave Arkansas a 3-point lead with four seconds left ... Led the team with three assists and added six rebounds.
- MEMPHIS: ECLIPSED THE 1,000-POINT PLATEAU with a 3-pointer with 1.9 seconds left on the game ... Became the 46th Razorback to reach the milestone ... Finished with 15 points, going 3-of-7 from 3-point range.
- FURMAN: Had a "typical" Devo Davis game ... Was a team-best +15 ... Threatened a triple-double with 7 points, 8 assists (tying career high) and 10 rebounds (tying career high) with ZERO TURNOVERS in 37:37 minutes played.
- LIPSCOMB: Only scored four points, but hit a key jumper in the lane with 26 seconds left to provide what proved to be the final score (69-66).
- ACU: Only scored four points (4-of-4 FT) but Coach Muss bragged on his defense, especially when forced to play the "4" and guard the post ... Played all 20 minutes of the second half
- UNCW: Stuffed the stat sheet with 14 points (making 3-of-5 3-pointers) with team highs in assists (6) and steals (3) while adding six rebounds ... 1 of 2 Hogs in double-digits in plus/minus with a team-best +21 in the 16-point win ... Down 4 in the first half, Davis made 3-straoght 3's over two minutes ... The last gave Arkansas a 1-point lead and the Hogs never trailed the rest of the game.
- TEXAS A&M: Led the team with a +10, scoring 7 points while tying for the team lead with six rebounds ... Did not commit a turnover in 32:37 played.
- SOUTH CAROLINA: GRABBED HIS 500TH CAREER REBOUND early in the second half.
- GEORGIA: Played 34:34 off the bench and tied for the team lead with a +8 ... Tied for the team lead with three assists ... Added four rebounds and two steals.

DAVONTE DAVIS 2022-24 CAME STATS

- TENNESSEE: Led the team with four assists ... His fourth helper gave him HIS 300TH CAREER ASSIST to put him in elite Razorback company.
- MIZZOU: Only scored eight points but lead the team in rebounds (9) and assists (6).
- vs VANDY: Scored 12 points, going 2-of-3 from 3-point, and tied for the team lead with three assists.

| | | | | ע | AVU | NIE | 7.1 | 15 | 2023 | -24 | G. | IME S | HAL | 15 | | | | | | | | | | |
|--------------------|----------|----|-----|----|-----|-------|-----|----|-------|-----|-----|-------|-----|----|-----|-----|----|----|----|-----|-----|-----|-----|------|
| Opponent | Date | GS | Min | FG | FGA | Pct | 3FG | 3A | Pct | FT | FTA | Pct | 0 | D | Tot | Avg | PF | FO | A | TO | Blk | StI | Pts | Avg |
| ALCORN | 11/06/23 | * | 24 | 2 | 5 | .400 | 1 | 3 | .333 | 0 | 0 | .000 | 2 | 3 | 5 | 5.0 | 3 | 0 | 5 | 0 | 0 | 1 | 5 | 5.0 |
| GARDNER-WEBB | 11/10/23 | * | 22 | 2 | 8 | .250 | 0 | 4 | .000 | 0 | 0 | .000 | 0 | 5 | 5 | 5.0 | 2 | 0 | 2 | 0 | 0 | 1 | 4 | 4.5 |
| OLD DOMINION | 11/13/23 | * | 37 | 6 | 11 | .545 | 1 | 4 | .250 | 3 | 6 | .500 | 2 | 3 | 5 | 5.0 | 0 | 0 | 2 | 0 | 0 | 1 | 16 | 8.3 |
| UNC GREENSBORO | 11/17/23 | * | 40 | 4 | 11 | .364 | 0 | 4 | .000 | 2 | 2 | 1.000 | 2 | 4 | 6 | 5.3 | 1 | 0 | 3 | 0 | 0 | 0 | 10 | 8.8 |
| vs Stanford | 11/22/23 | * | 45 | 3 | 14 | .214 | 1 | 4 | .250 | 3 | 6 | .500 | 0 | 6 | 6 | 5.4 | | 0 | 3 | 5 | 0 | 1 | 10 | 9.0 |
| vs Memphis | 11/23/23 | * | 38 | 5 | 14 | .357 | 3 | 7 | .429 | 2 | 2 | 1.000 | 0 | 3 | 3 | 5.0 | 3 | 0 | 1 | 3 | 0 | 0 | 15 | 10.0 |
| vs North Carolina | 11/24/23 | * | 23 | 0 | 0 | .000 | 0 | 0 | .000 | 0 | 0 | .000 | 0 | 1 | 1 | 4.4 | | 0 | 0 | 1 | 0 | 0 | 0 | 8.6 |
| DUKE | 11/29/23 | * | 22 | 1 | 3 | .333 | 0 | 1 | .000 | 1 | 2 | .500 | 1 | 2 | 3 | 4.3 | 0 | 0 | 2 | 2 | 0 | 1 | 3 | 7.9 |
| FURMAN | 12/04/23 | * | 38 | 2 | 5 | .400 | 1 | 2 | .500 | 2 | 2 | 1.000 | 1 | 9 | 10 | 4.9 | | 0 | 8 | 0 | 0 | 0 | 7 | 7.8 |
| vs Oklahoma | 12/09/23 | * | 23 | 2 | 6 | .333 | 0 | 1 | .000 | 0 | 0 | .000 | 3 | 1 | 4 | 4.8 | | 0 | 0 | 0 | 0 | 1 | 4 | 7.4 |
| vs Lipscomb | 12/16/23 | * | 24 | 2 | | 1.000 | 0 | 0 | .000 | 0 | 0 | .000 | 0 | 3 | 3 | 4.6 | | 0 | 3 | 4 | 0 | 0 | 4 | 7.1 |
| ABILENE CHRISTIAN | 12/21/23 | * | 36 | 0 | 4 | .000 | 0 | 0 | .000 | 4 | 4 | 1.000 | 0 | 3 | 3 | 4.5 | | 0 | 2 | 0 | 0 | 0 | 4 | 6.8 |
| UNCW | 12/30/23 | * | 36 | 5 | 7 | .714 | 3 | 5 | .600 | 1 | 2 | .500 | 3 | 3 | 6 | 4.6 | | 0 | 6 | 1 | 0 | 3 | 14 | 7.4 |
| AUBURN | 01/06/24 | | 25 | 0 | 4 | .000 | 0 | 2 | .000 | 2 | 2 | 1.000 | 0 | 1_ | 1 | 4.4 | 3 | 0 | 1_ | 2 | 0 | 0 | 2 | 7.0 |
| at Georgia | 01/10/24 | * | 32 | 3 | 6 | .500 | 0 | 2 | .000 | 1 | 1 | 1.000 | 1 | 5 | 6 | 4.5 | | 0 | 0 | 1_ | 0 | 0 | 7 | 7.0 |
| at Florida | 01/13/24 | * | 12 | 0 | 1 | .000 | 0 | 0 | .000 | 0 | 0 | .000 | 0 | 0 | 0 | 4.2 | 2 | 0 | 0 | 0 | 0 | 0 | 0 | 6.6 |
| TEXAS A&M | 01/16/24 | * | 33 | 3 | 6 | .500 | 1 | 3 | .333 | 0 | 0 | .000 | 1 | 5 | 6 | 4.3 | 4 | 0 | 1_ | 0 | 0 | 0 | 7 | 6.6 |
| SOUTH CAROLINA | 01/20/24 | * | 34 | 3 | 13 | .231 | 0 | 4 | .000 | 2 | 2 | 1.000 | 0 | 3 | 3 | 4.2 | 1 | 0 | 1 | 0 | 0 | 1 | 8 | 6.7 |
| at Ole Miss | 01/24/24 | * | 7 | 0 | 1 | .000 | 0 | 0 | .000 | 0 | 0 | .000 | 0 | 0 | 0 | 4.0 | 0 | 0 | 0 | 1 | 0 | 0 | 0 | 6.3 |
| KENTUCKY | 01/27/24 | | | | | | | | | | | | | | | | | | | | | | | |
| at Missouri | 01/31/24 | | | | | | | | | | | | | | | | | | | | | | | |
| at LSU | 02/03/24 | | | | | | | | | | | | | | | | | | | | | | | |
| GEORGIA | 02/10/24 | | 35 | 1 | | 1.000 | 1 | 1_ | 1.000 | 1 | 2 | .500 | 1 | 3 | 4 | 4.0 | 2 | | 3 | 1 | 0 | 2 | 4 | 6.2 |
| TENNESSEE | 02/14/24 | * | 40 | 4 | 9 | .444 | 0 | 2 | .000 | 0 | 0 | .000 | 1 | 2 | 3 | 4.0 | | 0 | 4 | 0 | 0 | 2 | 8 | 6.3 |
| at Mississippi St. | 02/17/24 | * | 25 | 3 | 6 | .500 | 2 | 3 | .667 | 0 | 1 | .000 | 0 | 0 | 0 | 3.8 | _ | 0 | 0 | _1_ | 0 | 0 | 8 | 6.4 |
| at Texas A&M | 02/20/24 | * | 7 | 0 | 0 | .000 | 0 | 0 | .000 | 0 | 0 | .000 | 0 | 0 | 0 | 3.6 | | 0 | 0 | 2 | 0 | 0 | 0 | 6.1 |
| MISSOURI | 02/24/24 | * | 34 | 2 | 8 | .250 | 0 | 4 | .000 | 4 | 4 | 1.000 | 2 | 7 | 9 | 3.8 | | 0 | 6 | 2 | _1_ | 1 | 8 | 6.2 |
| VANDERBILT | 02/27/24 | * | 13 | 0 | 3 | .000 | 0 | 1_ | .000 | 0 | 0 | .000 | 0 | 2 | 2 | 3.8 | | 0 | 1_ | 1 | 0 | 0 | 0 | 5.9 |
| at Kentucky | 03/02/24 | | 26 | 1 | 4 | .250 | 0 | 1_ | .000 | 2 | 2 | 1.000 | 0 | 2 | 2 | 3.7 | | 0 | 2 | 1 | 0 | 3 | 4 | 5.8 |
| LSU | 03/06/24 | | 12 | 0 | 1 | .000 | 0 | 1_ | .000 | 3 | 4 | .750 | 0 | 1 | 1 | 3.6 | | 0 | 0 | 2 | 0 | 1 | 3 | 5.7 |
| at Alabama | 03/09/24 | | 30 | 0 | 3 | .000 | 0 | 3 | .000 | 2 | 2 | 1.000 | 0 | 3 | 3 | 3.6 | | 0 | 2 | 0 | 0 | 1 | 2 | 5.6 |
| vs Vanderbilt | 03/13/24 | | 32 | 4 | 9 | .444 | 2 | 3 | .667 | 2 | 2 | 1.000 | 0 | 0 | 0 | 3.4 | 5 | 1 | 3 | 1 | 0 | 1 | 12 | 5.8 |
| vs South Carolina | 03/14/24 | | 21 | 4 | 6 | .667 | 0 | 1 | .000 | 0 | 0 | .000 | 1 | 2 | 3 | 3.4 | | 0 | 0 | 3 | 0 | 1 | 8 | 5.9 |
| Totals | | 23 | 826 | 62 | 171 | .363 | 16 | 66 | .242 | 37 | 48 | .771 | 21 | 82 | 103 | 3.4 | 74 | 1 | 61 | 34 | 1 | 22 | 177 | 5.9 |
| | | | | | | | | | | | | | | | | | | | | | | | | |



DAVIS' PERSONAL BESTS

| POINT | S | |
|--------|----|----------------------------|
| eason: | 16 | vs Old Dominion (11/13/23) |
| areer: | 26 | vs Oklahoma (12/11/21) |
| EC: | 20 | vs Georgia (01/09/21) |

FG MADE vs Old Dominion (11/13/23) Season: 6 Career: 9 (3x) LAST vs Kansas (03/18/23) vs Georgia (01/09/21)

FG ATTEMPTED

| Season: | | |
|---------|-------|------------------------|
| Career: | 21 | vs Oklahoma (12/11/21) |
| SEC: | 18 | at LSU (12/28/22) |
| 2-DAI | NT FG | MARE |

Season: 3 (2x) LAST vs UNC Wilmington (12/30/23) Career: 4 (4x) LAST at Texas A&M (02/15/23) 4 (3x) LAST at Texas A&M (02/15/23)

3-PT FG ATTEMPTS vs Memphis (11/23/23) Season:

10 (2x) LAST at Texas A&M (02/15/23) Career: 10 (2x) LAST at Texas A&M (02/15/23) FT MADE LAST vs Stanford (11/22/23 3 (2x) Season: at Texas A&M (01/08/22)

Career: at Texas A&M (01/08/22)

FT ATTEMPTED LAST vs Stanford (11/22/23) Season: 6 (2x) Career: 10 at Texas A&M (01/08/22) at Texas A&M (01/08/22) 10

REBOUNDS

vs Furman (12/804/23) Season: 10 Career: 10 (4x) LAST vs Furman (12/04/23) vs Alabama (01/11/23) 10

ASSISTS

vs Furman (12/04/23) Season: 8 (2x) LAST vs Furman (12/04/23) Career: SFC: 7 (2x) LAST at Kentucky (02/07/23)

STEALS

vs UNC Wilmington (12/30/23) Season: Career: 5 (2x) LAST vs Bradley (12/17/22) vs Auburn (02/08/22)

BLOCKED SHOTS

Season: Career: 2 vs Colgate (03/19/21) 1 (4x) LAST vs Alabama (01/11/23)

MINUTES

Season: 45:14 vs Stanford (11/22/23) 45:14 vs Stanford (11/22/23) 40:00 (3x) LAST vs Tennessee (02/14/24)

| | | | | | | | | DA | VONT | E DAV | is ca | सम्बद्ध | STATI | <u>STIC:</u> | 5 | | | | | | | | | | |
|---------|-----|----|------|------|-----|------|------|-----|------|-------|-------|---------|-------|--------------|-----|-----|-----|-----|----|-----|-----|-----|-----|------|------|
| Year | GP | GS | Min | Avg | FG | FGA | Pct | 3FG | 3FGA | Pct | FT | FTA | Pct | 0ff | Def | Tot | Avg | PF | FO | Ast | TO | Blk | Stl | Pts | Avg |
| 2020-21 | 30 | 17 | 716 | 23.9 | 109 | 229 | .476 | 2 | 13 | .154 | 34 | 45 | .756 | 36 | 98 | 134 | 4.5 | 70 | 0 | 64 | 48 | 5 | 35 | 254 | 8.5 |
| 2021-22 | 37 | 14 | 1021 | 27.6 | 114 | 266 | .429 | 20 | 74 | .270 | 58 | 82 | .707 | 42 | 96 | 138 | 3.7 | 95 | 1 | 102 | 67 | 0 | 35 | 306 | 8.3 |
| 2022-23 | 35 | 31 | 1157 | 33.1 | 144 | 347 | .415 | 47 | 136 | .346 | 46 | 64 | .719 | 24 | 129 | 153 | 4.4 | 91 | 4 | 87 | 72 | 4 | 48 | 381 | 10.9 |
| 2023-24 | 30 | 23 | 826 | 27.5 | 62 | 171 | .363 | 16 | 66 | .242 | 37 | 48 | .771 | 21 | 82 | 103 | 3.4 | 74 | 1 | 61 | 34 | 1 | 22 | 177 | 5.9 |
| TOTAL | 132 | 85 | 3720 | 28.2 | 429 | 1013 | .423 | 85 | 289 | .294 | 175 | 239 | .732 | 123 | 405 | 528 | 4.0 | 330 | 6 | 314 | 221 | 10 | 140 | 1118 | 8.5 |

G • 6-5 • 195 • So. (3) || Morrilton, Ark. (Morrilton HS)

Including 2023-24, has THREE years of collegiate eligibility ... Major: Arts & Sciences ... Born on Nov. 17, 2003, in Morrilton, Ark. ... The son of Craig and Gail Pinion

- Made the Department's Honor Roll (3.0-3.49 GPA) for Fall 2022 and Fall 2023.
- · Made his first 11 career free throw attempts (7-of-7 last year and his first four this tear) before missing his first attempt vs Gardner-Webb

2023-24 HIGHLIGHTS

- ALCORN: Had a career-high two steals
- OKLAHOMA: Had a productive five minutes with four points, a rebound, a steal and was +8.
- LIPSCOMB: Earned his first career start.
- @ FLORIDA: Played a then season-high 21:30 and was praised for his effort in the loss Scored a season-high 12 points, making two 3-pointers and a career-high tying 4-of-4 at the line Added an assist, a steal and a blocked shot
- @ OLE MISS: Played a season-high 21"44 and scored in double digits for the second time for the season with 10 points (making two 3's) ... Had a career-high three blocked shots and had an SEC-high two assists.

| Opponent | Date | GS Min | FG | FGA | Pct | 3FG | 3A | Pct | FT | FTA | Pct | 0 | D | Tot | Avg | PF | F0 | A | T0 | Blk | StI | Pts | Avg |
|--------------------|----------|--------|----|------|------|-----|----|------|-----|-----|-------|---|-----|-----|-----|----|----|---|-----|-----|-----|-----|-----|
| ALCORN | 11/06/23 | 12 | 1 | 3 | .333 | 1 | 2 | .500 | 4 | 4 | 1.000 | 0 | 1 | | 1.0 | 0 | | 0 | 0 | 1 | 2 | 7 | 7.0 |
| GARDNER-WEBB | 11/10/23 | 8 | 2 | 3 | .667 | 0 | 0 | .000 | - 1 | 2 | .500 | 0 | 0 | 0 | 0.5 | 0 | 0 | 0 | 0 | 1 | 0 | 5 | 6.0 |
| OLD DOMINION | 11/13/23 | DNP | | | | | | | | | | | | | | | | | | | | | |
| UNC GREENSBORO | 11/17/23 | 3 | 0 | 1 | .000 | 0 | 1 | .000 | 0 | 0 | .000 | 0 | 0 | | 0.3 | 0 | 0 | 0 | 0 | 0 | 0 | 0 | 4.0 |
| vs Stanford | 11/22/23 | 3 | 0 | 0 | .000 | 0 | 0 | .000 | 0 | 0 | .000 | 0 | - 1 | 1 | 0.5 | 1 | 0 | 0 | 0 | 0 | 0 | 0 | 3.0 |
| vs Memphis | 11/23/23 | 0 | 0 | 0 | .000 | 0 | 0 | .000 | 0 | 0 | .000 | 0 | 0 | 0 | 0.4 | 0 | 0 | 0 | 0 | 0 | 0 | 0 | 2.4 |
| vs North Carolina | 11/24/23 | 2 | 0 | 0 | .000 | 0 | 0 | .000 | 0 | 0 | .000 | 0 | 0 | 0 | 0.3 | 1 | 0 | 0 | 0 | 0 | 0 | 0 | 2.0 |
| DUKE | 11/29/23 | DNP | | | | | | | | | | | | | | | | | | | | | |
| FURMAN | 12/04/23 | DNP | | | | | | | | | | | | | | | | | | | | | |
| vs Oklahoma | 12/09/23 | 5 | 1 | | .333 | 0 | 2 | .000 | 2 | 3 | .667 | 0 | 1 | | 0.4 | | 0 | 0 | - 1 | 0 | 1 | 4 | 2.3 |
| vs Lipscomb | 12/16/23 | * 2 | 0 | 0 | .000 | 0 | 0 | .000 | 0 | 0 | .000 | 0 | 0 | 0 | 0.4 | 0 | 0 | 0 | 0 | 0 | 0 | 0 | 2.0 |
| ABILENE CHRISTIAN | 12/21/23 | DNP | | | | | | | | | | | | | | | | | | | | | |
| UNCW | 12/30/23 | 2 | 0 | | .000 | 0 | 1 | .000 | 0 | 0 | .000 | 0 | 0 | | 0.3 | 1 | 0 | 0 | 0 | 0 | 0 | 0 | 1.8 |
| AUBURN | 01/06/24 | 6 | 0 | 0 | .000 | 0 | 0 | .000 | 0 | 0 | .000 | 0 | 2 | 2 | 0.5 | 0 | 0 | 0 | 2 | 0 | 0 | 0 | 1.6 |
| at Georgia | 01/10/24 | DNP | | | | | | | | | | | | | | | | | | | | | |
| at Florida | 01/13/24 | 21 | 3 | 7 | .429 | 2 | 4 | .500 | 4 | 4 | 1.000 | 0 | 2 | 2 | 0.6 | 2 | 0 | 1 | 2 | 1 | 1 | 12 | 2.5 |
| TEXAS A&M | 01/16/24 | DNP | | | | | | | | | | | | | | | | | | | | | |
| SOUTH CAROLINA | 01/20/24 | 2 | 1 | 11 | .000 | 0 | 0 | .000 | 0 | 0 | .000 | 1 | 0 | 1 | 0.7 | 0 | 0 | 0 | 0 | 0 | 0 | 2 | 2.5 |
| at Ole Miss | 01/24/24 | 22 | 3 | | .500 | 2 | 5 | .400 | 2 | 2 | 1.000 | 0 | 1 | | 0.7 | 3 | | 2 | 0 | 3 | 0 | 10 | 3.1 |
| KENTUCKY | 01/27/24 | 2 | 0 | 1 | .000 | 0 | 1 | .000 | 0 | 0 | .000 | 0 | 0 | 0 | 0.6 | 0 | 0 | 0 | 0 | 0 | 0 | 0 | 2.9 |
| at Missouri | 01/31/24 | DNP | | | | | | | | | | | | | | | | | | | | | |
| at LSU | 02/03/24 | 9 | 0 | 2 | .000 | 0 | 1 | .000 | 2 | 2 | 1.000 | 0 | 2 | 2 | 0.7 | 1 | 0 | 0 | 0 | 0 | 0 | 2 | 2.8 |
| GEORGIA | 02/10/24 | DNP | | | | | | | | | | | | | | | | | | | | | |
| TENNESSEE | 02/14/24 | 3 | 1 | 2 | .500 | 0 | 1 | .000 | - 1 | 1 | 1.000 | 0 | 0 | 0 | 0.7 | 1 | 0 | 0 | 1 | 0 | 0 | 3 | 2.8 |
| at Mississippi St. | 02/17/24 | 0 | 0 | 0 | .000 | 0 | 0 | .000 | 0 | 0 | .000 | 0 | 0 | 0 | 0.6 | 0 | 0 | 0 | 0 | 0 | 0 | 0 | 2.6 |
| at Texas A&M | 02/20/24 | DNP | | | | | | | | | | | | | | | | | | | | | |
| MISSOURI | 02/24/24 | DNP | | | | | | | | | | | | | | | | | | | | | |
| VANDERBILT | 02/27/24 | 0 | 0 | 0 | .000 | 0 | 0 | .000 | 0 | 0 | .000 | 0 | 0 | 0 | 0.6 | 0 | 0 | 0 | 0 | 0 | 0 | 0 | 2.5 |
| at Kentucky | 03/02/24 | DNP | | | | | | | | | | | | | | | | | | | | | |
| LSU | 03/06/24 | 0 | 0 | 0 | .000 | 0 | 0 | .000 | 0 | 0 | .000 | 0 | 0 | 0 | 0.6 | 0 | 0 | 0 | 0 | 0 | 0 | 0 | 2.4 |
| at Alabama | 03/09/24 | DNP | | | | | | | | | | | | | | | | | | | | | |
| vs Vanderbilt | 03/13/24 | DNP | | | | | | | | | | | | | | | | | | | | | |
| vs South Carolina | 03/14/24 | DNP | | | | | | | | | | | | | | | | | | | | | |
| Totals | | 1 102 | 12 | 30 . | .400 | 5 | 18 | .278 | 16 | 18 | .889 | 1 | 10 | 11 | 0.6 | 12 | 0 | 3 | 6 | 6 | 4 | 45 | 2.4 |

JOSEPH PINION 2023-24 GAME STATS



| PINI | ON'S PER | RSONAL | BESTS |
|------|----------|--------|-------|

| PO | IN | TS |
|----|----|----|
| | | |

at Florida (01/13/24) Season: Career: 13 (2x) LAST vs Ole Miss (01/21/23) vs Ole Miss (01/21/

13 (2x) FG MADE

LAST at Ole Miss (01/24/24) Season: 3 (2x) Career: 5 vs Ole Miss (01/21/23)

vs Ole Miss (01/21/23) **FG ATTEMPTED**

at Florida (01/13/24) Season: Career: 10 vs Ole Miss (01/21/23) vs Ole Miss (01/21/23)

3-POINT FG MADE

LAST at Ole Miss (01/24/24) Season: 2 (2x) Career: 3 (2x) LAST vs Ole Miss (01/21/23) 3 (2x) LAST vs Ole Miss (01/21/23)

3-PT FG ATTEMPTS Season: 5 LAST at Ole Miss (01/24/24)

Career: 6 (2x) LAST vs Ole Miss (01/21/23) 6 (2x) LAAST vs Ole Miss (01/21/23) FT MADE

LAST at Florida (01/13/24) Season: 4(2x) Career: 4 (2x) LAST at Florida (01/13/23)
SEC: 4 at Florida (01/13/24)

FT ATTEMPTED

Season: 4 (2x) LAST at Florida (U)(13/24)

Career: 4 (4x) LAST at Florida (01/13/23)

at Florida (01/13/24) REBOUNDS

Season:

LAST at Florida (01/13/24) 2 (2x) Career: 5 vs Ole Miss (01/21/23) vs Ole Miss (01/21/23)

ASSISTS

at Ole Miss (01/24/24) Season: Career: vs UNC Asheville (12/21/22) at Ole Miss (01/24/24) STEALS

Season:

vs Alcorn State (11/06/23) vs Alcorn State (11/06/23) LAST at Florida (01/13/24) Career: 2 1(4x) **BLOCKED SHOTS**

Season:

at Ole Miss (01/24/24) Career: 3 at Ole Miss (01/24/24) at Ole Miss (01/24/24)

MINUTES

Season: 21:44 at Ole Miss (01/24/24) Career: 27:28 vs Missouri (01/04/23) 27:28 vs Missouri (01/04/23)

| | | | | | | | | JO | SEPH | PINIO | N CA | सम्बद्ध | STATI | STICS | 3 | | | | | | | | | | |
|---------|----|----|-----|-----|----|-----|------|-----|------|-------|------|---------|-------|-------|-----|-----|-----|----|----|-----|----|-----|-----|-----|-----|
| Year | GP | GS | Min | Avg | FG | FGA | Pct | 3FG | 3FGA | Pct | FT | FTA | Pct | Off | Def | Tot | Avg | PF | F0 | Ast | TO | Blk | Stl | Pts | Avg |
| 2022-23 | 24 | 0 | 144 | 6.0 | 21 | 45 | .467 | 13 | 32 | .406 | 7 | 7 | 1.000 | 4 | 11 | 15 | 0.6 | 20 | 0 | 3 | 0 | 1 | 6 | 62 | 2.6 |
| 2023-24 | 19 | 1 | 102 | 5.4 | 12 | 30 | .400 | 5 | 18 | .278 | 16 | 18 | .889 | 1 | 10 | 11 | 0.6 | 12 | 0 | 3 | 6 | 6 | 4 | 45 | 2.4 |
| TOTAL | 45 | 1 | 250 | 5.6 | 33 | 77 | .429 | 18 | 52 | .346 | 23 | 25 | .920 | 5 | 22 | 27 | 0.6 | 33 | 0 | 6 | 6 | 7 | 10 | 107 | 2.4 |

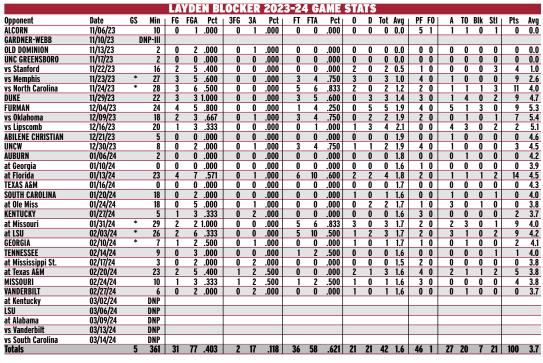
G • 6-2 • 180 • Fr. (4) || Little Rock, Ark. (Sunrise (Kan.) Christian Academy)

Including 2023-24, has FOUR years of collegiate eligibility ... Major: Arts & Sciences ... Born on July 2, 2005 in Memphis, Tenn. ... Son of Lenard and Shrepre Blocker ... Has twp brothers: Landren and Langsten

- The seventh-highest high school prospect Arkansas has been signed by ESPN (#1 overall) ... Was #24 nationally by Rivals
- Missed his first 11 3-pointers of the season before making his first at Texas A&M ... Added another versus Missouri

2023-24 HIGHLIGHTS

- STANFORD: Had a breakout game, providing a spark off the bench and offensive rebounding ... Led the team with three teams ... Scored his first collegiate points ... Grabbed two rebonds (both offensive).
- MEMPHIS: Earned his first career start and responded with nine points and season-high three rebounds (all offensive)
- UNC: Drew his second straight start and once again came away with three steals ... Turned in his first double-digit scoring effort with 11 points (5-of-6 FT) ... Had a steal and breakaway dunk to end the first half for a 3-point Razorback lead .. Had two rebounds (both offensive).
- DUKE: Scored nine points, making all three of his field goal attempts ... Added two steals and grabbed his first three defensive rebounds.
- FURMAN: Had season-high in rebounds (5), assists (5) and blocked shots (3) ... Led the team at +11 in the second half and he was 3-of-3 from the field with four assists and two blocked shots.
- @ FLORIDA: Led the team in scoring with a career-high 14 points (4-of7 FG and 6-of-10 FT) ... Added four rebounds, two steals and a blocked shot.
- @ OLE MISS: Led the team with three assists and added two rebounds and a blocked shot.
- @ MIZZOU: Drew the start and responded with nine points, going 2-of-2 from the field and 5-of-6 at the line, with three offensive rebounds.
- @ LSU: Was a team-best -4, playing 25:07 in the 21-pont loss ... Tied SEC highs with three assists, two steals and 10 free throw attempts.
- @ TEXAS A&M: Made his first career 3-pointer (entered the game 0-of-11) ... Added three rebounds (two offensive) with two assists and two steals ... Led the team with a +17 in 23:01 played.





| ER'S PER | |
|----------|--|
| | |
| | |
| | |
| | |

| POINT | S | |
|---------|----|-----------------------|
| Career: | 14 | at Florida (01/13/24) |
| SEC: | 14 | at Florida (01/13/24) |
| | | |

Career: 4 (2x) LAST at Florida (01/13/24) SFC: 4 at Florida (01/13/24)

FG ATTEMPTED
Career: 7 at Florida (01/13/24)
SEC: 7 at Florida (01/13/24)

SEC: 7 at Florida (01/13/24) **3-POINT FG MADE**Career: 1 (2x) LAST vs Missouri (02/24/24)

SEC: 1 (2x) LAST vs Missouri (02/24/24)

3-PT FG ATTEMPTS

Career: 2 (4x) LAST vs Missouri (02/24/24)

SEC: 2 (4x) LAST vs Missouri (02/24/24)

FT MADE
Career: 6 at Florida (01/13/24)

SEC: 6 at Florida (01/13/24)

FT ATTEMPTED

Career: 10 (2x) LAST at LSU (02/03/24)

SEC: 10 (2x) at LSU (02/03/24) **REBOUNDS**Career: 5 vs Furman (12/04/23)

SEC: 4 at Florida (01/13/24)

ASSISTS

Career: 5 vs Furman (12/04/23)

SEC: 3 (2x) LAST at LSU (02/03/24)

STEALS

Carper: 3 (2x) LAST vs North Carolina (

Career: 3 (2x) LAST vs North Carolina (11/24/23)
SEC: 2 (3x) LAST at Texas A&M (02/20/24)
BLOCKED SHOTS

Career: 3 vs Furman (12/04/23)
SEC: 1 (2x) LAST at Texas A&M (02/20/24)
MINUTES

Career: 28:38 vs North Carolina (11/24/23) SEC: 25:07 at LSU (02/03/24)

| LAYDEN BLOCKER CAREER STATISTICS | | | | | | | | | | | | | | | | | | | | | | | | |
|----------------------------------|----|----|-----|------|----|-----|------|-----|------|------|----|-----|------|-----|-----|-----|-----|-------|-----|----|-----|-----|-----|-----|
| Year | GP | GS | Min | Avg | FG | FGA | Pct | 3FG | 3FGA | Pct | FT | FTA | Pct | 0ff | Def | Tot | Avg | PF F0 | Ast | TO | Blk | Stl | Pts | Avg |
| 2023-24 | 27 | 5 | 361 | 13.4 | 31 | 77 | .403 | 2 | 17 | .118 | 36 | 58 | .621 | 21 | 21 | 42 | 1.6 | 46 1 | 27 | 20 | 7 | 21 | 100 | 3.7 |

Pronounced: Duh-nah-SHAY

The 2023-24 season is his final year of collegiate eligibility ... Graduated from Southern Miss (Summer '23) - Liberal Studies ... Pursuing a second undergraduate degree from Arkansas in Arts & Sciences ... Born on May 29, 2000, in Columbus, Miss. ... Son of Desi and Denise Harris ... Brothers: Devontess & Desi Jr.

• On the Department's AD Honor Roll (3.5-3.99 GPA) for Fall 2023.

2023-24 HIGHLIGHTS

- ALCORN: Pulled down seven rebounds in 12 minutes played, going 3-of-6 from the line.
- @ OLE MISS: Recorded his first start as a Razorback and played a season-high 13:08 ... Scored two points

CAREER DOUBLE-DOUBLES (3)

| | | ,-, |
|-----------------------------|----------|--------|
| SENIOR (at Southern Miss) | | (3) |
| 01/26/23 • ARKANSAS STATE | 11 pts | 10 reb |
| 02/24/23 • at Texas State | * 14 pts | 10 reb |
| 03/04/23 • vs South Alabama | * 18 pts | 12 reb |

* - Consecutive games



| • • | D 1 | | | | | - N - 1 | | ٠. | D / - | | | D 4 | | 12 | | | | F0 ! | | 70 | DII. | 011 | D. | _ |
|--------------------|----------|----|-----|-----|-----|---------|-----|----|-------|---|-----|------|---|----|-----|-----|----|------|----|----|------|-----|-----|-----|
| Opponent | Date | GS | Min | FG | FGA | Pct | 3FG | 3A | Pct | | FTA | Pct | 0 | | Tot | | PF | | A_ | | Blk | StI | Pts | Avg |
| ALCORN | 11/06/23 | | 12 | _1_ | 2 | .500 | 0 | 0 | .000 | 3 | 6 | .500 | 3 | 4 | _7 | 7.0 | | 0 | 2 | 2 | 0 | 0 | 5 | 5.0 |
| GARDNER-WEBB | 11/10/23 | | 2 | 0 | 0 | .000 | 0 | 0 | .000 | 0 | 2 | .000 | 0 | 0 | 0 | 3.5 | 0 | 0 | 1_ | _1 | 0 | 0 | 0 | 2.5 |
| OLD DOMINION | 11/13/23 | | DNP | | | | | | | | | | | | | | | _ | | | | | | |
| UNC GREENSBORO | 11/17/23 | | DNP | | | | | | | | | | | | | | | | | | | | | |
| vs Stanford | 11/22/23 | | DNP | | | | | | | | | | | | | | | | | | | | | |
| vs Memphis | 11/23/23 | | DNP | | | | | | | | | | | | | | | | | | | | | |
| vs North Carolina | 11/24/23 | | 0 | 0 | 0 | .000 | 0 | 0 | .000 | 0 | 0 | .000 | 0 | 0 | 0 | 2.3 | 0 | 0 | 0 | 0 | 0 | 0 | 0 | 1.7 |
| DUKE | 11/29/23 | | DNP | | | | | | | | | | | | | | | | | | | | | |
| FURMAN | 12/04/23 | | DNP | | | | | | | | | | | | | | | | | | | | | |
| vs Oklahoma | 12/09/23 | | DNP | | | | | | | | | | | | | | | | | | | | | |
| vs Lipscomb | 12/16/23 | | 0 | 0 | 0 | .000 | 0 | 0 | .000 | 0 | 0 | .000 | 0 | 0 | 0 | 1.8 | 0 | 0 | 0 | 0 | 0 | 0 | 0 | 1.3 |
| ABILENE CHRISTIAN | 12/21/23 | | DNP | | | | | | | | | | | | | | | | | | | | | |
| UNCW | 12/30/23 | | 2 | 0 | 0 | .000 | 0 | 0 | .000 | 0 | 0 | .000 | 0 | 0 | 0 | 1.4 | 0 | 0 | 0 | 0 | 0 | 0 | 0 | 1.0 |
| AUBURN | 01/06/24 | | 3 | 0 | 1 | .000 | 0 | 0 | .000 | 0 | 0 | .000 | 0 | 0 | 0 | 1.2 | 0 | 0 | 0 | 0 | 0 | 0 | 0 | 0.8 |
| at Georgia | 01/10/24 | | DNP | | | | | | | | | | | | | | | | | | | | | |
| at Florida | 01/13/24 | | 4 | 0 | 0 | .000 | 0 | 0 | .000 | 0 | 0 | .000 | 0 | 0 | 0 | 1.0 | 0 | 0 | 0 | 0 | 0 | 0 | 0 | 0.7 |
| TEXAS A&M | 01/16/24 | | DNP | | | | | | | | | | | | | | | | | | | | | |
| SOUTH CAROLINA | 01/20/24 | | 1 | 0 | 0 | .000 | 0 | 0 | .000 | 0 | 0 | .000 | 0 | 0 | 0 | 0.9 | 0 | 0 | 0 | 0 | 0 | 0 | 0 | 0.6 |
| at Ole Miss | 01/24/24 | * | 13 | 1 | 1 | 1.000 | 0 | 0 | .000 | 0 | 0 | .000 | 1 | 0 | 1 | 0.9 | 0 | 0 | 0 | 0 | 1 | 0 | 2 | 0.8 |
| KENTUCKY | 01/27/24 | | DNP | | | | | | | | | | | | | | | | | | | | | |
| at Missouri | 01/31/24 | | 0 | 0 | 0 | .000 | 0 | 0 | .000 | 0 | 0 | .000 | 0 | 0 | 0 | 0.9 | | 0 | 0 | 0 | 0 | 0 | 0 | 0.8 |
| at LSU | 02/03/24 | | 11 | 0 | 0 | .000 | 0 | 0 | .000 | 0 | 0 | .000 | 0 | 1 | 1 | 0.8 | 3 | 0 | 0 | 0 | 0 | 0 | 0 | 0.6 |
| GEORGIA | 02/10/24 | | DNP | | | | | | | | | | | | | | | | | | | | | |
| TENNESSEE | 02/14/24 | | DNP | | | | | | | | | | | | | | | | | | | | | |
| at Mississippi St. | 02/17/24 | | DNP | | | | | | | | | | | | | | | | | | | | | |
| at Texas A&M | 02/20/24 | | DNP | | | | | | | | | | | | | | | | | | | | | |
| MISSOURI | 02/24/24 | | DNP | | | | | | | | | | | | | | | | | | | | | |
| VANDERBILT | 02/27/24 | | DNP | | | | | | | | | | | | | | | | | | | | | |
| at Kentucky | 03/02/24 | | DNP | | | | | | | | | | | | | | | | | | | | | |
| LSU | 03/06/24 | | DNP | | | | | | | | | | | | | | | | | | | | | |
| at Alabama | 03/09/24 | | DNP | | | | | | | | | | | | | | | | | | | | | |
| vs Vanderbilt | 03/13/24 | | DNP | | | | | | | | | | | | | | | | | | | | | |
| vs South Carolina | 03/14/24 | | DNP | | | | | | | | | | | | | | | | | | | | | |
| Totals | | 1 | 48 | 2 | 4 | .500 | 0 | 0 | .000 | 3 | 8 | .375 | 4 | 5 | 9 | 0.8 | 4 | 0 | 3 | 3 | 1 | 0 | 7 | 0.6 |

DENIJAY HARRIS 2023-24 GAME STATS

HARRIS' PERSONAL BESTS

| POINT | S | |
|---------|----|------------------------------|
| Season: | 5 | vs Alcorn State (11/06/23) |
| Career: | 22 | at Arkansas State (01/23/23) |
| CEC. | 2 | at Olo Micc (01/24/24) |

| JLU. | ۷. | at the Miss (01/24/24) |
|---------|--------|-----------------------------|
| FG MA | \DE | |
| Season: | 1 (2x) | LAT at Ole Miss (01/24/24) |
| C | 10 | at Automana Chata (01/22/22 |

| Career: | 10 | at Arkansas State (01/23/23) | | | | | |
|--------------|----|------------------------------|--|--|--|--|--|
| SEC: | 1 | at Ole Miss (01/24/24) | | | | | |
| FG ATTEMPTED | | | | | | | |

| Season: | 2 | vs Alcorn State (11/06/23) |
|---------|--------|------------------------------|
| Career: | 15 | at Arkansas State (01/23/23) |
| SEC: | 1 (2x) | at Ole Miss (01/24/24) |

3-POINT FG MADE

| areer: | SEC: |
ATTEMDT |
|--------|------|-------------|
| | | |
| | | |

| Season. | | |
|---------|--------|----------------------------|
| Career: | 1 (2x) | LAST at Liberty (11/18/22) |

FT MADE

| Season: | 3 | vs Alcorn State (11/06/23) |
|---------|--------|----------------------------|
| Career: | 5 (2x) | LAST vs UTEP (02/19/22) |
| | | |

FT ATTEMPTED

| seasuii. | U | VS AICULII State (11/00/23) |
|----------|---|-----------------------------|
| Career: | 7 | vs UAB (02/02/22) |
| SEC: | | |

REBOUNDS

| Season: | 1 | vs Alcorn State (11/06/23) |
|---------|--------|--------------------------------|
| Career: | 14 | vs Georgia Southern (02/18/23) |
| SEC: | 1 (2x) | LAST at LSU (02/03/24) |

ASSISTS

| Season: | 2 | vs Alcorn State (11/06/23) |
|---------|---|----------------------------|
| Career: | 3 | at Rice (02/26/22) |

SEC: STEALS

| Season: | | |
|---------|---|-------------------------|
| Career: | 3 | vs UL Monroe (12/19/20) |
| CEC. | | |

BLOCKED SHOTS

Season: 1 at Ole Miss (01/24/24)

Career: 1 (13x) LAST at Ole Miss (01/24/24)

MINUTES Season: 13:08

| Jeason. | 13.00 | at the Miss (th/L4/L4) |
|---------|-------|-----------------------------|
| Career: | 37:35 | vs South Alabama (03/04/23) |
| SEC: | 13:08 | at Ole Miss (01/24/24) |

| | | | | | | DENIJAY HARRIS CAREER STATISTICS | | | | | | | | | | | | | | | | | | | |
|---------------|----|----|------|------|-----|----------------------------------|------|-----|------|------|----|-----|------|-----|-----|-----|-----|-----|----|-----|-----|-----|-----|-----|-----|
| Year | GP | GS | Min | Avg | FG | FGA | Pct | 3FG | 3FGA | Pct | FT | FTA | Pct | Off | Def | Tot | Avg | PF | F0 | Ast | TO | Blk | Stl | Pts | Avg |
| 2020-21 (USM) | 22 | 8 | 376 | 17.1 | 29 | 60 | .483 | 0 | 1 | .000 | 16 | 26 | .615 | 31 | 66 | 97 | 4.4 | 25 | 0 | 9 | 21 | 2 | 13 | 74 | 3.4 |
| 2021-22 (USM) | 32 | 13 | 458 | 14.3 | 36 | 78 | .462 | 0 | 0 | .000 | 20 | 34 | .588 | 21 | 54 | 75 | 2.3 | 45 | 0 | 20 | 32 | 5 | 14 | 92 | 2.9 |
| 2022-23 (USM) | 28 | 22 | 676 | 24.1 | 104 | 185 | .562 | 0 | 1 | .000 | 40 | 59 | .678 | 52 | 107 | 159 | 5.7 | 33 | 0 | 17 | 44 | 5 | 16 | 248 | 8.9 |
| 2023-24 (ARK) | 11 | 1 | 48 | 4.4 | 2 | 4 | .500 | 0 | 0 | .000 | 3 | 8 | .375 | 4 | 5 | 9 | 0.8 | 4 | 0 | 3 | 3 | 1 | 0 | 7 | 0.6 |
| TOTAL | 93 | 44 | 1558 | 16.8 | 171 | 327 | .523 | 0 | 1 | .000 | 79 | 127 | .622 | 108 | 232 | 340 | 3.7 | 107 | 0 | 49 | 100 | 13 | 43 | 421 | 4.5 |

F • 6-8 • 210 • Grad. Sr. (1) || Memphis, Tenn. (Wooddale HS / Memphis)

2023-24 is his final year of collegiate eligibility ... Graduated from Memphis (2023) - Interdisciplinary Studies ... Pursuing a second undergraduate degree from Arkansas in Arts & Sciences ... Born on Oct. 3, 2000, in Memphis, Tenn. ... Son of Keelon & Dedra Lawson ... Brothers: K.J. (Memphis, Kansas, Tulane), Deric (Memphis, Kansas) & Jonathan (Memphis, Creighton). Sisters: Kristian & Daiyanas

• On the Department's Honor Roll (3.0-3.49 GPA) for Fall 2023.

CAREER DOUBLE-DOUBLES (1)

| FRESHMAN (at Oregon) | | (1) |
|--------------------------|--------|--------|
| 01/18/20 • at Washington | 16 pts | 12 reb |

N THE RANKINGS SEC Blocked Shots 15h Blocks/gm 0.88 18th

2023-24 HIGHLIGHTS

- STANFORD: Had a career high in rebounds (13) and had a then career-high blocked shots (5) ... In the second half, had eight rebounds and four blocked shots
- MEMPHIS: Tied his season high with five points versus his former team.
- UNC: Led the team with two assists.
- DUKE: Was outstanding facing All-American Kyle Filipowski with a career-high six blocked shots ... Had seven points and eight rebounds.
- FURMAN: Had a career-high 19 points (8-of-10 FG; 1-of-2 3PT) with three blocked shots.
- ACU: Just missed a double with 10 rebounds and nine points ... Added two blocked shots ... Was +18 in the second half and +17 for the game.
- TEXAS A&M: Was second on the team with a +7 as he posted a season-high four assists with five rebounds.
- SOUTH CAROLINA: Led the team with seven rebounds and added a blocked shot.
- KENTUCKY: Pulled down seven rebounds and added two assists and two steals ... Also drained a 3-pointer.
- @ MISS STATE: Had six rebounds, two assists and a blocked shot.
- @ TEXAS A&M: Did not score (0-of-1 FG) but, in 19:52, had five rebonds, two assists and two blocked shots.
- LSU: Scored an SEC high seven points thanks to a season-high two steals ... Sparked the Razorbacks in the second half with a steal and coast-to-coast "poster" dunk ... Two possessions later, converted an old-fashioned 3-point play.
- @ ALABAMA: Had six rebounds in 15 minutes played and was a team-best +9.

| | | | | HI. | ND | .ER | LAW | SO | N 20 | 23- | 24 (| GAM | E SI | Δι | S | | | | | | | | | |
|--------------------|----------|----|-----|-----|-----|------|-----|----|-------|-----|------|-------|------|-----|-----|-----|----|----|----|----|-----|-----|-----|-----|
| Opponent | Date | GS | Min | FG | FGA | Pct | 3FG | 3A | Pct | FT | FTA | Pct | 0 | D | Tot | Avg | PF | F0 | A | TO | Blk | Stl | Pts | Avg |
| ALCORN | 11/06/23 | * | 7 | 0 | 0 | .000 | 0 | 0 | .000 | 2 | 2 | 1.000 | 1 | 1 | 2 | 2.0 | 0 | 0 | 0 | 1 | 0 | 1 | 2 | 2.0 |
| GARDNER-WEBB | 11/10/23 | * | 10 | 2 | 2 1 | .000 | 1 | 1 | 1.000 | 0 | 0 | .000 | 1 | 2 | 3 | 2.5 | 4 | 0 | 0 | 0 | 0 | 1 | 5 | 3.5 |
| OLD DOMINION | 11/13/23 | * | 7 | 1 | 11 | .000 | 0 | 0 | .000 | 0 | 0 | .000 | 0 | 2 | 2 | 2.3 | 1 | 0 | 0 | 1 | 1 | 0 | 2 | 3.0 |
| UNC GREENSBORO | 11/17/23 | | 10 | 0 | 0 | .000 | 0 | 0 | .000 | 0 | 0 | .000 | 0 | 1 | 1 | 2.0 | 3 | 0 | 0 | 1 | 1 | 0 | 0 | 2.3 |
| vs Stanford | 11/22/23 | | 36 | 4 | 7 | .571 | 0 | 0 | .000 | 1 | 2 | .500 | 5 | 8 | 13 | 4.2 | 4 | 0 | 0 | 0 | 5 | 0 | 9 | 3.6 |
| vs Memphis | 11/23/23 | | 10 | 2 | 4 | .500 | 0 | 0 | .000 | 1 | 2 | .500 | 1 | 2 | 3 | 4.0 | 2 | 0 | 0 | 0 | 0 | 0 | 5 | 3.8 |
| vs North Carolina | 11/24/23 | | 19 | 2 | 5 | .400 | 0 | 1 | .000 | 0 | 1 | .000 | 1 | 2 | 3 | 3.9 | 3 | 0 | 2 | 1 | 0 | 0 | 4 | 3.9 |
| DUKE | 11/29/23 | * | 29 | 3 | 8 | .375 | 0 | 0 | .000 | 1 | 2 | .500 | 3 | 5 | 8 | 4.4 | 4 | 0 | 1 | 1 | 6 | 1 | 7 | 4.3 |
| FURMAN | 12/04/23 | * | 18 | 8 | 10 | .800 | 1 | 2 | .500 | 2 | 2 | 1.000 | 1 | 2 | 3 | 4.2 | 1 | 0 | 1 | 1 | 3 | 1 | 19 | 5.9 |
| vs Oklahoma | 12/09/23 | * | 9 | 0 | 1 | .000 | 0 | 0 | .000 | 0 | 0 | .000 | 0 | 0 | 0 | 3.8 | 1 | 0 | 0 | 0 | 1 | 1 | 0 | 5.3 |
| vs Lipscomb | 12/16/23 | * | 7 | 2 | 3 | .667 | 0 | 1 | .000 | 0 | 0 | .000 | 0 | 1 | 1 | 3.5 | 0 | 0 | 0 | 0 | 0 | 0 | 4 | 5.2 |
| ABILÉNE CHRISTIAN | 12/21/23 | * | 24 | 4 | 6 | .667 | 1 | 2 | .500 | 0 | 0 | .000 | 0 | 10 | 10 | 4.1 | 0 | 0 | 1 | 1 | 2 | 0 | 9 | 5.5 |
| UNCW | 12/30/23 | * | 10 | 1 | 2 | .500 | 0 | 0 | .000 | 1 | 3 | .333 | 2 | 3 | 5 | 4.2 | 2 | 0 | 1 | 0 | 1 | 0 | 3 | 5.3 |
| AUBURN | 01/06/24 | * | 13 | 1 | 4 | .250 | 1 | 3 | .333 | 0 | 0 | .000 | 0 | 0 | 0 | 3.9 | 2 | 0 | 0 | 2 | 0 | 1 | 3 | 5.1 |
| at Georgia | 01/10/24 | | 2 | 0 | 1 | .000 | 0 | 0 | .000 | 0 | 0 | .000 | 0 | 0 | 0 | 3.6 | 0 | 0 | 0 | 1 | 0 | 0 | 0 | 4.8 |
| at Florida | 01/13/24 | | 1 | 0 | 0 | .000 | 0 | 0 | .000 | 0 | 0 | .000 | 0 | 0 | 0 | 3.4 | 0 | 0 | 0 | 0 | 0 | 0 | 0 | 4.5 |
| TEXAS A&M | 01/16/24 | * | 27 | 1 | 11 | .000 | 0 | 0 | .000 | 0 | 2 | .000 | 0 | 5 | 5 | 3.5 | 5 | 1 | 4 | 0 | 1 | 0 | 2 | 4.4 |
| SOUTH CAROLINA | 01/20/24 | * | 25 | 2 | 6 | .333 | 0 | 1 | .000 | 0 | 0 | .000 | 1 | 6 | 7 | 3.7 | 3 | 0 | 1 | 0 | 1 | 0 | 4 | 4.3 |
| at Ole Miss | 01/24/24 | * | 6 | 1 | 2 | .500 | 0 | 0 | .000 | 0 | 0 | .000 | 0 | 0 | 0 | 3.5 | 0 | 0 | 0 | 0 | 0 | 1 | 2 | 4.2 |
| KENTUCKY | 01/27/24 | * | 26 | 2 | 5 | .400 | 1 | 2 | .500 | 0 | 0 | .000 | 0 | 7 | 7 | 3.7 | 3 | 0 | 2 | 1 | 2 | 0 | 5 | 4.3 |
| at Missouri | 01/31/24 | * | 16 | 3 | 4 | .750 | 0 | 0 | .000 | 0 | 0 | .000 | 2 | - 1 | 3 | 3.6 | 0 | 0 | 0 | 0 | 0 | 0 | 6 | 4.3 |
| at LSU | 02/03/24 | * | 20 | 2 | 4 | .500 | 1 | 1 | 1.000 | 1 | 4 | .250 | 1 | 1 | 2 | 3.5 | 1 | 0 | 0 | 1 | 0 | 0 | 6 | 4.4 |
| GEORGIA | 02/10/24 | * | 7 | 2 | 2 1 | .000 | 0 | 0 | .000 | 0 | 0 | .000 | 0 | 0 | 0 | 3.4 | 3 | 0 | 0 | 0 | 0 | 0 | 4 | 4.4 |
| TENNESSEE | 02/14/24 | * | 13 | 0 | 2 | .000 | 0 | 0 | .000 | 2 | 2 | 1.000 | 2 | 0 | 2 | 3.3 | 2 | 0 | 0 | 0 | 0 | 1 | 2 | 4.3 |
| at Mississippi St. | 02/17/24 | * | 20 | 1 | 3 | .333 | 0 | 0 | .000 | 0 | 0 | .000 | 1 | 5 | 6 | 3.4 | 2 | 0 | 2 | 0 | 1 | 1 | 2 | 4.2 |
| at Texas A&M | 02/20/24 | * | 20 | 0 | 1 | .000 | 0 | 0 | .000 | 0 | 0 | .000 | 0 | 5 | 5 | 3.5 | 3 | 0 | 2 | 0 | 2 | 0 | 0 | 4.0 |
| MISSOURI | 02/24/24 | * | 10 | 0 | 2 | .000 | 0 | 0 | .000 | 1 | 2 | .500 | 0 | - 1 | 1 | 3.4 | 0 | 0 | 1 | 0 | 0 | 0 | 1 | 3.9 |
| VANDERBILT | 02/27/24 | * | 10 | 1 | 11 | .000 | 0 | 0 | .000 | 0 | 0 | .000 | 0 | 0 | 0 | 3.3 | 3 | 0 | 0 | 1 | 0 | 0 | 2 | 3.9 |
| at Kentucky | 03/02/24 | * | 24 | 1 | 2 | .500 | 0 | 0 | .000 | 0 | 0 | .000 | 0 | 2 | 2 | 3.2 | 5 | 1 | 2 | 0 | 0 | 0 | 2 | 3.8 |
| LSU | 03/06/24 | * | 14 | 3 | 3 1 | .000 | 0 | 0 | .000 | 1 | 1 | 1.000 | 0 | - 1 | 1 | 3.2 | 1 | 0 | 1 | 0 | 0 | 2 | 7 | 3.9 |
| at Alabama | 03/09/24 | * | 15 | 1 | | .500 | 0 | 0 | .000 | 0 | 0 | .000 | 0 | 6 | 6 | 3.3 | 2 | | 0 | 0 | 2 | 1 | 2 | 3.8 |
| vs Vanderbilt | 03/13/24 | * | 10 | 0 | 2 | .000 | 0 | 0 | .000 | 0 | 0 | .000 | 0 | 0 | 0 | 3.2 | 2 | 0 | 0 | 0 | 0 | 0 | 0 | 3.7 |
| vs South Carolina | 03/14/24 | * | 17 | 1 | 4 | .250 | 0 | 1 | .000 | 0 | 0 | .000 | 0 | 2 | 2 | 3.1 | | 0 | 1 | 1 | 0 | 1 | 2 | 3.7 |
| Totals | | 27 | 492 | 51 | 100 | .510 | 6 | 15 | .400 | 13 | 25 | .520 | 22 | 81 | 103 | 3.1 | 63 | 2 | 22 | 14 | 29 | 13 | 121 | 3.7 |
| | | | | | | | | | | | | | | | | | | | | | | | | |



LAWSON'S PERSONAL BESTS

| 7.1 | TO UT | |
|---------|-------|----|
| POINT | S | |
| Season: | 19 | vs |

vs Furman (12/04/23) vs Furman (12/04/23) Career: 19 vs LSU (03/06/24)

FG MADE

Season: 8 vs Furman (12/04/23)

Career: 10 (2x) LAST vs Richmond (11/22/22)

3 (2x) vs LSU (03/06/24)

FG ATTEMPTED

vs Furman (12/04/23) **vs Washington (01/18/20)** vs South Carolina (01/20/24) Season: 10 Career: 12

3-POINT FG MADE

LAST at LS (02/03/24) vs Houston (03/05/23) LAST at LS (02/03/24) Career: 3 3-PT FG ATTEMPTS

Career: 3 (2x)

vs Auburn (01/06/24) vs Auburn (01/06/24) vs Auburn (01/06/24) FT MADE

2 (2x) Season:

LAST vs Tennessee (02/14/24) Career: 5 vs Colorado (02/18/21) vs Tennessee (02/14/24 FT ATTEMPTED

at LSU (02/03/24)

vs Colorado (02/18/21) Career: 7 at LSU (02/03/24) REBOUNDS

Season: 13 **Career: 13** SEC: 7 (2 vs Stanford (11/22/23) vs Stanford (11/22/23) 7 (2x) LAST vs Kentucky (01/27/24)

ASSISTS

vs Texas A&M (01/16/24) **LAST vs Washington (02/06/21)** vs Texas A&M (01/16/24) Season: Career: 5 (3)

STEALS

vs LSU (03/06/24) LAST vs UCF (02/16/22) Career: 3 vs LSU (03/06/24)

BLOCKED SHOTS

Season: 6
Career: 6 vs Duke (11/29/23) vs Duke (11/29/23) 2 (2x) LAST at Texas A&M (02/20/24)

MINUTES

Season: 35:55 vs Stanford (11/22/23) Career: 44:51 vs Southern Cal (01/23/20) vs Texas A&M (01/16/24)

| | CHANDLER LAWSON CAREER STATISTICS | | | | | | | | | | | | | | | | | | | | | | | | |
|---------------|-----------------------------------|----|------|------|-----|-----|------|-----|------|-------|----|-----|------|-----|-----|-----|-----|------|----|-----|-----|-----|-----|-----|-----|
| Year | GP | GS | Min | Avg | FG | FGA | Pct | 3FG | 3FGA | Pct | FT | FTA | Pct | Off | Def | Tot | Avg | PF I | F0 | Ast | TO | Blk | Stl | Pts | Avg |
| 2019-20 (ORE) | 31 | 12 | 604 | 19.5 | 56 | 108 | .519 | 1 | 1 | 1.000 | 26 | 40 | .650 | 40 | 81 | 121 | 3.9 | 56 | 0 | 41 | 25 | 14 | 21 | 139 | 4.5 |
| 2020-21 (ORE) | 28 | 8 | 507 | 18.1 | 50 | 98 | .510 | 4 | 11 | .364 | 18 | 36 | .500 | 25 | 58 | 83 | 3.0 | 45 | 1 | 22 | 22 | 12 | 14 | 122 | 4.4 |
| 2021-22 (UM) | 17 | 0 | 140 | 8.2 | 9 | 19 | .474 | 0 | 2 | .000 | 9 | 19 | .474 | 8 | 29 | 37 | 2.2 | 12 | 0 | 8 | 7 | 9 | 7 | 27 | 1.6 |
| 2022-23 (UM) | 35 | 24 | 683 | 19.5 | 68 | 120 | .567 | 7 | 14 | .500 | 32 | 52 | .615 | 47 | 110 | 157 | 4.5 | 77 | 0 | 27 | 34 | 19 | 25 | 175 | 5.0 |
| 2023-24 (ARK) | 33 | 27 | 492 | 14.9 | 51 | 100 | .510 | 6 | 15 | .400 | 13 | 25 | .520 | 22 | 81 | 103 | 3.1 | 63 | 2 | 22 | 14 | 29 | 13 | 121 | 3.7 |
| TOTAL | 144 | 71 | 2426 | 16.8 | 234 | 445 | .526 | 18 | 43 | .419 | 98 | 172 | .570 | 142 | 359 | 501 | 3.5 | 253 | 3 | 120 | 102 | 83 | 80 | 584 | 4.1 |

F • 6-11 • 200 • Fr. (4) || Dakar, Sengal (Accelerated Schools (Denver)

Including 2023-24, has FOUR years of collegiate eligibility ... Major: Arts & Sciences ... Born on Dec. 27, 2003 in Guédiawaye, Senegal ... Son of Malle Fall and Awa Ly • Brother. Take. Sister: Ndey ... SPEAKS 10 LANGUAGES/DIALCTS: French, Wolof, English, Spanish, German & dialects Jola-Fonyi, Mandinka, Mandjak, Pulaar, Serer & Soninke

• 2023 McDonald's All-American.

2023-24 HIGHLIGHTS

- ALCORN: Had two blocked shots and two steals and added four rebounds
 GWU: Added two more blocked shots and four more rebounds, adding one steal
 UNC: Provided some energy off the bench int he first half with a rebound and a blocked shot ... Was +4 in his 3:03 played.
 @ MISS STATE: Had a blocked shot and altered two in 2:46 played.

| | | | | | BA | YE F | ALL | 20 | 23-2 | 4 G/ | MM = | STA | TS | | | | | | | | | | | |
|--------------------|----------|----|-----|----|-----|------|-----|----|------|------|------|------|----|---|-----|-----|----|----|---|----|-----|-----|-----|-----|
| Opponent | Date | GS | Min | FG | FGA | Pct | 3FG | 3A | Pct | ı FT | FTA | Pct | 0 | D | Tot | Avg | PF | F0 | A | TO | Blk | StI | Pts | Avg |
| ALCORN | 11/06/23 | | 9 | 1 | 2 | .500 | 0 | 0 | .000 | 2 | 6 | .333 | 1 | 3 | 4 | 4.0 | 5 | 1 | 0 | 2 | 2 | 2 | 4 | 4.0 |
| GARDNER-WEBB | 11/10/23 | | 10 | 0 | 0 | .000 | 0 | 0 | .000 | 0 | 2 | .000 | 1 | 3 | 4 | 4.0 | 3 | 0 | 0 | 2 | 2 | 1 | 0 | 2.0 |
| OLD DOMINION | 11/13/23 | | DNP | | | | | | | | | | | | | | | | | | | | | |
| UNC GREENSBORO | 11/17/23 | | DNP | | | | | | | | | | | | | | | | | | | | | |
| vs Stanford | 11/22/23 | | DNP | | | | | | | | | | | | | | | | | | | | | |
| vs Memphis | 11/23/23 | | DNP | | | | | | | | | | | | | | | | | | | | | |
| vs North Carolina | 11/24/23 | | 3 | 0 | 0 | .000 | 0 | 0 | .000 | 0 | 0 | .000 | 0 | 1 | 1 | 3.0 | 0 | 0 | 0 | 0 | 1 | 0 | 0 | 1.3 |
| DUKE | 11/29/23 | | 1 | 0 | 0 | .000 | 0 | 0 | .000 | 0 | 0 | .000 | 1 | 0 | 1 | 2.5 | 0 | 0 | 0 | 0 | 0 | 0 | 0 | 1.0 |
| FURMAN | 12/04/23 | | DNP | | | | | | | | | | | | | | | | | | | | | |
| vs Oklahoma | 12/09/23 | | DNP | | | | | | | | | | | | | | | | | | | | | |
| vs Lipscomb | 12/16/23 | | DNP | | | | | | | | | | | | | | | | | | | | | |
| ABILÉNE CHRISTIAN | 12/21/23 | | DNP | | | | | | | | | | | | | | | | | | | | | |
| UNCW | 12/30/23 | | DNP | | | | | | | | | | | | | | | | | | | | | |
| AUBURN | 01/06/24 | | 4 | 0 | 0 | .000 | 0 | 0 | .000 | 1 | 2 | .500 | 0 | 0 | 0 | 2.0 | 0 | 0 | 0 | 0 | 0 | 0 | 1 | 1.0 |
| at Georgia | 01/10/24 | | DNP | | | | | | | | | | | | | | | | | | | | | |
| at Florida | 01/13/24 | | 5 | 0 | 0 | .000 | 0 | 0 | .000 | 0 | 0 | .000 | 0 | 0 | 0 | 1.7 | 2 | 0 | 0 | 0 | 0 | 0 | 0 | 0.8 |
| TEXAS A&M | 01/16/24 | | DNP | | | | | | | | | | | | | | | | | | | | | |
| SOUTH CAROLINA | 01/20/24 | | DNP | | | | | | | | | | | | | | | | | | | | | |
| at Ole Miss | 01/24/24 | | 6 | 0 | 0 | .000 | 0 | 0 | .000 | 1 | 3 | .333 | 1 | 0 | 1 | 1.6 | 0 | 0 | 0 | 1 | 0 | 0 | 1 | 0.9 |
| KENTUCKY | 01/27/24 | | DNP | | | | | | | | | | | | | | | | | | | | | |
| at Missouri | 01/31/24 | | DNP | | | | | | | | | | | | | | | | | | | | | |
| at LSU | 02/03/24 | | DNP | | | | | | | | | | | | | | | | | | | | | |
| GEORGIA | 02/10/24 | | DNP | | | | | | | | | | | | | | | | | | | | | |
| TENNESSEE | 02/14/24 | | 4 | 0 | 0 | .000 | 0 | 0 | .000 | 1 | 2 | .500 | 1 | 0 | 1 | 1.5 | 0 | 0 | 0 | 0 | 0 | 0 | 1 | 0.9 |
| at Mississippi St. | 02/17/24 | | 3 | 0 | 0 | .000 | 0 | 0 | .000 | 0 | 0 | .000 | 0 | 0 | 0 | 1.3 | 0 | 0 | 0 | 1 | 1 | 0 | 0 | 0.8 |
| at Texas A&M | 02/20/24 | | DNP | | | | | | | | | | | | | | | | | | | | | |
| MISSOURI | 02/24/24 | | DNP | | | | | | | | | | | | | | | | | | | | | |
| VANDERBILT | 02/27/24 | | DNP | | | | | | | | | | | | | | | | | | | | | |
| at Kentucky | 03/02/24 | | DNP | | | | | | | | | | | | | | | | | | | | | |
| LSU | 03/06/24 | | DNP | | | | | | | | | | | | | | | | | | | | | |
| at Alabama | 03/09/24 | | DNP | | | | | | | | | | | | | | | | | | | | | |
| vs Vanderbilt | 03/13/24 | | DNP | | | | | | | | | | | | | | | | | | | | | |
| vs South Carolina | 03/14/24 | | DNP | | | | | | | | | | | | | | | | | | | | | |
| Totals | | 0 | 45 | 1 | 2 | .500 | 0 | 0 | .000 | 5 | 15 | .333 | 5 | 7 | 12 | 1.3 | 10 | 1 | 0 | 6 | 6 | 3 | 7 | 0.8 |



| _ | | PERSONAL BESTS |
|---------|--------|---------------------------------|
| POINT | _ | |
| Career: | 4 | vs Alcorn State (11/06/23) |
| SEC: | 1 (3x) | LAST vs Tennessee (02/14/24) |
| FG MA | DE | |
| Career: | 1 | vs Alcorn State (11/06/23) |
| SEC: | | |
| FG AT | TEMPT | TED . |
| Career: | 2 | vs Alcorn State (11/06/23) |
| SEC: | | |
| 3-POI | NT FG | MADE |
| Career: | | |
| SEC: | | |
| 3-PT I | FG AT1 | TEMPTS |
| Career: | | |
| SEC: | | |
| FT MA | DE | |
| Career: | 2 | vs Alcorn State (11/06/23) |
| SEC: | 1 (3x) | LAST vs Tennessee (02/14/24) |
| FT AT | TEMPT | ED |
| Career: | 6 | vs Alcorn State (11/06/23) |
| SEC: | 3 | at Ole Miss (01/24/24) |
| REBOU | UNDS | |
| Career: | 4 (2x) | LAST vs Gardner-Webb (11/10/23) |
| SEC: | 1 (2x) | LAST vs Tennessee (02/14/24) |
| ASSIS | TS | |
| Career: | | |
| SEC: | | |
| STEAL | .s | |
| Career: | 2 | vs Alcorn State (11/06/23) |
| SEC: | | |
| BLOCI | (ED SI | IOTS |
| Career: | 2 (2x) | |
| SEC: | 1 | at Mississippi State (02/17/24) |
| MINUT | TES | |
| Career: | 9:35 | vs Gardner-Webb (11/10/23) |
| SEC: | 6:08 | at Ole Miss (01/24/24) |
| | | |

| | | | | | | | | | BAYE | FALL | CARE | ER S1 | ATIST | ICS | | | | | | | | | | | |
|---------|----|----|-----|-----|----|-----|------|-----|------|------|------|-------|-------|-----|-----|-----|-----|----|----|-----|----|-----|-----|-----|-----|
| Year | GP | GS | Min | Avg | FG | FGA | Pct | 3FG | 3FGA | Pct | FT | FTA | Pct | 0ff | Def | Tot | Avg | PF | F0 | Ast | TO | Blk | Stl | Pts | Avg |
| 2023-24 | 9 | 0 | 45 | 5.0 | 1 | 2 | .500 | 0 | 0 | .000 | 5 | 15 | .333 | 5 | 7 | 12 | 1.3 | 10 | 1 | 0 | 6 | 6 | 3 | 7 | 0.8 |



FULL BIO/STATS

(3)

11 reb

12 reb

10 reb

14 pts

14 pts 11 reb

11 pts

16 pts

CAREER DOUBLE-DOUBLES (4)

SOPHOMORE (at ASU)

JUNIOR (at ASU)

02/05/22 • UCLA

01/25/21 • at Arizona State

02/14/21 • at Oregon State

02/27/21 • WASHINGTON STATE

F • 6-10 • 220 • 5th Yr Sr. (1) || Phoenix, Ariz. (Mountain Pointe HS / Arizona State)

The 2023-24 season is his final year of collegiate eligibility ... Major: Sociology ... Born on April 4, 2001, in Le Grande, Ore. ... The son Susie Graham. Brother: Devin. Twin Sister:

• Played in 31 games for the Razorbacks in 2022-23 and scored 161 points, making 74-of-113 field goals ... His season FG% of .655 ranks 7th on the school's single-season list

2023-24 HIGHLIGHTS

- ALCORN: Led the team with eight rebounds (six defensive) in 13:58 played ... Only led the team in rebounding twice in 2022-23
- OKLAHOMA: Had a strong showing with 8 points (4-of-5 FG) with five rebounds, two assists and two blocked shots
- LIPSCOMB: Had season highs in points (11), field goals made (5), field goals attempts-tied (6) and blocked shots (2) ... Was a team-best +8.
- ACU: Scored five of his seven points in the second half to help Arkansas in the come-from-behind win ... Added two blocked shots.
- UNCW: Scored a then season-high 16 points (7-of-11 FG also season highs) with six rebounds (three offensive) and a blocked shot ... Played a season-high 26:58.
- AUBURN: Got his first start as a Razorback ... Was the only Hog with a positive plus/minus (+1) in the 32-point loss ... Had four offensive rebounds six total and added two steals
- @ FLORIDA: Scored 10 points for his third game in double figures this season and added two blocked shots.
- @ MIZZOU: Played his best overall game as a Razorback ... Scored 13 points with four assists (his most as a Razorback), a career-high four steals and three blocked shots - tying his most in an SEC game.=• @ LSU: Had a season-high 18 points, going 8-of-14 from the field ... Played 30:27, his most as a Razorback, his ninth time to play 30-plus minutes in his career and first time since 2022 ... Eight field goals made was a season-high and his 14 attempts were one shy of his career high ... Added two steals and two blocked shots.
- GEORGIA: Played a key role in Arkansas leading by five at halftime ... Led the team with 10 points in the period, finishing with 11.
- vs SOUTH CAROLINA: Played 20 minutes and scored 11 pints (5-of-6 FG) ... Led the team with four assists (tying a season high) and two blocked shots.

| | | | J | ALE | N GR | ZAHZ | M | 202 | 3-24 | GA | MES | STA | TS | | | | | | | | | | |
|--------------------|----------|---------|----|-----|-------|------|----|------|------|-----|-------|-----|----|-----|-----|------|----|-----|----|-----|-----|-----|-----|
| Opponent | Date | GS Min | FG | FGA | Pct | 3FG | 3A | Pct | ı FT | FTA | Pct | 0 | D | Tot | Avg | ı PF | F0 | ı A | TO | Blk | Stl | Pts | Avg |
| ALCORN | 11/06/23 | 14 | 4 | 6 | .667 | 0 | 0 | .000 | 0 | 2 | .000 | 2 | 6 | 8 | 8.0 | 0 | 0 | 0 | 0 | 0 | 0 | 8 | 8.0 |
| GARDNER-WEBB | 11/10/23 | 8 | 2 | 3 | .667 | 0 | 0 | .000 | 0 | 1 | .000 | 1 | 2 | 3 | 5.5 | 1 | 0 | 0 | 0 | 1 | 0 | 4 | 6.0 |
| OLD DOMINION | 11/13/23 | 6 | 1 | 3 | .333 | 0 | 0 | .000 | 0 | 0 | .000 | 0 | 0 | 0 | 3.7 | 1 | 0 | 0 | 0 | 0 | 0 | 2 | 4.7 |
| UNC GREENSBORO | 11/17/23 | DNP-Inj | | | | | | | | | | | | | | | | | | | | | |
| vs Stanford | 11/22/23 | DNP-Inj | | | | | | | | | | | | | | | | | | | | | |
| vs Memphis | 11/23/23 | DNP-Inj | | | | | | | | | | | | | | | | | | | | | |
| vs North Carolina | 11/24/23 | DNP-Inj | | | | | | | | | | | | | | | | | | | | | |
| DUKE | 11/29/23 | 2 | 0 | 1 | .000 | 0 | 0 | .000 | 0 | 0 | .000 | 0 | 0 | 0 | 2.8 | 2 | 0 | 0 | 0 | 0 | 1 | 0 | 3.5 |
| FURMAN | 12/04/23 | 9 | 1 | 3 | .333 | 0 | 0 | .000 | 0 | 0 | .000 | 2 | 1 | 3 | 2.8 | 2 | 0 | 0 | 0 | 0 | 0 | 2 | 3.2 |
| vs Oklahoma | 12/09/23 | 16 | 4 | 5 | .800 | 0 | 0 | .000 | 0 | 0 | .000 | 2 | 3 | 5 | 3.2 | 1 | 0 | 2 | 0 | 2 | 0 | 8 | 4.0 |
| vs Lipscomb | 12/16/23 | 15 | 5 | 6 | .833 | 0 | 0 | .000 | 1 | 2 | .500 | 0 | 1 | 1 | 2.9 | 2 | 0 | 1 | 1 | 2 | 0 | 11 | 5.0 |
| ABILÉNE CHRISTIAN | 12/21/23 | 13 | 2 | 2 | 1.000 | 0 | 0 | .000 | 3 | 4 | .750 | 2 | 1 | 3 | 2.9 | 2 | 0 | 0 | 2 | 2 | 0 | 7 | 5.3 |
| UNCW | 12/30/23 | 26 | 7 | 11 | .636 | 0 | 0 | .000 | 2 | 2 | 1.000 | 3 | 3 | 6 | 3.2 | 2 | 0 | 0 | 2 | 1 | 0 | 16 | 6.4 |
| AUBURN | 01/06/24 | * 20 | 2 | 8 | .250 | 0 | 0 | .000 | 0 | 0 | .000 | 4 | 2 | 6 | 3.5 | 2 | 0 | 0 | 0 | 0 | 2 | 4 | 6.2 |
| at Georgia | 01/10/24 | 12 | 4 | 8 | .500 | 0 | 0 | .000 | 1 | 6 | .167 | 1 | 0 | 1 | 3.3 | 1 | 0 | 0 | 1 | 1 | 0 | 9 | 6.5 |
| at Florida | 01/13/24 | 21 | 4 | 8 | .500 | 0 | 0 | .000 | 2 | 4 | .500 | 2 | 3 | 5 | 3.4 | 1 | 0 | 0 | 0 | 2 | 0 | 10 | 6.8 |
| TEXAS A&M | 01/16/24 | 4 | 0 | 0 | .000 | 0 | 0 | .000 | 0 | 0 | .000 | 0 | 0 | 0 | 3.2 | 2 | 0 | 0 | 0 | 1 | 0 | 0 | 6.2 |
| SOUTH CAROLINA | 01/20/24 | 6 | 1 | 1 | 1.000 | 0 | 0 | .000 | 1 | 2 | .500 | 0 | 0 | 0 | 2.9 | 2 | 0 | 1 | 1 | 1 | 0 | 3 | 6.0 |
| at Ole Miss | 01/24/24 | 13 | 3 | 3 | 1.000 | 0 | 0 | .000 | 0 | 2 | .000 | 2 | 0 | 2 | 2.9 | 3 | 0 | 2 | 0 | 1 | 0 | 6 | 6.0 |
| KENTUCKY | 01/27/24 | * 18 | 4 | 7 | .571 | 0 | 0 | .000 | 0 | 0 | .000 | 0 | 2 | 2 | 2.8 | 4 | 0 | 0 | 2 | 1 | 1 | 8 | 6.1 |
| at Missouri | 01/31/24 | * 26 | 6 | 11 | .545 | 0 | 0 | .000 | 1 | 2 | .500 | 1 | 0 | 1 | 2.7 | 5 | 1 | 4 | 3 | 3 | 4 | 13 | 6.5 |
| at LSU | 02/03/24 | * 30 | 8 | 14 | .571 | 0 | 1 | .000 | 2 | 3 | .667 | 1 | 3 | 4 | 2.8 | 3 | 0 | 1 | 2 | 2 | 2 | 18 | 7.2 |
| GEORGIA | 02/10/24 | 14 | 4 | 7 | .571 | 0 | 0 | .000 | 3 | 6 | .500 | 1 | 2 | 3 | 2.8 | 1 | 0 | 0 | 0 | 0 | 0 | 11 | 7.4 |
| TENNESSEE | 02/14/24 | * 23 | 4 | 9 | .444 | 0 | 0 | .000 | 0 | 1 | .000 | 1 | 6 | 7 | 3.0 | 3 | 0 | 2 | 2 | 1 | 1 | 8 | 7.4 |
| at Mississippi St. | 02/17/24 | DNP-Inj | | | | | | | | | | | | | | | | | | | | | |
| at Texas A&M | 02/20/24 | DNP-Inj | | | | | | | | | | | | | | | | | | | | | |
| MISSOURI | 02/24/24 | DNP-Inj | | | | | | | | | | | | | | | | | | | | | |
| VANDERBILT | 02/27/24 | DNP | | | | | | | | | | | | | | | | | | | | | |
| at Kentucky | 03/02/24 | DNP | | | | | | | | | | | | | | | | | | | | | |
| LSU | 03/06/24 | DNP | | | | | | | | | | | | | | | | | | | | | |
| at Alabama | 03/09/24 | DNP | | | | | | | | | | | | | | | | | | | | | |
| vs Vanderbilt | 03/13/24 | DNP | | | | | | | | | | | | | | | | | | | | | |
| vs South Carolina | 03/14/24 | 20 | 5 | 6 | .833 | 0 | 0 | .000 | 1 | 2 | .500 | 1 | 2 | 3 | 3.0 | 4 | 0 | 4 | 1 | 2 | 0 | 11 | 7.6 |
| Totals | | 5 316 | 71 | 122 | .582 | 0 | 1 | .000 | 17 | 39 | .436 | 26 | 37 | 63 | 3.0 | 44 | 1 | 17 | 17 | 23 | 11 | 159 | 7.6 |



| GR | AHAM | 'S PERSONAL BEST |
|-----------------|------------------|--|
| POINT | 'S | |
| Season: | 18 | at LSU (02/3/24) |
| Career: | 26 | vs Florida (02/18/23) |
| SEC: | 26 | vs Florida (02/18/23) |
| FG MA | | |
| Season: | 8 | at LSU (02/3/24) |
| Career: | 12 | vs Florida (02/18/23) |
| SEC: | 12 | vs Florida (02/18/23) |
| | TEMPI | |
| Season: | 14 | at LSU (02/3/24) |
| Career: | 15 | vs Florida (02/18/23) |
| SEC: | 15 | vs Florida (02/18/23) |
| | NT FG | MADE |
| Season: | - | 0 (00/47/00) |
| Career: | 1 | vs Oregon (02/17/22) |
| SEC: | | |
| | | FEMPTS |
| Season: | 1 (2-1) | at LSU (02/3/24) |
| Career:
SEC: | 2 (2x)
1 (3x) | last vs Oregon (02/17/22)
LAST at LSU (02/3/24) |
| FT MA | . , | LAST 81 L30 (02/3/24) |
| Season: | 3 | vs Abilene Christian (12/21/23) |
| Career: | 6 (2x) | last vs Stanford (03/05/22) |
| SEC: | 2 | vs Florida (02/18/23) |
| | TEMPI | |
| Season: | 4 | vs Abilene Christian (12/21/23) |
| Career: | 8 (2x) | last vs Stanford (03/05/22) |
| SEC: | 5 | at Auburn (01/07/23) |
| REBO | UNDS | (, , , , , , , , , , , , , , , , , , , |
| Season: | 8 | vs Alcorn State (11/06/23) |
| Career: | 12 | vs Washington State (02/27/21) |
| SEC: | 7 | vs Florida (02/18/23) |
| ASSIS | TS | |
| Season: | 4 (2x) | LAST vs South Carolina (03/14/24) |
| Career: | 6 | vs UCLA (02/05/22) |
| CEC. | 4 | -L M:: (01/21/24) |

BLOCKED SHOTS Season:

at Missouri (01/31/24) Career: 5 vs Colorado (11/08/19) LAST at Missouri (01/31/24) 3 (2x)

at Missouri (01/31/24)

at Missouri (01/31/24)

at Missouri (01/31/24)

at Missouri (01/31/24)

MINUTES Season: 30:27

STEALS

Career: 4

Season:

at LSU (02/3/24) Career: 39:36 vs UCLA (02/05/22) 30:27 at LSU (02/3/24)

| | | | | | | | | JA | LEN (| RAHA | <u>im ca</u> | REER | STATI | <u>STICS</u> | 5 | | | | | | | | | | |
|---------------|-----|----|------|------|-----|-----|------|-----|-------|------|--------------|------|-------|--------------|-----|-----|-----|-----|----|-----|-----|-----|-----|-----|-----|
| Year | GP | GS | Min | Avg | FG | FGA | Pct | 3FG | 3FGA | Pct | FT | FTA | Pct | 0ff | Def | Tot | Avg | PF | FO | Ast | TO | Blk | Stl | Pts | Avg |
| 2019-20 (ASU) | 28 | 2 | 304 | 10.9 | 42 | 61 | .689 | 0 | 0 | .000 | 5 | 14 | .357 | 34 | 43 | 77 | 2.8 | 49 | 0 | 11 | 21 | 29 | 6 | 89 | 3.2 |
| 2020-21 (ASU) | 21 | 19 | 512 | 24.4 | 72 | 131 | .550 | 0 | 1 | .000 | 26 | 45 | .578 | 37 | 69 | 106 | 5.0 | 68 | 4 | 9 | 27 | 34 | 9 | 170 | 8.1 |
| 2021-22 (ASU) | 29 | 22 | 682 | 23.5 | 124 | 255 | .486 | 1 | 18 | .056 | 38 | 72 | .528 | 35 | 97 | 132 | 4.6 | 85 | 2 | 50 | 52 | 27 | 23 | 287 | 9.9 |
| 2022-23 (ARK) | 31 | 0 | 290 | 9.4 | 74 | 113 | .655 | 0 | 3 | .000 | 13 | 35 | .371 | 23 | 47 | 70 | 2.3 | 38 | 0 | 14 | 35 | 14 | 12 | 161 | 5.2 |
| 2023-24 (ARK) | 21 | 5 | 316 | 15.0 | 71 | 122 | .582 | 0 | 1 | .000 | 17 | 39 | .436 | 26 | 37 | 63 | 3.0 | 44 | 1 | 17 | 17 | 23 | 11 | 159 | 7.6 |
| TOTAL | 130 | 48 | 2104 | 16.2 | 338 | 682 | .496 | 1 | 23 | .043 | 99 | 205 | .483 | 155 | 293 | 448 | 3.4 | 284 | 7 | 101 | 152 | 127 | 61 | 776 | 6.0 |



Including 2023-24, has THREE years of collegiate eligibility ... Major: Sociology ... Born on Sept. 30, 2001, in Nassau Bay, Texas ... Son of Truitt and Vertresa Mark ... Brother: Iver Sister: Chloe

- •1 OF 20 ON THE JERRY WEST SHOOTING GUARD OF THE YEAR PRESEASON WATCH LIST
- NAMED TO THE FIVE-MAN BATTLE 4 ATLANTIS ALL-TOURNAMENT TEAM
 Was injured in the final minutes vs North Carolina (after he had scored 34 points) ... Missed two Duke (lower back) and at Ole Miss (migraine).
- His 83 free throws made in SEC games ranks seventh-best in school history.

DOUBLE-DOUBLES (1)

25 pts 11 reb

IN THE SEC RANKINGS

• ALL GAMES 10th in PPG (16.2 avg) 7th in FG% (.480) 9th in FT Made (131 - missed 2 gms) 15th in FG Made (168 - missed 2 gms) SEC ONLY 7th in steals (1.53) 11th in scoring (16.4) 10th in Def Reb (4.35) 12th in BLKS (1.12) 14th in FG% (.436) 15th in FT% (.822)

2023-24 HIGHLIGHTS

- BATTLE 4 ATLANTIS: NAMED TO THE FIVE-MAN ALL-TOURNAMENT TEAM ... STANFORD: Just missed his career high with a team-best 25 points ... Made (12) and attempted (15) career highs at the free throw line ... Scored 19 of his 25 points in the second half and the overtimes ... Made a 3-pointer with 2:06 left in regulation to tie the game at 54 ... His layup with 19 seconds left proved to be the game winner ... Played a career-high 41:08 ... UNC: Scored a then career-high 34 points, making a career-high 13 FG (13-of-17) and tied career-high with 4 3's made (4-of-6) ... Scored 20 in the first half, going 8-of-8 from the field (2-of-2 3PT) ... Also led the team with five rebounds.
- FURMAN: After missing the Duke game, came off the bench to play 26:27 ... Scored seven points with two assists and two steals.
- LIPSCOMB: Came off the bench and led the team with 17 points (15 in the first half) ... Made his first three 3's ... Added three rebounds and three assists.
- ACU: Recorded his first career double-double with 25 points and a career-high 11 rebounds ... Played all 20 minutes of the second half, scoring 17 points (7-of-9 FG / 2-of-2 3PT) and grabbing seven rebounds, as Arkansas turned a seven-point halftime deficit into a 10-point win.
- UNCW: His solid game was lost in the shuffle of three other impressive performances ... Scored 18 points (5-of-8 FG / 1-of-2 3PT / 7-of-8 FT).
- @ GEORGIA: Produced his best overall game ... Led the team in scoring 24 points), rebounds (7) and steals (3) while tying for the team lead in assists (3) and blocked shots (3) ... His three blocked shots are a career high and while both his three assists and three steals tied season highs ... Was 10-of-10 at the free throw line and is 1 of 5 Razorbacks to go at least 10-of-10 at the free throw line in an SEC game ... Scored 18 of his points in the second half (going 8-of-8 at the line).
- TEXAS A&M: Had a career-high 35 points including the game winner with 1.1 seconds left to lead Arkansas to the win ... In fact, he scored all nine of Arkansas' final 9 points inside the final 3:43 ... Had career highs in free throws made (17) and attempted (22) ... The 17 FT made ties for 5th all-time in school history and ties for 2nd in SEC game ... The 22 FTA ties for 3rd all-time by a Razorback and ties the record for SEC game. ... Played all 40 minutes ... Tied his career-high with three blocked shots and added five rebounds.
- SOUTH CAROLINA: Led Arkansas with 18 points (2-of-3 3PT and 4-4 FT), 16 coming in the second half.
- KENTUCKY: Just missed a double-double with 11 points and eight rebounds (his 2nd-best total of the season) ... Led the team with three assists and had two steals.
- @ MIZZOU: Led the team with 22 points (8-of-13 FG and 6-of-9 FT) ... Added three steals and two blocked shots ... With the Tigers making a charge, Markk scored 16 of his 22 in the second half with all four of his rebounds and two steals.
- @ LSU: Scored a team-high 20 points, going 7-fo-13 from the field and 5-of-5 at the line ... Also led the team with six rebounds and tied for the lead with two steals.
- GEORGIA: Scored 13 points, 11 in the second half, and tied for the team lead with five rebounds and three steals (tying a season high) ... Added two assists and two steals. Scored seven pints inside the final seven minutes with a rebound, assist and a steal
- @ TEXAS A&M: Scored 26 points, including 22 in the second half ... Made 2-of-3 3PT and 8-of-10 FT ... Dished out a season-high 5 assists ... Added six rebounds.
- MIZZOU: Scored 10 points, making a pair of 3's, while adding seven rebounds and three assists.
- VANDY: Scored 15 points, going 8-of-8 from the line ... Led the team with six rebounds.
- @ KENTUCKY: Pumped in 23 points (10-of-20 FG 3-of-6 3PT) ... Led the team with three assists and four steal ... 20 FG attempts were a career high and he tied a career high with four steals ... Scored 15 in the first half (6-of-10 FG and 3-of-4 3PT).
- LSU: Only scored nine points, but led the team with eight rebounds and five assists ... Added two blocked shots.
- @ ALABAMA: Scored 13 points, going 6-of-6 at the line, and was +8 in his 30:13 played (best among players that played over 20 minutes).
- vs VANDY: After being down 14 at the break and scoring zero points, had 18 second-half points to help force overtime ... Was 6-of-10 from the field in the period including 2-of-4 from deep.

| | | | | T | RAN | ION | MAR | 116 | 2023 | -24 | GA | ME S | TΑ | S | | | | | | | | | |
|--------------------|----------|------|--------|-----|-----|------|-----|-----|-------|-----|-----|-------|-----|-----|---------|-------|---------|-----|------|------|---|-----|------|
| Opponent | Date | GS | Min | FG | FGA | Pct | 3FG | 3A | Pct | FT | FTA | Pct | 0 | D | Tot Avo | PF FO | 1 | A T | TO B | lk S | 1 | Pts | Avg |
| ALCORN | 11/06/23 | * | 21 | 6 | 8 | .750 | 4 | 6 | .667 | 0 | 0 | .000 | 0 | 1 | 1 1.0 | 0 0 | | 3 | 1 | 0 | 1 | 16 | 16.0 |
| GARDNER-WEBB | 11/10/23 | * | 27 | 6 | 12 | .500 | 0 | 2 | .000 | 2 | 4 | .500 | 0 | 3 | 3 2.0 | 2 0 | | 2 | 1 | 1 | 0 | 14 | 15.0 |
| OLD DOMINION | 11/13/23 | * | 21 | 2 | 7 | .286 | 1 | 3 | .333 | 2 | 2 | 1.000 | 0 | 6 | 6 3.3 | 4 0 | | 1 | 0 | 0 | 0 | 7 | 12.3 |
| UNC GREENSBORO | 11/17/23 | * | 38 | 9 | 15 | .600 | 0 | 2 | .000 | 3 | 5 | .600 | 0 | 2 | 2 3.0 | 3 0 | Т | 1 | 2 | 0 | 3 | 21 | 14.5 |
| vs Stanford | 11/22/23 | * | 41 | 6 | 15 | .400 | 1 | 4 | .250 | 12 | 15 | .800 | 0 | 1 | 1 2.6 | 4 0 | | 1 | 1 | 0 | 1 | 25 | 16.6 |
| vs Memphis | 11/23/23 | * | 26 | 4 | 9 | .444 | 0 | 2 | .000 | 4 | 5 | .800 | 0 | 1 | 1 2.3 | | | 0 | 1 | 0 | 1 | 12 | 15.8 |
| vs North Carolina | 11/24/23 | * | 33 | 13 | 17 | .765 | 4 | 6 | .667 | 4 | 7 | .571 | 0 | 5 | 5 2.7 | 3 0 | | 0 | 1 | 1 | 0 | 34 | 18.4 |
| DUKE | 11/29/23 | DNI | P-Inj | | | | | | | | | | | | | | | | | | | | |
| FURMAN | 12/04/23 | | 26 | 3 | 6 | .500 | 0 | 2 | .000 | 1 | 2 | .500 | 0 | 3 | 3 2.8 | | | | 4 | | 2 | 7 | 17.0 |
| vs Oklahoma | 12/09/23 | * | 33 | 3 | 7 | .429 | 0 | 2 | .000 | 2 | 2 | 1.000 | 0 | 2 | 2 2.7 | | | 2 | 1 | | 0 | 8 | 16.0 |
| vs Lipscomb | 12/16/23 | | 31 | 6 | 12 | .500 | 3 | 4 | .750 | 2 | 2 | 1.000 | 0 | 3 | 3 2.7 | 3 0 | | | 2 | 1 | 0 | 17 | 16.1 |
| ABILENE CHRISTIAN | 12/21/23 | | 35 | 9 | 14 | .643 | 2 | 2 | 1.000 | 5 | 6 | .833 | 2 | 9 | 11 3.5 | | | | 2 | 0 | 0 | 25 | 16.9 |
| UNCW | 12/30/23 | * | 24 | 5 | 8 | .625 | 1 | 2 | .500 | 7 | 8 | .875 | 1 | 1 | 2 3.3 | | | | 0 | 1 | 1 | 18 | 17.0 |
| AUBURN | 01/06/24 | * | 29 | 3 | 8 | .375 | 1 | 3 | .333 | 3 | 4 | .750 | 1 | 4 | 5 3.5 | | | 2 | 1 | 0 | 0 | 10 | 16.5 |
| at Georgia | 01/10/24 | * | 36 | 7 | 14 | .500 | 0 | 4 | .000 | 10 | 10 | 1.000 | 0 | 7 | 7 3.7 | | | | 2 | | 3 | 24 | 17.0 |
| at Florida | 01/13/24 | * | 30 | 6 | 14 | .429 | 0 | 2 | .000 | 0 | 0 | .000 | 1 | 3 | 4 3.7 | | | 2 | 1 | | 2 | 12 | 16.7 |
| TEXAS A&M | 01/16/24 | * | 40 | 8 | 15 | .533 | 2 | 3 | .667 | 17 | 22 | .773 | 0 | 5 | 5 3.8 | 3 0 | | 0 | 3 | 3 | 0 | 35 | 17.8 |
| SOUTH CAROLINA | 01/20/24 | * | 32 | 6 | 13 | .462 | 2 | 3 | .667 | 4 | 4 | 1.000 | 0 | 2 | 2 3.7 | 2 0 | | 1 | 1_ | 0 | 1 | 18 | 17.8 |
| at Ole Miss | 01/24/24 | | IP-III | | | | | | | | | | | | | | | | | | | | |
| KENTUCKY | 01/27/24 | * | 37 | 5 | 17 | .294 | 0 | 4 | .000 | 1 | 2 | .500 | 1 | 7 | 8 3.9 | | | 3 | 3 | | 2 | 11 | 17.4 |
| at Missouri | 01/31/24 | * | 34 | 8 | 13 | .615 | 0 | 0 | .000 | 6 | 8 | .750 | 0 | 4 | 4 3.9 | | | 1 | 3 | 2 | 3 | 22 | 17.7 |
| at LSU | 02/03/24 | * | 34 | 7 | 13 | .538 | 1 | 3 | .333 | 5 | 5 | 1.000 | 2 | 4 | 6 4. | | | 0 | 1_ | _ | 2 | 20 | 17.8 |
| GEORGIA | 02/10/24 | * | 39 | 4 | 8 | .500 | 0 | 0 | .000 | 5 | 8 | .625 | 0 | 5 | 5 4. | 1 0 | | 2 | 2 | 2 | 3 | 13 | 17.6 |
| TENNESSEE | 02/14/24 | * | 28 | 4 | 10 | .400 | 2 | 6 | .333 | 2 | 2 | 1.000 | 0 | 2 | 2 4.0 | 4 0 | | 1 | 4 | | 3 | 12 | 17.3 |
| at Mississippi St. | 02/17/24 | * | 28 | 2 | | .286 | 1 | 3 | .333 | 1 | 1_ | 1.000 | 0 | 3 | 3 4.0 | 5 1 | _ | | 2 | 2 | 1 | 6 | 16.8 |
| at Texas A&M | 02/20/24 | * | 36 | 8 | 16 | .500 | 2 | 3 | .667 | 8 | 10 | .800 | 0 | 6 | 6 4.0 | 3 0 | | _ | 3 | 1 | 1 | 26 | 17.2 |
| MISSOURI | 02/24/24 | * | 36 | 3 | 7 | .429 | 2 | 3 | .667 | 2 | 4 | .500 | 3 | 4 | 7 4.2 | | _ | | 0 | 1 | 0 | 10 | 16.9 |
| VANDERBILT | 02/27/24 | * | 37 | 3 | 11 | .273 | 1 | 5 | .200 | 8 | 8 | 1.000 | 0 | 6 | 6 4.2 | | | | 2 | _ | 0 | 15 | 16.8 |
| at Kentucky | 03/02/24 | * | 35 | 10 | 20 | .500 | 3 | 6 | .500 | 0 | 0 | .000 | 1 | 3 | 4 4.2 | | _ | 3 | 4 | | 4 | 23 | 17.1 |
| LSU | 03/06/24 | * | 38 | 2 | 8 | .250 | 0 | 3 | .000 | 5 | 7 | .714 | 1 | 7 | 8 4.4 | | | 5 | 3 | _ | 0 | 9 | 16.8 |
| at Alabama | 03/09/24 | * | 30 | 3 | 10 | .300 | 1 | 4 | .250 | 6 | 6 | 1.000 | _1_ | 2 | 3 4.3 | | \perp | 1_ | 1_ | 0 | 1 | 13 | 16.7 |
| vs Vanderbilt | 03/13/24 | * | 38 | 6 | 12 | .500 | 2 | 6 | .333 | 4 | 4 | 1.000 | 0 | 4 | 4 4.3 | | | 2 | 1 | 0 | 1 | 18 | 16.7 |
| vs South Carolina | 03/14/24 | * | 35 | 1 | 4 | .250 | 0 | 1_ | .000 | 0 | 0 | .000 | 1 | 2 | 3 4.3 | | | 3 | 1_ | | 0 | 2 | 16.2 |
| <u>Totals</u> | | 28 1 | 800 | 168 | 350 | .480 | 36 | 99 | .364 | 131 | 163 | .804 | 15 | 117 | 132 4.3 | 89 3 | 5 | 7 5 | 54 2 | 24 3 | 6 | 503 | 16.2 |

| R | AZORBACKS 2 |
|---|-------------|
| | |
| | |

| MA | RK | S | 26 | RS | ON | ΔL | BES | TS |
|----|----|---|----|----|----|----|-----|----|

| POINT | S | |
|---------|----|-------------------------|
| Season: | 35 | vs Texas A&M (01/16/24) |
| Career: | 35 | vs Texas A&M (01/16/24 |
| SEC: | 35 | vs Texas A&M (01/16/24) |

FG MADE

| Season: | 13 | vs North Carolina (11/24/23) |
|---------|--------|------------------------------|
| Career: | 13 | vs North Carolina (11/24/23) |
| SEC: | 8 (3x) | LAST at Texas A&M (02/20/24) |

FG ATTEMPTED at Kantucky (03/02/24)

| 2-DAI | NT EG | MADE | |
|-----------|-------|-------------|--------------|
| SEC: | 20 | at Kentucky | (03/02/24) |
| Career: | 20 | | / (03/02/24) |
| Jugger 1. | LU | ut nemtucky | |

4 (2x) LAST vs North Carolina (11/24/23) LAST vs North Carolina (11/24/23) **Career: 4 (2x)** SEC: 2 vs Texas A&M (01/16/24)

LAST vs North Carolina (11/24/23)

vs Ahilene Christian 12/21/23

... ACM (01/1//24)

3-PT FG ATTEMPTS

| career: | 0 | vs South Carolina (12/05/20) |
|---------|----|------------------------------|
| SEC: | 4 | at Georgia (01/10/24) |
| FT MA | DE | |
| Season: | 17 | vs Texas A&M (01/16/24) |
| Carnors | 17 | VC Toyne ASM (01/16/24) |

vs Texas A&M (01/16/24)

| rı mı | | |
|---------|----|-------------------------|
| Season: | 22 | vs Texas A&M (01/16/24) |
| Career: | 22 | vs Texas A&M (01/16/24) |
| SEC: | 22 | vs Texas A&M (01/16/24) |

REBOUNDS

| ACCIO | :TE | |
|---------|-----|-------------------------------|
| SEC: | 8 | vs Kentucky (01/27/24) |
| Career: | 11 | vs Abilene Christian 12/21/23 |
| | | |

| Season: | 5 | at Texas A&M (02/20/24) |
|---------|---|--------------------------|
| Career: | 7 | vs Cincinnati (03/14/21) |
| SEC: | 5 | at Texas A&M (02/20/24) |
| | _ | |

STEALS

| Season: | 4 | at Kentucky (03/02/24) |
|---------|--------|-----------------------------|
| Career: | 4 (2x) | LAST at Kentucky (03/02/24) |
| SFC: | 4 | at Kentucky (03/02/24) |

BLOCKED SHOTS

| 3692011° | 3 (ZX) | LAST VS TEXAS A&M (UI/10/24) |
|----------|--------|------------------------------|
| Career: | 3 (2x) | LAST vs Texas A&M (01/16/24) |
| SEC: | 3 (2x) | LAST vs Texas A&M (01/16/24) |

| Season: | 41:08 | vs Stanford (11/22/23) |
|---------|-------|-------------------------|
| Career: | 41:08 | vs Stanford (11/22/23) |
| SEC: | 40:00 | vs Texas A&M (01/16/24) |

| | | | | | | | | 11/1 | | V/AR | R CAL | KEEK. | <u> Stati</u> | <u> </u> |) | | | | | | | | | | |
|----------------|-----|----|------|------|-----|-----|------|------|------|------|-------|-------|---------------|----------|-----|-----|-----|-----|------|-----|-----|-----|-----|------|------|
| Year | GP | GS | Min | Avg | FG | FGA | Pct | 3FG | 3FGA | Pct | FT | FTA | Pct | Off | Def | Tot | Avg | PF | FO I | Ast | TO | Blk | Stl | Pts | Avg |
| 2020-21 (UH) | 32 | 4 | 642 | 20.1 | 85 | 224 | .379 | 19 | 73 | .260 | 62 | 81 | .765 | 24 | 71 | 95 | 3.0 | 55 | 1 | 55 | 37 | 5 | 30 | 251 | 7.8 |
| 2021-22 (UH) * | 7 | 0 | 143 | 20.4 | 25 | 55 | .455 | 5 | 18 | .278 | 16 | 17 | .941 | 3 | 14 | 17 | 2.4 | 17 | 0 | 17 | 10 | 2 | 10 | 71 | 10.1 |
| 2022-23 (UH) | 37 | 37 | 1088 | 29.4 | 128 | 328 | .390 | 29 | 119 | .328 | 80 | 102 | .784 | 47 | 134 | 181 | 4.9 | 71 | 1 | 67 | 45 | 15 | 39 | 375 | 10.1 |
| 2023-24 (ARK) | 31 | 28 | 1008 | 32.5 | 168 | 350 | .480 | 36 | 99 | .364 | 131 | 163 | .804 | 15 | 117 | 132 | 4.3 | 89 | 3 | 57 | 54 | 24 | 36 | 503 | 16.2 |
| TOTAL | 107 | 69 | 2881 | 26.9 | 406 | 957 | .424 | 89 | 309 | .288 | 289 | 363 | .796 | 89 | 336 | 425 | 4.0 | 232 | 5 | 196 | 146 | 46 | 115 | 1190 | 11.1 |

TRAMON MARY CAREER STATISTICS

The 2023-24 season is his final year of collegiate eligibility ... Major: Sociology ... Born on Jan. 31, 2000, in Washington, D.C. ... Son of Maria Mitchell ... Has a twin brother (Makhel)

- · His season FG% of .662 (104-of-157) in 2022-23 ranks fourth on the Razorback single-season list.
- AFTER SCORING 1 point vs Tennessee ... bounced back with a then career-high 21 points at Miss State followed by a career-high, 22-point outing at Texas A&M
- Scored double figures in 12 of the last 14
- ^ Averaged 13.5 pts (thanks to 54-of-66 (81.8%) FT) 6.8 rebounds and 1.7 blocks (24 total)
- ^ Take out his 1-pt game vs UT and O-pt game vs Vandy, he averaged 16.2 ppg, 7.4 rebs, 2.0 blocks
- Ranked 6th in the SEC in blocks/gm (1.39) & 7th in total blocks (46) ... 13th in double-doubles (4)
- ^ Had 9 games with three-plus rejections

2023-24 HIGHLIGHTS

- GWU: In 17 minutes, was a team-best +23 ... Had five points, five rebounds, two assists and four blocked shots.
- ODU: Had a double-double (15 points and 10 rebounds) and was 6-of-7 from the field.
- DUKE: Led the team with a +12, making all three of his shots to scored six points.
- LIPSCOMB: Was 6-of-6 from the field and scored 12 points ... Added five rebounds and a blocked shot.
- @ GEORGIA: Tied for the team lead with three assists and three blocked shots.
- @ FLORIDA: Once again had three blocked shots.
- KENTUCKY: Recorded his second double-double of the season with 12 points and 13 rebounds while adding four blocked shots ... Was 8-of-10 at the free throw line.
- @ MIZZOU: Had a career game (on his 24th birthday) in the win with his second-straight double-double (his first time to post double-doubles in back-to-back games) with 19 points and 14 rebounds ... Tied his then career-high with 19 points while making a career-high eight field goals (entered the game with three dunks for the year and had four vs the Tigers) ... His 14 rebounds were his best in an SEC game while ranking as his second-best career total ... Helped Arkansas to a 19-point halftime lead with 14 points and eight rebounds.
- @ LSU: For the third straight game, scored in double figures with 10 points (3-of-4 FG / 4-of-4 FT) and led the team with four assists, tying his SEC high.
- GEORGIA: Pumped in 14 (4-of-6 FG and 6-of-8 FT) with three blocked shots while tying for the team lead with five rebonds ... Scored 10 in the second half (3-of-3 FG) ... INSIDE THE FINAL THREE MINUTES, hit a layup to put Arkansas up one (69-68) with 2:26 left, assisted on a 3-pointer to put Arkansas up two (72-70). made a layup with 54 seconds left to put Arkansas up two (74-72) and got a defensive rebounds then hit two free throws for a five-point Arkansas lead (77-72).
- @ MISS STATE: Scored a then career-high 21 points at Mississippi State with nine rebounds ... Was 8-of-12 from the field and 5-of-5 at the line ... The 8 FG made ties his career high ... Scored 15 of his 21 in the second half, making all five FT, with six of his nine rebounds and both blocked shots ... Made several critical plays in the second half ... With 12:28 left, he converted an old-fashioned 3-point play to tie the game at 46 ... Blocked a shot and made a layup to put the Hogs up two, 48-46 ... With 3:42 left in the game, Mitchell made two free throws to knot the game at 59 ... Had a dunk to square the game at 61 ... With 2:12 left, Mitchell grabbed an offensive rebound and made the putback for a 63-61 Arkansas lead.
- @ TEXAS A&M: Tallied his fourth double-double with 22 points and 13 rebounds ... 22 points was a career high ... Also had career highs at the free throw line for makes (10) and attempts (12) ... and tied an SEC high with four blocked shots ... Had 13 first-half points with five rebounds (4-of-5 FG and 5-of-7 FT).
- @ KENTUCKY: Scored 13 points, going 4-of-6 from the field and 5-of-5 at the line.
- LSU: Was spectacular in the win, scoring 19 points, grabbing eight rebounds and blocking three shots ... Tied his career high with eight FG made (8-of-10).
- @ ALABAMA: Tied his season and SEC high with four blocked shots ... Scored 18 points (7-of-9 FG. 4-of-6 FT).
- vs VANDY: Stuffed the stat sheet in the first round win SEC Tourney win with 18 points (7-of-11 FG), six rebounds, three assists and three blocked shots.
- vs SOUTH CAROLINA: Continued his strong play with 15 points (7-of-11 FG) and five rebounds.

| | | | | M | M | I MI | TCH | :11 | 202 | 3-24 | I G | AME | STAT | S | | | | | | | | | |
|--------------------|----------|----|------|-----|-----|-------|------------|-----|------|------|-----|-------|-------|-----|---------|----|----|----|-----|-----|-----|-----|-----|
| Opponent | Date | GS | Min | FG | FGA | Pct | 3FG | 3A | Pct | FT | FTA | Pct | 0 | D 1 | Tot Avg | PF | F0 | A | TO | Blk | Stl | Pts | Avg |
| ALCORN | 11/06/23 | | 4 | 0 | 0 | .000 | 0 | 0 | .000 | 0 | 0 | .000 | 0 | 0 | 0 0.0 | 1 | 0 | 0 | 0 | 0 | 0 | 0 | 0.0 |
| GARDNER-WEBB | 11/10/23 | | 17 | 1 | 2 | .500 | 0 | 0 | .000 | 3 | 4 | .750 | 1 | 4 | 5 2.5 | 1 | 0 | 2 | - 1 | 4 | 0 | 5 | 2.5 |
| OLD DOMINION | 11/13/23 | | 30 | 6 | 7 | .857 | 0 | 0 | .000 | 3 | 5 | .600 | 3 | 7 | 10 5.0 | 1 | 0 | 1 | 0 | 1 | 0 | 15 | 6.7 |
| UNC GREENSBORO | 11/17/23 | | 8 | 1 | | 1.000 | 0 | 0 | .000 | 0 | 0 | .000 | 0 | 0 | 0 3.8 | 4 | 0 | 1 | 2 | 1 | 0 | 2 | 5.5 |
| vs Stanford | 11/22/23 | * | 17 | 3 | 7 | .429 | 0 | 0 | .000 | 0 | 0 | .000 | 2 | 1 | 3 3.6 | 0 | 0 | 0 | 1 | 0 | 1 | 6 | 5.6 |
| vs Memphis | 11/23/23 | * | 17 | 2 | 2 | 1.000 | 0 | 0 | .000 | 0 | - 1 | .000 | 0 | 2 | 2 3.3 | 4 | 0 | 1 | 2 | 2 | 0 | 4 | 5.3 |
| vs North Carolina | 11/24/23 | * | 11 | 2 | 5 | .400 | 0 | 0 | .000 | 1 | 1 | 1.000 | 0 | 1 | 1 3.0 | 5 | 1 | 0 | 1 | 0 | 0 | 5 | 5.3 |
| DUKE | 11/29/23 | | 10 | 3 | 3 | 1.000 | 0 | 0 | .000 | 0 | 0 | .000 | 0 | 3 | 3 3.0 | 4 | 0 | 1 | 0 | 0 | 1 | 6 | 5.4 |
| FURMAN | 12/04/23 | | 12 | 4 | 5 | .800 | 0 | 0 | .000 | 0 | 0 | .000 | 1 | 1 | 2 2.9 | 1 | 0 | 1 | 3 | 0 | 1 | 8 | 5.7 |
| vs Oklahoma | 12/09/23 | | 27 | 2 | 3 | .667 | 0 | 0 | .000 | 5 | 6 | .833 | 1 | 5 | 6 3.2 | 1 | 0 | 2 | 0 | 3 | 2 | 9 | 6.0 |
| vs Lipscomb | 12/16/23 | | 19 | 6 | 6 | 1.000 | 0 | 0 | .000 | 0 | 0 | .000 | 1 | 4 | 5 3.4 | 1 | 0 | 0 | 0 | 1 | 0 | 12 | 6.5 |
| ABILENE CHRISTIAN | 12/21/23 | | 8 | 0 | 1 | .000 | 0 | 0 | .000 | 1 | 2 | .500 | 0 | 3 | 3 3.3 | 3 | 0 | 1 | 2 | 1 | 0 | 1_ | 6.1 |
| UNCW | 12/30/23 | | 3 | 0 | 0 | .000 | 0 | 0 | .000 | 0 | 0 | .000 | 0 | 1 | 1 3.2 | 1 | 0 | 0 | 1 | 2 | 0 | 0 | 5.6 |
| AUBURN | 01/06/24 | | 9 | 1 | 3 | .333 | 0 | 0 | .000 | 0 | 0 | .000 | 0 | 3 | 3 3.1 | 1 | 0 | 1 | 0 | 0 | 0 | 2 | 5.4 |
| at Georgia | 01/10/24 | * | 23 | 3 | 4 | .750 | 0 | 0 | .000 | 1 | - 1 | 1.000 | 1 | 5 | 6 3.3 | 4 | 0 | 3 | 4 | 3 | 1 | 7 | 5.5 |
| at Florida | 01/13/24 | * | 23 | 0 | 3 | .000 | 0 | 0 | .000 | 0 | 0 | .000 | 1 | 3 | 4 3.4 | 1 | 0 | 0 | 2 | 3 | 0 | 0 | 5.1 |
| TEXAS A&M | 01/16/24 | | 3 | 0 | 0 | .000 | 0 | 0 | .000 | 0 | 0 | .000 | 0 | 0 | 0 3.2 | 1 | 0 | 1 | 0 | 0 | 0 | 0 | 4.8 |
| SOUTH CAROLINA | 01/20/24 | | 5 | 2 | 3 | .667 | 0 | 0 | .000 | 0 | 0 | .000 | 0 | 1 | 1 3.1 | 3 | | 1 | 1 | 0 | 0 | 4 | 4.8 |
| at Ole Miss | 01/24/24 | | 12 | 2 | 4 | .500 | 0 | 0 | .000 | 0 | 0 | .000 | 1 | 0 | 1 2.9 | 3 | | 0 | 1 | 1 | 0 | 4 | 4.7 |
| KENTUCKY | 01/27/24 | | 33 | 2 | 5 | .400 | 0 | 0 | .000 | 8 | 10 | .800 | 4 | | 13 3.5 | 0 | | 1 | 1 | 4 | 1 | 12 | 5.1 |
| at Missouri | 01/31/24 | | 34 | 8 | 13 | .615 | 0 | 0 | .000 | 3 | 4 | .750 | 5 | | 14 4.0 | 3 | | 2 | 2 | 0 | 0 | 19 | 5.8 |
| at LSU | 02/03/24 | | 29 | 3 | 4 | .750 | 0 | 0 | .000 | 4 | 4 | 1.000 | 0 | 3 | 3 3.9 | 3 | | 4 | 2 | 0 | 1 | 10 | 6.0 |
| GEORGIA | 02/10/24 | | 25 | 4 | 6 | .667 | 0 | 0 | .000 | 6 | 8 | .750 | 1 | 4 | 5 4.0 | 2 | | 1 | _1_ | 3 | 0 | 14 | 6.3 |
| TENNESSEE | 02/14/24 | | - 11 | 0 | 1 | .000 | 0 | 0 | .000 | 1 | 2 | .500 | 1 | 0 | 1 3.8 | 1 | | 0 | 0 | 0 | 0 | 1_ | 6.1 |
| at Mississippi St. | 02/17/24 | | 22 | 8 | 12 | .667 | 0 | 1_ | .000 | 5 | 5 | 1.000 | 4 | 5 | 9 4.0 | 5 | | 1 | 1_ | 2 | 2 | 21 | 6.7 |
| at Texas A&M | 02/20/24 | | 33 | 6 | 9 | .667 | 0 | 0 | .000 | 10 | 12 | .833 | 5 | | 13 4.4 | 3 | | 0 | 2 | 4 | 0 | 22 | 7.3 |
| MISSOURI | 02/24/24 | | 28 | 4 | 8 | .500 | 0 | 0 | .000 | 5 | 6 | .833 | 1 | 5 | 6 4.4 | 5 | | 3 | _1_ | 0 | _1_ | 13 | 7.5 |
| VANDERBILT | 02/27/24 | | 18 | 0 | 3 | .000 | 0 | 0 | .000 | 0 | 0 | .000 | 4 | 1 | 5 4.5 | 2 | 0 | 1 | 0 | 0 | 0 | 0 | 7.2 |
| at Kentucky | 03/02/24 | | 16 | 4 | 6 | .667 | 0 | 0 | .000 | 5 | 5 | 1.000 | 0 | 2 | 2 4.4 | 4 | | 2 | 2 | 0 | 0 | 13 | 7.4 |
| LSU | 03/06/24 | | 29 | 8 | 10 | .800 | 0 | 0 | .000 | 3 | 4 | .750 | 1 | 7 | 8 4.5 | 4 | | 1 | 3 | 3 | 1 | 19 | 7.8 |
| at Alabama | 03/09/24 | | 27 | 7 | 9 | .778 | 0 | 0 | .000 | 4 | 6 | .667 | 2 | 3 | 5 4.5 | 4 | | 1 | 4 | 4 | 0 | 18 | 8.1 |
| vs Vanderbilt | 03/13/24 | | 35 | 7 | 11 | .636 | 0 | 0 | .000 | 4 | 6 | .667 | 2 | 4 | 6 4.6 | 2 | | 3 | _1 | 3 | 2 | 18 | 8.4 |
| vs South Carolina | 03/14/24 | | 26 | 7 | 11 | .636 | 0 | 0 | .000 | 1 | 1 | 1.000 | 1 | 4 | 5 4.6 | 3 | | 1 | 2 | _1 | 0 | 15 | 8.6 |
| Totals | | 5 | 624 | 106 | 167 | .635 | 0 | 1 | .000 | 73 | 93 | .785 | 43 10 | 8 1 | l51 4.6 | 81 | 3 | 37 | 43 | 46 | 14 | 285 | 8.6 |
| | | | | | | | | | | | | | | | | | | | | | | | |

| CAREER DOUBLE-DO | ORFE2 | (14) |
|--------------------------------|--------------|---------|
| SOPHOMORE (at URI) | | (1) |
| 12/02/20 • SETON HALL | 11 pts | 11 reb |
| JUNIOR (at URI) | | (7) |
| 11/12/21 • BRYANT | 11 pts | 18 reb |
| 11/27//21 • GEORGIA STATE | 10 pts | 12 reb |
| 12/13/21 • at Milwaukee | 16 pts | 10 reb |
| 01/28/2 • at Dayton | 12 pts | 11 reb |
| 02/05/22 • UMÁSS | 13 pts | 13 reb |
| 02/12/22 • DAVIDSON | 16 pts | 11 reb |
| 02/19/2 • at George Washington | 13 pts | 10 reb |
| SENIOR (at ARK) | | (2) |
| 12/06/22 • UNC GREENSBORO | 13 pts | 14 reb |
| 02/18/23 • FLORIDA | 10 pts | 10 reb |
| 5th-YR SENIOR (at ARK) | | (4) |
| 11/13/23 • OLD DOMINION | 15 pts | 11 reb |
| 01/24/24 • KENTUCKY | # 12 pts | 13 reb |
| 01/31/24 • at Missouri | # 19 pts | 14 reb |
| 02/2-/24 • at Texas A&M | 22 pts | 13 rebs |
| # - back-to-back games | | |
| | | |

| | - |
|-------------------|--|
| | |
| | |
| | |
| | |
| | |
| | RAZORBACKS |
| | RAZORBACKS |
| | |
| | |
| | Will be a second |
| | |
| | <u> </u> |
| | |
| | |
| 3 | |
| , | The same of the sa |
| e
1 | 9 |
| !
S
 | |
| I | MAKHI'S PERSONAL BESTS |

| P | DINT | 5 | | | | | | |
|-----|-------|----|----|-------|-----|--------|-------|--|
| Sea | ason: | 22 | at | Texas | A&M | (02/2) | 0/24) | |
| Ca | reer: | 22 | at | Texas | A&N | 1 (02 | /20/2 | |
| CE | ٥. | 22 | -1 | T | ACM | 1001 | 20/24 | |

FG MADE Season: 8 (4x)

LAST vs LSU (03/06/24) Career: 8 (4x) LAST vs LSU (03/06/24) 8 (4x) LAST vs LSU (03/06/24) **FG ATTEMPTED**

at Missouri (01/31/24) Season: Career: 13 at Missouri (01/31/24) at Missouri (01/31/24)

3-POINT FG MADE Season:

Career: 1 (8x) LAST at Vanderbilt (01/14/23) at Vanderbilt (01/14/23)

t Saint Joseph's (03/05/22)

3-PT FG ATTEMPTS Season:

| oui cci. | • | at Junit Goschii 3 (GS/GS/EE/ | | | | | | |
|----------|--------|--------------------------------------|--|--|--|--|--|--|
| SEC: | 1 (2x) | LAST at Mississippi State (02/17/24) | | | | | | |
| FT MADE | | | | | | | | |
| Season: | 10 | at Texas A&M (02/20/24) | | | | | | |
| Career | 10 | at Toyas ASM (02/20/24) | | | | | | |

at Texas A&M (02/20/24)

| FT AT | TEMPT | ED |
|---------|---------|------------------------------|
| Season: | 12 | at Texas A&M (02/20/24) |
| Career: | 12 (3x) | LAST at Texas A&M (02/20/24) |
| SEC: | 12 | at Texas A&M (02/20/24) |

REBOUNDS

| Season: | 14 | at Missouri (01/31/24) |
|---------|----|------------------------|
| Career: | 18 | vs Bryant (11/21/21) |
| SEC: | 14 | at Missouri (01/31/24) |
| | | |

at Georgia (01/10/24)

| Career: | 8 | at UMass (01/15/22) |
|---------|--------|-----------------------|
| | | |
| SEC: | 4 (2x) | LAST at LSU (02/3/24) |
| CTEAL | e | |

2 (2x) LAST at Mississippi State (02/17/24) 3 (5x) LAST vs UNCA (12/21/22) Season:

| PEC: | 2 | at Mississippi State (UZ/11/24) |
|-------------|--------|---------------------------------|
| BLOC | KED S | HOTS |
| Season: | 4 (4x) | LAST at Alabama (03/09/24) |

| Career: | 6 | vs Saint Louis (U3/U3/22) | | | | | |
|---------|--------|----------------------------|--|--|--|--|--|
| SEC: | 4 (3x) | LAST at Alabama (03/09/24) | | | | | |
| MINUTES | | | | | | | |
| Season: | 34:40 | vs Vanderhilt (02/13/24) | | | | | |

| Season: | 34:4 |
|---------|------|

| Career: | 35:53 | at LSU (12/28/22) |
|---------|-------|-------------------|
| SEC: | | at LSU (12/28/22) |

| MAKHI MITCHELL CAREER STATISTICS | | | | | | | | | | | | | | | | | | | | | | | | |
|----------------------------------|-----|----|------|------|-----|-----|------|-----|------|-------|-----|-----|------|-----|-----|-----|-----|--------|-----|-----|-----|-----|-----|-----|
| Year | GP | GS | Min | Avg | FG | FGA | Pct | 3FG | 3FGA | Pct | FT | FTA | Pct | Off | Def | Tot | Avg | PF F0 | Ast | TO | Blk | Stl | Pts | Avg |
| 2019-20 (MD) | 12 | 6 | 111 | 9.2 | 12 | 34 | .353 | 0 | 0 | .000 | 12 | 22 | .545 | 10 | 29 | 39 | 3.3 | 19 0 | 2 | 8 | 8 | 2 | 36 | 3.0 |
| 2020-21 (URI) | 7 | 2 | 112 | 16.1 | 12 | 26 | .462 | 0 | 0 | .000 | 17 | 28 | .607 | 6 | 28 | 34 | 4.9 | 22 1 | 2 | 10 | 4 | 4 | 41 | 5.9 |
| 2021-22 (URI) | 31 | 27 | 749 | 24.1 | 121 | 232 | .522 | 7 | 23 | .304 | 59 | 113 | .522 | 50 | 175 | 225 | 7.3 | 91 2 | 48 | 87 | 43 | 30 | 308 | 9.9 |
| 2022-23 (ARK) | 36 | 31 | 727 | 20.2 | 104 | 157 | .662 | 1 | 1 | 1.000 | 43 | 66 | .652 | 58 | 134 | 192 | 5.3 | 97 7 | 39 | 33 | 49 | 31 | 252 | 7.0 |
| 2023-24 (ARK) | 33 | 5 | 624 | 18.9 | 106 | 167 | .635 | 0 | 1 | .000 | 73 | 93 | .785 | 43 | 108 | 151 | 4.6 | 81 3 | 37 | 43 | 46 | 14 | 285 | 8.6 |
| TOTAL | 119 | 71 | 2323 | 19.5 | 355 | 616 | .576 | 8 | 25 | .320 | 204 | 322 | .634 | 167 | 474 | 641 | 5.4 | 310 13 | 128 | 181 | 150 | 81 | 922 | 7.7 |

🥵 G • 6-6 • 215 • Grad Sr. (1) || Cincinnati, Ohio (Hargrave Military (Va.) Acad. / Cincinnati)

2023-24 is his final year of collegiate eligibility ... Graduated from Cincinnati (2023) - Interdisciplinary Studies ... Pursuing a second undergraduate degree from Arkansas in Arts & Sciences ... Born on Sept. 24, 1999, in Cincinnati, Ohio ... Son of the late Darren Davenport and Sheila Davenport ... Brothers: Michael & Joshua. Sisters: Gabrielle, Naomi & Deborah.

· Comes from a basketball family with mother Sheila (Morehead State), father Darren (Alcorn State), brother Michael (St. Deborah (Northwest Florida, current) playing college basketball

CAREER DOUBLE-DOUBLES (4)

| SOPHOMORE (at Cincy) | | (1) |
|----------------------|---------|--------|
| 01/07/21 • at SMU | 18 pts | 10 reb |
| 01/01/21 01/01/10 | 10 pts | .0 .00 |
| HINDO (-1-0') | | /21 |
| JUNIOR (at Cincy) | | (3) |
| 01/01/22 • TULANE | 19 pts | 10 reb |
| 02/15/22 • MEMPHIS | 20 pts | 11 reb |
| 02/23/22 • at IICF | | |
| 11/1/3/// • AT II('F | 150 nts | 12 reh |

2023-24 HIGHLIGHTS

- DUKE: Drew the start and scored six points thanks to a pair of 3-pointers late in the first half ... The second coming with 24 second left to give Arkansas a one-point lead.
- OKLAHOMA: Scored 12 points, making two 3's and four free throws.
- LIPSCOMB: Had his best stat sheet stuffer game with nine points, four rebounds, three assists and two steals.
- . @ GEORGIA: Tied his season high with four rebounds.
- @ FLORIDA: Earned the start and responded with a then season-high 13 points, making a pair of 3-pointers and going 5-of-7 at the line ... Tied his season high with three assists.
- SOUTH CAROLINA: Scored eight points, a team-best seven in the first half to keep Arkansas in striking distance.
- @ MISS STATE: Had five rebounds, his best a Razorback, including three offensive ... All four points came off offensive boards, a putback and later two free throws
- @ TEXAS A&M: Scored nine points, making a season-high four field goals and attempting an SEC high 10 shots ... Tied season high with two steals (entered game with six for the season).
- @ KENTUCKY: Scored a season-high 14 points and tied his season high with five rebounds ... Made a season-high three 3-poinrers.
- LSU: Brought great energy in the win ... For the second straight game, tied a season-high with five rebounds and had a season-high four assists
- @ Alabama: Very efficient in his 15:45 played, going 3-of-4 from the field including 2-of-3 from 3-point ... Finished with eight points and was +6.



ľS

| POINT | | RT'S PERSONAL BEST |
|---------|---------|------------------------------|
| Season: | 14 | at Kentucky (03/02/24) |
| Career: | 27 | vs Tulane (02/26/21) |
| SEC: | 14 | at Kentucky (03/02/24) |
| FG MA | DE | |
| Season: | 4 (2x) | LAST at Kentucky (03/02/24) |
| Career: | 10 | vs Tulane (02/26/21) |
| SEC: | 4 (2x) | LAST at Kentucky (03/02/24) |
| FG AT | TEMPT | ED |
| Season: | 10 (2x) | LAST at Texas A&M (02/20/24) |
| Career: | 16 (2x) | |
| SEC: | 10 | at Texas A&M (02/20/24) |
| 3-POI | NT FG | MADE |
| Season: | 3 | at Kentucky (03/02/24) |
| Career: | 7 (2x) | LAST vs Tulsa (01/20/22) |
| | 3 | at Kantucky (03/02/24) |

| JLU. | J | at helitucky (03/02/24) |
|---------|------|--------------------------------|
| 3-PT | FG | ATTEMPTS |
| Season: | 7 | at Florida (01/13/24) |
| Career: | 11 (| (2x) LAST vs Houston (03/11/22 |
| | | |

| SEC: | 7 | at Florida (01/13/24) | |
|---------|-----|-----------------------|--|
| FT M/ | ADE | | |
| Season: | 5 | at Florida (01/13/24) | |

| Career: | 5 (7x) | LAST at Florida (01/13/24) |
|---------|--------------|----------------------------|
| SEC: | 5 | at Florida (01/13/24) |
| FT ATT | FEMPT | |
| Season: | 7 | at Florida (01/13/24) |

vs Tulane (01/01/22)

| SEC: | 1 | at Florida (01/13/24) |
|---------|--------|------------------------|
| REBOU | JNDS | |
| Season: | 5 (3x) | LAST vs LSU (03/06/24) |
| Career: | 12 | at UCF (02/23/22) |
| | | |

Career: 9

Se

| Career: | 12 | at UCF (02/23/22) |
|---------|--------|-------------------------------|
| SEC: | 5 (3x) | LAST vs LSU (03/06/24) |
| ASSIS | TS | |
| Season: | 4 | vs LSU (03/06/24) |
| Career: | 6 (2x) | LAST vs Louisville (11/23/22) |

| C: | 4 | vs LSU (03/06/24) |
|--------|--------|------------------------------|
| TEA | LS | |
| ason: | 2 (2x) | LAST at Texas A&M (02/20/24) |
| areer: | 4 | vs SMU (03/12/21) |

| Career: | 4 | vs SMU (03/12/21) |
|---------|-----|-------------------------|
| SEC: | 2 | at Texas A&M (02/20/24) |
| BLOCI | KED | SHOTS |

| Season: | 2 | vs UNC Greensboro (11/17/23) |
|---------|--------|------------------------------|
| Career: | 2 (4x) | LAST vs UNCG (11/17/23) |
| SEC: | 1 (2x) | LAST at Missouri (01/31/24) |
| MINU1 | TES . | |

| Season: | 27:11 | vs Lipscomb (12/16/23) |
|---------|-------|--------------------------|
| Career: | 37:16 | vs Vanderbilt (03/04/21) |
| SEC: | 25:10 | at Florida (01/13/24) |

| Deponent Date GS Min F6 F64 Pct SF6 3A Pct F1 F14 Pct 0 0 Tot Avg PF F0 A T0 Bit St1 Pts Avg Avg | | | | J. | 1111 | W 1 : | וע ח | 77-7 | FU | NI 6 | UZ3 | 44. | UH | | <u> 11:</u> | <u>тэ</u> | | | | | | | | | |
|--|----------------|----------|----|-----|------|-------|------|------|-----|------|-----|-----|-------|----|-------------|-----------|-----|----------|----|-----|-----|-----|-----|-----|-----|
| CARDNER-WEBB | Opponent | | GS | Min | FG | FGA | Pct | 3FG | 3A | Pct | FT | FTA | Pct | 0 | D | Tot | Avg | PF | F0 | A | TO | Blk | StI | Pts | Avg |
| OLD DOMINION 11/13/23 13 1 4 250 1 2 500 0 <td>ALCORN</td> <td>11/06/23</td> <td></td> <td>19</td> <td>1</td> <td>6</td> <td>.167</td> <td>1</td> <td>6</td> <td>.167</td> <td>0</td> <td>0</td> <td>.000</td> <td>2</td> <td>1</td> <td>3</td> <td>3.0</td> <td>1</td> <td>0</td> <td>3</td> <td>0</td> <td>1</td> <td>0</td> <td>3</td> <td>3.0</td> | ALCORN | 11/06/23 | | 19 | 1 | 6 | .167 | 1 | 6 | .167 | 0 | 0 | .000 | 2 | 1 | 3 | 3.0 | 1 | 0 | 3 | 0 | 1 | 0 | 3 | 3.0 |
| UNCE GREENSBORO 11/12/23 * 10 0 1 .000 0 1 .000 0 0 .000 0 0 .000 0 0 .01.8 1 0 0 0 2 0 0 2.8 VS Stanford 11/22/23 * 10 0 1 .000 0 1 .000 0 0 .000 0 0 .000 0 0 .01.4 1 0 0 0 0 2 0 0 2.2 VS Memphis 11/23/23 DNP-Inj VS North Carolina 11/24/23 * 15 2 4 .500 2 4 .500 0 2 .000 0 0 .000 0 0 1.1 1 0 0 1 0 1 0 0 2.2 VS North Carolina DUKE 11/29/23 * 15 2 4 .500 2 4 .500 0 0 .000 0 0 0 0 1.1 1 0 0 1 0 1 0 1 0 6 3.7 FURMAN 12/04/23 * 11 2 4 .500 2 5 .400 4 6 .667 0 1 1 1 1.0 1 0 0 1 0 1 0 1 1 2 4.7 Substanting 1 1/6/23 * 2 7 3 10 .300 2 6 .333 1 2 .500 2 5 .400 4 6 .667 0 1 1 1 1.0 1 0 0 1 0 1 0 1 1 2 4.7 Substanting 1 1/2/30/23 4 1 2 .500 0 0 0.000 0 0 .000 0 0 .000 1 1 1 1.3 1 0 0 0 0 0 0 0 0 0 0 0 0 0 0 0 0 0 0 | GARDNER-WEBB | 11/10/23 | | 12 | 1 | 5 | | 1 | 3 | | 2 | 2 | 1.000 | 1 | 2 | 3 | 3.0 | 0 | 0 | 0 | 1 | 1 | 0 | 5 | |
| Note the treatment of 11/22/23 * 10 0 1 .000 0 1 .000 0 0 0 0 0 1.4 1 0 0 1 0 0 0 2.2 VS Nemphis | OLD DOMINION | 11/13/23 | | 13 | 1 | 4 | .250 | 1 | 2 | .500 | 0 | 0 | .000 | 0 | - 1 | 1 | 2.3 | 0 | 0 | 0 | 0 | 0 | 0 | 3 | 3.7 |
| VS Memphis 11/23/23 DNP-lnj VS North Carolina 11/24/23 25 3 8 .375 1 5 .200 2 1 1 .3 3 0 1 0 0 1 1 0 0 1 1 0 0 1 1 0 | UNC GREENSBORO | 11/17/23 | * | 6 | 0 | 1 | .000 | 0 | 1 | .000 | 0 | 0 | .000 | 0 | 0 | 0 | 1.8 | 1 | 0 | 0 | 0 | 2 | 0 | 0 | 2.8 |
| VS NORTÉ CAROLÍNA 11/24/23 25 38 375 15 200 22 1000 01 11 11 30 01 11 11 10 10 | vs Stanford | | * | 10 | 0 | 1 | .000 | 0 | 1 | .000 | 0 | 0 | .000 | 0 | 0 | 0 | 1.4 | 1 | 0 | 0 | 1 | 0 | 0 | 0 | 2.2 |
| DUKE | vs Memphis | | DN | | | | | | | | | | | | | | | | | | | | | | |
| FURMAN 12/04/23 * 11 2 4 .500 0 2 .000 0 0 .000 0 0 0 .0 1.0 1 0 1 0 1 1 4 3.8 vs Oklahoma 12/09/23 18 3 6 .500 2 5 .400 4 6 .667 0 1 1 1.0 1 0 0 1 0 1 12 4.7 vs Lipscomb 12/16/23 * 27 3 10 .300 2 6 .333 1 2 .500 0 2 2 4 1.3 1 0 3 1 0 2 .9 5.1 ABILENE CHRISTIAN 12/21/23 * 5 0 2 .000 0 2 .000 0 0 .000 0 1 1 1.3 1 0 0 0 0 0 0 0 4.6 UNCW 12/30/23 4 1 2 .500 0 0 0.000 0 0 .000 0 1 1 1.3 2 0 0 0 0 0 0 0 2 .44 AUBURN 01/06/24 DNP at Georgia 01/10/24 22 3 3 7 .429 1 5 .200 0 0 .000 1 3 4 1.5 2 0 1 0 0 0 0 7 4.6 at Florida 01/13/24 * 25 3 7 .429 2 3 .667 5 7 .714 0 0 0 1.4 1 0 3 0 0 1 13 5.2 TEXAS A&M 01/16/24 15 3 9 .333 2 6 .333 0 0 .000 0 1 1 1 1.3 2 0 0 0 1 1 0 8 5.6 at Ole Miss 01/24/24 16 1 5 .200 1 5 .200 0 0 .000 0 0 3 3 1.4 1 0 2 2 0 0 3 5.4 KENTUCKY 01/21/24 13 0 2 .000 0 2 .000 0 1 .000 0 1 1 1 1.3 3 0 0 0 1 1 0 0 8 5.6 at Missouri 01/31/24 * 3 0 0 .000 0 1 .000 0 1 2 .500 0 0 0 .000 0 0 3 3 1.4 1 0 0 2 2 0 0 3 5.4 KENTUCKY 01/21/24 13 0 2 .000 0 2 .000 0 1 .000 0 0 3 3 1.4 1 0 2 2 0 0 0 3 5.4 KENTUCKY 01/21/24 13 0 0 2 .000 0 2 .000 0 0 .000 0 0 1 1 1 3 3 0 0 0 0 0 0 0 0 1 5.2 at LSU 02/03/24 11 1 4 .250 1 3 .333 2 2 1.000 0 0 .000 0 1 2 .500 0 0 0 1.4 1 0 0 0 0 0 0 0 4.7 TENNESSEE 02/14/24 20 3 5 .600 2 4 .500 0 0 .000 0 1 2 1 3 1.6 4 0 0 0 1 0 0 0 4.7 TENNESSEE 02/14/24 26 1 6 .167 0 3 .300 0 2 2 .000 0 0 .000 0 1 1 1 1.6 4 0 2 0 0 0 3 4.8 at Mississippi St. 02/17/24 26 1 6 .167 0 3 .300 0 2 2 .1000 0 1 1 1 1.6 4 0 0 0 0 1 0 0 0 4.7 TENNESSEE 02/14/24 26 1 6 .167 0 3 .300 0 2 2 .1000 0 1 1 1 1.6 4 0 0 0 0 1 0 0 0 4 4.8 at Mentucky 03/02/24 16 3 4 .500 1 5 .500 0 0 .000 0 1 1 1 1.6 4 0 0 0 0 0 5 5.0 WANDERBILT 02/21/24 26 1 6 .167 0 3 .300 0 .000 0 1 1 1 1.6 4 0 0 0 0 0 3 3 4.9 WANDERBILT 02/21/24 26 1 6 .167 0 3 .300 0 0 .000 0 1 1 1 1.6 4 0 0 0 0 0 0 0 3 3 4.9 WANDERBILT 02/21/24 26 1 6 .167 0 0 .000 0 0 .000 0 1 1 1 1.6 4 0 0 0 0 0 0 0 0 0 0 0 0 0 0 0 0 0 0 | | | | | | 8 | | 1 | 5 | | 2 | 2 | | 0 | - 1 | 1 | | 3 | 0 | 1 | 2 | 0 | 1 | 9 | |
| VS OKIAHOMA 12/09/23 18 3 6 500 2 5 400 4 6 667 0 1 11 10 1 0 1 10 1 10 1 1 | | | | 15 | 2 | 4 | | 2 | 4 | | 0 | 0 | | 0 | 0 | 0 | 1.1 | 0 | 0 | 1 | 0 | 1 | 0 | 6 | |
| VS Lipscomb 12/16/23 * 27 3 10 .300 2 6 .333 1 2 .500 2 2 4 1.3 1 0 3 1 0 2 9 5.1 ABILENE CHRISTIAN 12/21/23 * 5 0 2 .000 0 2 .000 0 0 .000 0 1 1 1 1.3 1 0 0 0 0 0 0 0 4.6 UNCW 12/30/23 4 1 2 .500 0 0 .000 0 0 .000 1 0 1 1 1.3 2 0 0 0 0 0 0 2 4.4 AUBURN 01/06/24 DNP at Georgia 01/10/24 22 3 7 .429 1 5 .200 0 0 .000 1 3 4 1.5 2 0 1 0 0 0 7 .4.6 at Florida 01/13/24 * 25 3 7 .429 2 3 .667 5 7 .714 0 0 0 1.4 1 0 3 0 0 1 13 5.2 EXAS A&M 01/16/24 15 3 9 .333 2 6 .333 0 0 .000 0 1 1 1 1.3 2 0 0 0 1 1 0 0 8 5.4 OUTH CAROLINA 01/20/24 21 2 6 .333 1 4 .250 3 4 .750 1 0 1 1.3 2 0 0 1 1 0 0 8 5.6 at Ole Miss 01/24/24 16 1 5 .200 1 5 .200 0 0 .000 0 3 3 1.4 1 0 2 2 0 0 3 5.6 at Ole Miss 01/24/24 13 0 2 .000 0 2 .000 1 2 .500 0 0 .000 1 3 0 0 0 0 0 0 0 1 5 .2 at Missouri 01/31/24 14 0 1 .000 0 1 .000 0 0 .000 0 1 3 0 0 0 0 0 0 0 0 0 0 0 0 0 0 0 | | | * | | | 4 | | | | | 0 | 0 | | 0 | 0 | 0 | | 1 | 0 | - 1 | 0 | 1 | 1 | | |
| RETUCKY 01/27/24 13 0 2 .000 0 2 .000 0 0 .000 0 1 1 1.3 1 0 0 0 0 0 0 4.6 RETUCKY 01/27/24 13 0 2 .000 0 2 .000 0 0 .000 0 1 1 1.3 1 0 0 0 0 0 0 0 4.6 RETUCKY 01/27/24 13 0 2 .000 0 2 .000 0 0 .000 0 0 1 1 1 1.3 1 0 0 0 0 0 0 0 0 0 0 0 0 0 0 0 0 0 0 | vs Oklahoma | | | | 3 | 6 | | 2 | 5 | | 4 | 6 | | 0 | 1 | 1 | | 1 | 0 | 0 | 1 | 0 | 1 | 12 | |
| UNCW 12/30/23 4 1 2 500 0 0 000 0 0 000 0 1 0 1 1 1 3 2 0 0 0 0 0 0 2 4 4 AUBURN 01/06/24 DNP at Georgia 01/10/24 22 3 7 .429 1 5 .200 0 0 .000 0 1 3 4 1.5 2 0 1 0 0 0 7 4.6 at Florida 01/16/24 15 3 9 .333 2 6 .333 0 0 .000 0 1 1 1 1.3 2 0 0 1 1 0 0 1 1 3 5.2 TEXAS A&M 01/16/24 15 3 9 .333 2 6 .333 0 0 .000 0 1 1 1 1.3 2 0 0 0 1 1 1 0 8 5.4 OUTH CAROLINA 01/20/24 21 2 6 .333 1 4 .250 3 4 .750 1 0 1 1 1.3 2 0 0 1 1 0 0 8 5.4 OUTH CAROLINA 01/20/24 21 2 6 .333 1 4 .250 3 4 .750 1 0 1 1.3 3 0 1 1 0 0 8 5.4 KENTUCKY 01/27/24 16 1 5 .200 1 5 .200 0 0 0 0 0 0 3 3 1.4 1 0 2 2 0 0 3 5.4 KENTUCKY 01/27/24 13 0 2 .000 0 2 .000 1 2 .500 0 0 0 1 3 3 1.4 1 0 2 2 0 0 3 5.4 KENTUCKY 01/27/24 13 0 2 .000 0 2 .000 1 2 .500 0 0 0 1 3 3 1.4 1 0 2 2 0 0 0 3 5.4 KENTUCKY 01/27/24 13 0 2 .000 0 2 .000 1 2 .500 0 0 0 1 3 3 1.4 4 0 0 2 1 1 0 0 4 5.2 at Missouri 01/31/24 14 0 1 .000 0 1 .000 0 0 0 0 0 0 3 3 1.4 4 0 0 2 1 1 0 0 4.7 TENNESSEE 02/14/24 20 3 5 .600 2 4 .500 0 0 0 0 0 0 0 1 4 0 0 1 0 0 5 4.9 at Texas A&M 02/20/24 20 4 10 .400 1 6 .67 0 3 .000 2 2 .1000 1 2 3 1.5 4 0 1 1 0 0 5 4.9 at Texas A&M 02/20/24 20 4 10 .400 1 6 .67 0 3 .000 2 2 .1000 1 2 3 1.5 4 0 1 1 0 0 5 4.9 at Texas A&M 02/20/24 20 4 10 .400 1 6 .67 0 3 .000 2 2 .1000 1 2 3 1.5 4 0 1 1 0 0 5 4.9 at Texas A&M 02/20/24 20 4 10 .400 1 6 .67 0 3 .000 2 2 .1000 1 2 3 1.5 4 0 1 0 0 0 4.7 TENNESSEE 02/14/24 20 3 5 .600 2 4 .500 0 0 0 .000 0 0 0 1.4 0 0 0 1 0 0 0 4 4 .8 at Mississippi St. 02/17/24 26 1 6 .167 0 3 .000 2 2 .1000 1 2 3 1.6 4 0 0 0 0 2 9 5.0 MISSOURI 02/24/24 16 2 4 .500 1 3 .333 0 0 .000 0 1 1 1 1.6 4 0 2 0 0 0 3 4.9 texas A&M 02/20/24 20 4 10 .400 1 6 .67 0 0 .000 0 2 1 3 1.6 4 0 0 0 0 2 9 5.0 MISSOURI 02/24/24 26 1 5 .200 1 5 .000 1 3 .333 0 0 .000 0 1 4 5 1.7 1 0 1 2 0 0 1 4 5.2 LSU 03/06/24 28 2 4 .500 1 3 .333 0 0 .000 1 4 5 1.7 1 0 1 0 0 0 8 5.3 vS Wanderbill 03/13/24 5 0 4 .000 0 0 0 .000 0 0 .000 0 1 1 1 1 1.8 0 0 0 0 0 0 0 0 5.0 | | | | | 3 | 10 | | 2 | | | 1 | 2 | | 2 | 2 | 4 | | 1 | 0 | 3 | 1 | 0 | 2 | 9 | |
| AUBURN 01/06/24 01/10/24 22 3 7 .429 1 5 .200 0 0 0 0 0 0 0 1 3 4 1.5 2 0 1 0 0 0 7 4.6 6 6 6 6 7 7 .714 0 0 0 1,13/24 1 1 1 0 3 0 0 1 1 3 3 0 1 1 1 3 5.2 TEXAS AAM 01/16/24 15 3 9 .333 2 6 .333 0 0 .000 0 1 1 1 1,3 2 0 0 1 1 0 0 0 1 1 0 0 0 1 1 1 0 0 0 1 1 1 0 0 0 0 1 1 1 0 0 0 0 1 1 1 0 0 0 0 1 1 1 0 0 0 0 1 1 1 0 0 0 0 1 1 1 0 0 0 0 1 1 1 0 0 0 0 1 1 1 0 0 0 0 1 1 1 0 0 0 0 0 0 0 1 1 1 0 0 0 0 0 0 0 0 1 1 1 0 | | | * | 5 | 0 | | | 0 | | | | 0 | | 0 | 1 | 1 | | 1 | | 0 | _ | 0 | _ | | |
| at Georgia 01/10/24 22 3 7 .429 1 5 .200 0 0 .000 1 3 4 1.5 2 0 1 0 0 0 0 7 4.6 at Florida 01/13/24 * 25 3 7 .429 2 3 .667 5 7 .714 0 0 0 1.4 1 0 3 0 0 1 1 3 5.2 TEXAS A&M 01/16/24 15 3 9 .333 2 6 .333 0 0 .000 0 1 1 1.3 2 0 0 1 1 0 8 5.4 OUTH CAROLINA 01/20/24 21 2 6 .333 1 4 .250 3 4 .750 1 0 1 1.3 3 0 1 1 0 0 8 5.6 at Ole Miss 01/24/24 16 1 5 .200 1 5 .200 0 0 .000 0 1 1 1.3 3 0 1 1 1 0 0 8 5.6 tentucky 01/27/24 13 0 2 .000 0 2 .000 1 2 .500 0 0 0 .3 3 1.4 1 0 2 2 0 0 3 5.4 KENTUCKY 01/27/24 13 0 2 .000 0 2 .000 1 2 .500 0 0 0 1.3 0 0 0 0 0 0 0 1 5.2 at Missouri 01/31/24 14 0 1 .000 0 1 .000 0 0 .000 0 3 3 1.4 4 0 0 2 1 0 0 4.9 at LSU 02/03/24 11 1 4 .250 1 3 .333 2 2 1.000 1 2 3 1.5 4 0 1 1 0 0 5 4.9 GEORGIA 02/10/24 * 3 0 0 .000 0 0 .000 0 0 .000 0 0 0 .14 1 0 0 0 1 0 0 0 4.7 TENNESSEE 02/14/24 20 3 5 .600 2 4 .500 0 0 .000 0 0 0 1.4 1 0 0 0 1 0 0 0 4.8 at Mississippi St. 02/17/24 26 1 6 .167 0 3 .000 2 2 1.000 0 3 3 1.6 4 0 0 0 1 0 0 0 4 4.8 at Mississippi St. 02/17/24 26 1 6 .167 0 3 .000 2 2 1.000 0 3 3 1.6 4 0 0 0 0 2 9 5.0 MISSOURI 02/27/24 24 1 5 .200 1 3 .333 0 0 .000 0 1 1 1 1.6 4 0 2 0 0 0 3 4.8 at Texas A&M 02/20/24 20 4 10 .400 1 6 .167 0 0 .000 0 2 1 3 1.6 4 0 0 0 0 2 9 5.0 MISSOURI 02/27/24 26 1 6 .24 .500 1 3 .333 0 0 .000 0 1 4 5 1.7 1 0 1 2 0 0 1 4 5.2 LSU 03/06/24 28 2 4 .500 1 3 .333 0 0 .000 1 4 5 1.7 1 0 1 2 0 0 1 4 5.2 LSU 03/06/24 28 2 4 .500 1 3 .333 0 0 .000 1 4 5 1.7 1 0 1 2 0 0 1 4 5.2 LSU 03/06/24 28 2 4 .500 1 3 .333 0 0 .000 1 1 2 1.9 0 0 0 0 0 0 0 0 0 5.5 1.0 vs Vanderbilt 03/13/24 5 0 4 .000 0 2 .000 0 0 .000 0 1 1 1 1.8 0 0 0 0 0 0 0 5.5 1.0 vs Vanderbilt 03/13/24 6 0 2 .000 0 1 .000 0 0 .000 0 1 1 1 1.8 0 0 0 0 1 0 0 5.0 0 | | | | | 1 | 2 | .500 | 0 | 0 | .000 | 0 | 0 | .000 | 1 | 0 | 1 | 1.3 | 2 | 0 | 0 | 0 | 0 | 0 | 2 | 4.4 |
| at Florida 01/13/24 * 25 3 7 .429 2 3 .667 5 7 .714 0 0 0 1.4 1 0 3 0 0 1 13 5.2 TEXAS ABM 01/16/24 15 3 9 .333 2 6 .333 0 0.000 0 1 1 1.0 0 8 5.6 at Olle Miss 01/24/24 16 1 5 .200 1 5 .200 0 0 0.00 0 3 3 1.4 1 0 2 2 0 3 5.4 KENTUCKY 01/27/24 13 0 2 .000 0 2 .000 | | | | | | | | | | | | | | | | | | | | | | | | | |
| TEXAS A&M O1/16/24 15 3 9 .333 2 6 .333 0 0 .000 0 1 1 1.3 2 0 1 1 0 1 1 0 8 5.4 OUTH CAROLINA O1/20/24 21 2 6 .333 1 4 .250 3 4 .750 1 0 1 1 1 3 0 1 1 1 0 1 1 0 8 5.4 OUTH CAROLINA O1/20/24 16 1 5 .200 1 5 .200 1 5 .200 0 0 0 0 0 0 0 0 0 0 0 0 | | | | | | 7 | | 1 | | | _ | 0 | | 1 | 3 | 4 | 1.5 | | 0 | 1_ | 0 | 0 | 0 | 7 | |
| OUTH CAROLINA 01/20/24 21 2 6 .333 1 4 .250 3 4 .750 1 0 1 .3 3 0 1 1 0 0 8 5.6 at Ole Miss 01/24/24 16 1 5 .200 1 5 .200 0 0.000 0 3 3 1 1 0 2 0 0 3 3 1 1 0 2 0 | | | * | | | 7 | | | | | | 7 | | | 0 | 0 | | | | | 0 | 0 | 1 | | |
| at Ole Miss | | | | | | | | 2 | 6 | | | | | | _1_ | 1 | | | | 0 | _1_ | _1_ | 0 | | |
| RENTUCKY | OUTH CAROLINA | | | | 2 | 6 | | 1 | 4 | | 3 | 4 | | 1 | 0 | 1 | 1.3 | 3 | 0 | 1_ | 1 | 0 | 0 | 8 | |
| at Missouri 01/31/24 14 0 1 .000 0 1 .000 0 0 .000 0 3 3 1.4 4 0 0 2 1 0 0 4.9 at LSU 02/03/24 11 1 4 .250 1 3 .333 2 2 1.000 1 2 3 1.5 4 0 1 1 0 0 5 4.9 GEORGIA 02/10/24 3 0 0 .000 0 0 .000 0 0 .000 0 0 0 1.4 1 0 0 1 0 0 0 4.7 FENNESSEE 02/14/24 20 3 5 .600 2 4 .500 0 0 .000 0 0 .00 1 4 1 0 0 1 0 0 0 4 4.8 at Mississippi St. 02/17/24 26 1 6 .167 0 3 .000 2 2 1.000 3 2 5 1.5 3 0 1 0 0 0 4 4.8 at Texas A&M 02/20/24 20 4 10 .400 1 6 .167 0 0 .000 2 1 3 1.6 4 0 0 0 0 2 2 9 5.0 MISSOURI 02/24/24 16 2 4 .500 1 3 .333 0 0 .000 2 1 3 1.6 2 0 1 0 0 0 5 5.0 MISSOURI 02/27/24 24 1 5 .200 1 3 .333 0 0 .000 0 1 1 1 1.6 4 0 2 0 0 0 3 4.9 at Kentucky 03/02/24 25 4 6 .667 3 5 .600 3 3 1.000 1 4 5 1.7 1 0 1 2 0 0 14 5.2 ISU 03/06/24 28 2 4 .500 1 3 .333 0 0 .000 1 4 5 1.7 1 0 1 2 0 0 14 5.2 at Alabama 03/09/24 16 3 4 .750 2 3 .667 0 0 .000 0 1 4 5 1.9 4 0 4 1 1 0 5 5.2 at Alabama 03/13/24 5 0 4 .000 0 2 .000 0 0 .000 1 1 2 1.9 0 0 0 0 0 0 0 5.1 vs South Carolina 03/14/24 6 0 2 .000 0 1 .000 0 .000 0 1 1 1 1.8 0 0 0 0 0 0 0 5.5 | | | | | 1 | | | 1 | | | 0 | | | | 3 | | | 1 | | 2 | | 0 | 0 | 3_ | |
| at LSU 02/03/24 11 1 4 .250 1 3 .333 2 2 1.000 1 2 3 1.5 4 0 1 1 0 0 5 4.9 GEORGIA 02/10/24 * 3 0 0 .000 0 0 0.000 0 0 .000 0 0 0 1.4 0 0 0 1 0 0 0 4.7 EINNESSEE 02/14/24 20 3 5 .600 2 4 .500 0 0 .000 0 0 0 1.4 1 0 0 1 0 0 8 4.8 at Mississippi St. 02/17/24 26 1 6 .167 0 3 .000 2 2 1.000 3 2 5 1.5 3 0 1 0 0 0 0 4 4 8 at Texas A&M 02/20/24 20 4 10 .400 1 6 .167 0 0 .000 2 1 3 1.6 4 0 0 0 0 2 9 5.0 MISSOURI 02/24/24 16 2 4 .500 1 3 .333 0 0 .000 0 2 1 3 1.6 4 0 0 0 0 2 9 5.0 MISSOURI 02/24/24 16 2 4 .500 1 3 .333 0 0 .000 0 3 3 1.6 2 0 1 0 0 0 5 5.0 MISSOURI 02/27/24 24 1 5 .200 1 5 .200 0 0 .000 0 1 1 1 1.6 4 0 2 0 0 0 3 4.9 at Kentucky 03/02/24 25 4 6 .667 3 5 .600 3 3 1.000 1 4 5 1.7 1 0 1 2 0 0 14 5.2 LSU 03/06/24 28 2 4 .500 1 3 .333 0 0 .000 1 4 5 1.7 1 0 1 2 0 0 14 5.2 LSU 03/06/24 28 2 4 .500 1 3 .333 0 0 .000 1 4 5 1.7 1 0 1 2 0 0 14 5.2 LSU 03/06/24 28 2 4 .500 1 3 .333 0 0 .000 1 2 2 1.9 1 0 1 0 0 0 8 5.3 at Alabama 03/09/24 16 3 4 .750 2 3 .667 0 0 .000 0 2 2 1.9 1 0 1 0 0 0 8 5.3 vs Vanderbilt 03/13/24 5 0 4 .000 0 2 .000 0 0 .000 1 1 2 1.9 0 0 0 0 0 0 0 5 5.0 | | | | | 0 | 2 | | 0 | 2 | | 1 | | | 0 | 0 | | | 0 | 0 | 0 | 0 | 0 | 0 | 1_ | |
| GEORGIA 02/10/24 ** 3 0 0.000 0 0.000 0 0.000 0 0.14 0 0 1 0 0 4.7 TENNESSEE 02/14/24 20 3 5.600 2 4.500 0 0.000 0 0 1.4 1 0 0 1 0 0 1.0 0 0 4.7 TENNESSEE 02/17/24 26 1 6.167 0 3.000 2 2 1.000 3 2 5.1.5 3 0 1 0 0 0 4 4.8 at Texas ABM 02/20/24 20 4 10.400 1 6.167 0 0.000 2 1 3.1.6 4 0 0 0 2 9.5.0 MISSOURI 02/24/24 16 2 4.500 1 5.200 0 0.000 0 1 1.6 4 0 0 | | | | | 0 | 1 | | 0 | 1_ | | _ | | | 0 | 3 | | | 4 | 0 | 0 | 2 | 1_ | 0 | | |
| TENNESSEE 02/14/24 20 3 5 .600 2 4 .500 0 0 .000 0 0 0 1.4 1 0 0 1 0 0 8 4.8 at Mississippi st. 02/17/24 26 1 6 .167 0 3 .000 2 2 1.000 3 2 5 1.5 3 0 1 0 0 0 4 4.8 at Mississippi st. 02/17/24 26 1 6 .167 0 3 .000 2 2 1.000 3 2 5 1.5 3 0 1 0 0 0 4 4.8 at Texas A&M 02/20/24 20 4 10 .400 1 6 .167 0 0 .000 2 1 3 1.6 4 0 0 0 0 2 9 5.0 MISSOURI 02/24/24 16 2 4 .500 1 3 .333 0 0 .000 0 2 1 3 1.6 4 0 0 0 0 2 9 5.0 MISSOURI 02/27/24 24 1 5 5 .200 1 5 .000 0 0 .000 0 1 1 1 1.6 4 0 2 0 0 0 3 3 4.9 at Kentucky 03/02/24 25 4 6 .667 3 5 .600 3 3 1.000 1 4 5 1.7 1 0 1 2 0 0 0 14 5.2 LSU 03/06/24 28 2 4 .500 1 3 .333 0 0 .000 1 4 5 1.7 1 0 1 2 0 0 14 5.2 LSU 03/06/24 28 2 4 .500 1 3 .333 0 0 .000 1 4 5 1.7 1 0 1 2 0 0 14 5.2 LSU 03/06/24 28 2 4 .500 1 3 .333 0 0 .000 1 4 5 1.9 4 0 4 1 1 0 5 5 5.2 at Alabama 03/09/24 16 3 4 .750 2 3 .667 0 0 .000 0 2 2 1.9 1 0 1 0 0 0 8 5.3 vs Vanderbilt 03/13/24 5 0 4 .000 0 2 .000 0 0 .000 1 1 2 1.9 0 0 0 0 0 0 0 0 5.0 | | | | | 1 | 4 | | 1 | 3 | | 2 | 2 | | 1 | 2 | 3 | 1.5 | 4 | 0 | 1_ | 1 | 0 | 0 | 5 | |
| at Mississippi St. 02/17/24 26 1 6 .167 0 3 .000 2 2 1.000 3 2 5 1.5 3 0 1 0 0 0 4 4.8 at Texas A&M 02/20/24 20 4 10 .400 1 6 .167 0 0 .000 2 1 3 1.6 4 0 0 0 0 2 2 9 5.0 MISSOURI 02/24/24 16 2 4 .500 1 3 .333 0 0 .000 0 3 3 1.6 2 0 1 0 0 0 5 5.0 MISSOURI 02/27/24 24 1 5 .200 1 5 .200 0 0 .000 0 1 1 1.6 4 0 2 0 0 0 3 4.9 at Kentucky 03/02/24 25 4 6 .667 3 5 .600 3 3 1.000 1 4 5 1.7 1 0 1 2 0 0 14 5.2 ISU 03/06/24 28 2 4 .500 1 3 .333 0 0 .000 0 1 4 5 1.7 1 0 1 2 0 0 14 5.2 ISU 03/06/24 28 2 4 .500 1 3 .333 0 0 0 .000 1 4 5 1.7 1 0 1 2 0 0 14 5.2 at Alabama 03/09/24 16 3 4 .750 2 3 .667 0 0 .000 1 2 2 1.9 1 0 1 0 0 0 8 5.3 at Alabama 03/13/24 5 0 4 .000 0 2 .000 0 0 .000 1 1 2 1.9 0 0 0 0 0 0 5.1 vs South Carolina 03/14/24 6 0 2 .000 0 1 .000 0 0 .000 0 1 1 1 8 0 0 0 0 1 0 0 5.0 | | | * | | | | | | | | _ | | | _ | | | | 0 | | 0 | _1 | 0 | | | |
| at Texas ARM 02/20/24 20 4 10 .400 1 6 .167 0 0 .000 2 1 3 1.6 4 0 0 0 0 2 9 5.0 MISSOURI 02/24/24 16 2 4 .500 1 3 .333 0 0.000 0 3 3 1.6 2 0 1 0 0 .5 5.0 0 .000 0 1 1 1.6 4 0 <t< td=""><td></td><td></td><td></td><td></td><td>3</td><td>5</td><td></td><td>_</td><td></td><td></td><td></td><td></td><td></td><td>_</td><td></td><td></td><td></td><td>1</td><td>-</td><td>0</td><td>1</td><td>0</td><td>_</td><td></td><td></td></t<> | | | | | 3 | 5 | | _ | | | | | | _ | | | | 1 | - | 0 | 1 | 0 | _ | | |
| MISSOURI 02/24/24 16 2 4 .500 1 3 .333 0 0 .000 0 3 3 1.6 2 0 1 0 0 0 5 5.0 VANDERBILT 02/27/24 24 1 5 .200 1 5 .200 0 0 .000 0 1 1 1.6 4 0 2 0 0 0 3 4.9 1 4 Kentucky 03/02/24 25 4 6 .667 3 5 .600 0 3 3 1.000 1 4 5 1.7 1 0 1 2 0 0 14 5.2 LSU 03/06/24 28 2 4 .500 1 3 .333 0 0 .000 1 4 5 1.7 1 0 1 2 0 0 14 5.2 LSU 03/06/24 28 2 4 .500 1 3 .333 0 0 .000 1 4 5 1.9 4 0 4 1 1 0 5 5.2 at Alabama 03/09/24 16 3 4 .750 2 3 .667 0 0 .000 1 2 2 1.9 1 0 1 0 0 0 8 5.3 vs Vanderbilt 03/13/24 5 0 4 .000 0 2 .000 0 0 .000 1 1 2 1.9 0 0 0 0 0 0 0 5.0 vs South Carolina 03/14/24 6 0 2 .000 0 1 .000 0 0 .000 0 1 1 1 1.8 0 0 0 0 1 0 0 5.0 | | | | | 1 | | | 0 | 3 | | 2 | 2 | | | 2 | | | 3 | | 1_ | 0 | 0 | _ | | |
| VANDERBILT 02/27/24 24 1 5 200 1 5 200 0 0.000 0 1 1 6 4 0 2 0 0 0 3 4.9 at Kentucky 03/02/24 25 4 6 .667 3 5 .600 3 3 1.000 1 4 5 1.7 1 0 1 2 0 0 14 5.2 LSU 03/06/24 28 2 4 .500 1 3 .333 0 0 .000 1 4 5 1.7 1 0 4 1 1 0 5 5.2 at Alabama 03/09/24 16 3 4 .750 2 3 .667 0 0 0 0 0 2 2 1.9 1 0 0 0 8 5.3 vs Vanderbitt 03/13/24 | | | | | | | | 1 | | | | | | | 1_ | | | | | 0 | _ | | | | |
| at Kentucky 03/02/24 25 4 6 .667 3 5 .600 3 3 1.000 1 4 5 1.7 1 0 1 2 0 0 14 5.2 ISU 03/06/24 28 2 4 .500 1 3 3.333 0 0 .000 1 4 5 1.9 4 0 4 1 1 0 5 5 .2 at Alabama 03/09/24 16 3 4 .750 2 3 .667 0 0 .000 0 2 2 1.9 1 0 1 0 0 0 8 5.3 at Alabama 03/03/24 5 0 4 .000 0 2 .000 0 0 0.000 1 1 2 1.9 0 0 0 0 0 0 5.1 vs South Carolina 03/14/24 6 0 2 .000 0 1 .000 0 0 .000 0 1 1 1 1.8 0 0 0 0 1 0 0 5.0 | | | | | 2 | | | 1 | | | 0 | | | 0 | 3 | 3 | 1.6 | 2 | 0 | 1_ | 0 | 0 | 0 | | |
| LSU 03/06/24 28 2 4 .500 1 3 .333 0 0 .000 1 4 5 1.9 4 0 4 1 1 0 5 5.2 at Alabama 03/09/24 16 3 4 .750 2 3 .667 0 0 .000 0 2 2 1.9 1 0 1 0 0 0 8 5.3 vs Vanderbitt 03/13/24 5 0 4 .000 0 2 .000 0 0 0.000 1 1 2 1.9 0 0 0 0 0 0 5.1 vs South Carolina 03/14/24 6 0 2 .000 0 1 .000 0 0 .000 0 1 1 1 8 0 0 0 0 1 0 0 5.0 | VANDERBILT | | | | | 5 | | 1 | | | | | | 0 | _1_ | 1_ | | | | 2 | | 0 | 0 | | |
| at Alabama 03/09/24 16 3 4 .750 2 3 .667 0 0 .000 0 2 2 1.9 1 0 1 0 0 0 8 5.3 vs Vanderbilt 03/13/24 5 0 4 .000 0 2 .000 0 0 .000 1 1 2 1.9 0 0 0 0 0 0 5.1 vs South Carolina 03/14/24 6 0 2 .000 0 1 .000 0 0 .000 0 1 1 1 8 0 0 0 0 1 0 5.0 | | | | | | | | 3 | | | | | | | | | | <u> </u> | | 1_ | 2 | 0 | _ | | |
| vs Vanderbilt 03/13/24 5 0 4 .000 0 2 .000 0 0 .000 1 1 2 1.9 0 0 0 0 0 5.1 vs South Carolina 03/14/24 6 0 2 .000 0 1 .000 0 0 .000 0 1 1 1.8 0 0 0 0 1 0 5.0 | | | | | _ | | | 1 | | | _ | | | | | | | | - | 4 | 1 | 1 | _ | | |
| s South Carolina 03/14/24 6 0 2 .000 0 1 .000 0 0 .000 0 1 1 1.8 0 0 0 0 1 0 0 5.0 | | | | | | 4 | | | | | | | | 0 | 2 | | | | | 1_ | 0 | 0 | 0 | | |
| | | | | | | | | | 2 | | | | | 1 | 1 | 2 | | | - | 0 | 0 | 0 | _ | | |
| Totals 8 491 50 144 .347 29 101 .287 25 32 .781 17 40 57 1.8 49 0 27 18 10 8 154 5.0 | | 03/14/24 | | | | | | | 1 | | | | | _ | 1 | 1 | | | - | | 0 | 1 | 0 | | |
| | Totals | | 8 | 491 | 50 | 144 | .347 | 29 | 101 | .287 | 25 | 32 | .781 | 17 | 40 | 57 | 1.8 | 49 | 0 | 27 | 18 | 10 | 8 | 154 | 5.0 |

JEREMIAH DAVENPORT 2023-24 GAME STATS

| | JEREMIAH DAVENPORT CAREER STATISTICS | | | | | | | | | | | | | | | | | | | | | | | | |
|---------------|--------------------------------------|----|------|------|-----|------|------|-----|------|------|-----|-----|------|-----|-----|-----|-----|-----|------|-----|-----|-----|-----|------|------|
| Year | GP | GS | Min | Avg | FG | FGA | Pct | 3FG | 3FGA | Pct | FT | FTA | Pct | Off | Def | Tot | Avg | PF | FO I | Ast | TO | Blk | Stl | Pts | Avg |
| 2019-20 (UC) | 18 | 0 | 122 | 6.8 | 10 | 30 | .333 | 2 | 14 | .143 | 13 | 17 | .765 | 6 | 12 | 18 | 1.0 | 18 | 0 | 2 | 11 | 0 | 6 | 35 | 1.9 |
| 2020-21 (UC) | 23 | 14 | 656 | 28.5 | 96 | 210 | .457 | 48 | 127 | .378 | 30 | 39 | .769 | 29 | 86 | 115 | 5.0 | 42 | 0 | 39 | 42 | 3 | 19 | 270 | 11.7 |
| 2021-22 (UC) | 32 | 32 | 861 | 26.9 | 144 | 366 | .393 | 83 | 231 | .359 | 58 | 76 | .763 | 53 | 122 | 175 | 5.5 | 80 | 2 | 24 | 42 | 11 | 19 | 429 | 13.4 |
| 2022-23 (UC) | 36 | 15 | 919 | 25.5 | 105 | 299 | .351 | 72 | 218 | .330 | 44 | 53 | .830 | 38 | 113 | 151 | 4.2 | 60 | 2 | 53 | 24 | 11 | 27 | 326 | 9.1 |
| 2023-24 (ARK) | 31 | 8 | 491 | 15.8 | 50 | 144 | .347 | 29 | 101 | .287 | 25 | 32 | .781 | 17 | 40 | 57 | 1.8 | 49 | 0 | 27 | 18 | 10 | 8 | 154 | 5.0 |
| TOTAL | 132 | 69 | 3049 | 23.1 | 405 | 1049 | .386 | 234 | 691 | .339 | 170 | 217 | .783 | 143 | 373 | 516 | 3.9 | 249 | 4 | 145 | 137 | 35 | 79 | 1214 | 9.2 |

FULL BIO/STATS

G • 6-3 • 175 • Grad. Sr. (2) || Concord, Calif. (De La Salle HS / Lane (Ore.) CC)

@cadearbogast

@cadearbogast

Has this year and one other year of collegiate eligibility Graduated from Arkansas (2023) - B.S. in Communications

Pursuing a second undergraduate degree from Arkansas in Arts & Sciences

Born on August 23, 2000, in Walnut Creek, Calif. • Son of Peter and Carol Arbogast • Sister: Riley

- Third-year walkon ... Was on scholarship for the spring semester of 2022
- · Named to the 2022-23 SEC Winter Academic Honor Roll ... On the Department's AD Honor Roll (3.5-3.99 GPA) for Fall 2023.

2022-23 (Jr.at Arkansas):

· Scored his first collegiate points - a 3-pointer (1:32 in the 2nd half) that blew the roof off Bud Walton Arena - in the San Jose State win.

2021-22 (So. at Arkansas):

- Came to Arkansas as a walkon but earned a scholarship on Jan. 21 (watch) ... Played in four games, including the NCAA second-round win over New Mexico State ... Grabbed three rebounds and added an assist in the win at Georgia.



| CADE ARBOGAST CAREER STATISTICS | | | | | | | | | | | | | | | | | | | | | | | | | |
|---------------------------------|----|----|-----|-----|----|-----|------|-----|------|------|----|-----|------|-----|-----|-----|-----|----|----|-----|----|-----|-----|-----|-----|
| Year | GP | GS | Min | Avg | FG | FGA | Pct | 3FG | 3FGA | Pct | FT | FTA | Pct | Off | Def | Tot | Avg | PF | F0 | Ast | TO | Blk | Stl | Pts | Avg |
| 2021-22 | 4 | 0 | 3 | 0.8 | 0 | 4 | .000 | 0 | 2 | .000 | 0 | 0 | .000 | 2 | 1 | 3 | 0.8 | 0 | 0 | 1 | 0 | 0 | 0 | 0 | 0.0 |
| 2022-23 | 8 | 0 | 11 | 1.4 | 1 | 4 | .250 | 1 | 4 | .250 | 0 | 0 | .000 | 0 | 1 | - 1 | 0.1 | 1 | 0 | 0 | 0 | 0 | 0 | 3 | 0.4 |
| 2023-24 | 6 | 0 | 5 | 0.8 | 0 | 2 | .000 | 0 | 0 | .000 | 0 | 0 | .000 | 0 | 0 | 0 | 0.0 | 1 | 0 | 0 | 0 | 0 | 0 | 0 | 0.0 |
| TOTAL | 19 | 0 | 21 | 1.1 | 1 | 10 | .100 | 1 | 6 | .167 | 0 | 0 | .000 | 2 | 2 | 4 | 0.2 | 2 | 0 | 1 | 0 | 0 | 0 | 3 | 0.2 |

⋬ LAWSON BLAKE

FULL BIO/STATS



F • 6-10 • 240 • Jr. (2) || Fayetteville, Ark. (Link Year (Mo.) Prep)

X @lawsonblake

Including 2023-24, has TWO years of collegiate eligibility Major: Exercise Science

Born on January 3, 2002, in San Antonio, Texas Son of Larry and Allison Blake • Siblings: Carolina, Walker and Macey @lawson.blake

- · Third-year walkon
- Participated in the SEC Leadership Council in the summer of 2023.
- Named to the SEC First-Year Academic Honor Roll (2021-22) and the 2022-23 SEC Winter Academic Honor Roll.
- · Made the University's Chancellor's List (4.0 GPA) and the Department's Champions Honor Roll (4.0 GPA) for Fall 2022 and Fall 2023.

NAMED TO THE SEC COMMUNITY SERVICE TEAM

2023-24 (Junior):

· Grabbed a rebound and went 1-for-2 at the line versus Alcorn State

2022-23 (Sophomore):

· Played in nine games ... Scored his first career points in the win over Georgia, converting an old-fashion, 3-point play with 27 seconds left ... Grabbed his first career rebound in the win over Fordham ... Had a career-high two boards versus UNC Asheville.

2021-22 (Freshman):

· Made the team as a walkon ... Played in five games, including Arkansas' second-round NCAA Tournament win over New Mexico State.



| | LAWSON BLAKE CAREER STATISTICS | | | | | | | | | | | | | | | | | | | | | | | | |
|---------|--------------------------------|----|-----|-----|----|-----|------|-----|------|------|----|-----|------|-----|-----|-----|-----|----|----|-----|-----|-----|-----|-----|-----|
| Year | GP | GS | Min | Avg | FG | FGA | Pct | 3FG | 3FGA | Pct | FT | FTA | Pct | Off | Def | Tot | Avg | PF | F0 | Ast | T0 | Blk | Stl | Pts | Avg |
| 2021-22 | 5 | 0 | 5 | 1.0 | 0 | 0 | .000 | 0 | 0 | .000 | 0 | 0 | .000 | 0 | 0 | 0 | 0.0 | 0 | 0 | 0 | 0 | 0 | 0 | 0 | 0.0 |
| 2022-23 | 9 | 0 | 13 | 1.4 | 1 | 4 | .250 | 0 | 0 | .000 | 1 | 3 | .333 | 1 | 3 | 4 | 0.4 | 1 | 0 | 0 | 1 | 0 | 0 | 3 | 0.3 |
| 2023-24 | 4 | 0 | 2 | 0.5 | 0 | 0 | .000 | 0 | 0 | .000 | 1 | 2 | .500 | 0 | 1 | 1 | 0.3 | 0 | 0 | 0 | 0 | 0 | 0 | 1 | 0.3 |
| TOTAL | 18 | 0 | 20 | 1.1 | 1 | 4 | .250 | 0 | 0 | .000 | 2 | 5 | .400 | 1 | 4 | 5 | 0.3 | 1 | 0 | 0 | - 1 | 0 | 0 | 4 | 0.2 |

ARKANSAS RAZORBACKS

2023-24 SEASON RESULTS & LEADERS

| RECORD: | OVERALL | HOME | AWAY | NEUTRAL |
|----------------|---------|------|------|---------|
| ALL GAMES | 16-17 | 11-6 | 2-7 | 3-4 |
| CONFERENCE | 6-12 | 4-5 | 2-7 | 0-0 |
| NON-CONFERENCE | 10-5 | 7-1 | 0-0 | 3-4 |
| | | | | |

| DATE | TIME (CT) | R A | | OPPONENT | TV | | RESULT | ATTEND | RECORD | (SEC) | HIGH POINTS | HIGH REBOUNDS |
|----------|------------|-------|-------|---------------------------|------------------|-------|-----------|----------------|--------|-------|---|---|
| 11/06/23 | 7:00 pm | 14/14 | / | ALCORN | SEC Network Plus | W | 93-59 | 19200 | 1-0 | | (21)Khalif Battle | (8)Jalen Graham |
| 11/10/23 | 7:00 pm | 14/14 | / | GARDNER-WEBB | SEC Network Plus | W | 86-68 | 19200 | 2-0 | | (21)Khalif Battle | (7)Trevon Brazile |
| 11/13/23 | 7:00 pm | 14/14 | / | OLD DOMINION | SEC Network Plus | W | 86-77 | 19200 | 3-0 | | (17)El Ellis | (10)Makhi Mitchell |
| 11/17/23 | 7:00 pm | 14/14 | / | UNC GREENSBORO | SEC Network Plus | | 72-78 L | 19200 | 3-1 | | (21)Tramon Mark | (9)Trevon Brazile |
| 11/22/23 | 7:30 pm + | | | vs Stanford | ESPNU 2 | 20T W | 77-74 | 820 | 4-1 | | (25)Tramon Mark | (17)Trevon Brazile |
| 11/23/23 | 5:00 pm + | | | vs Memphis | ESPN | | 79-84 L | 982 | 4-2 | | (21)Khalif Battle | (10)Trevon Brazile |
| 11/24/23 | 1:00 pm + | 20/RV | 14/14 | vs North Carolina | ESPN2 | | 72-87 L | 1456 | 4-3 | | (34)Tramon Mark | (5)Tramon Mark |
| 11/29/23 | 8:25 pm % | RV/RV | 7/7 | DUKE | ESPN | W | 80-75 | √ 20344 | 5-3 | | (21)Khalif Battle | (11)Trevon Brazile |
| 12/04/23 | | RV/ | / | FURMAN | SEC Network Plus | W | 97-83 | 19200 | 6-3 | | (25)Khalif Battle | (10)Davonte Davis |
| 12/09/23 | 3:00 pm @ | RV/ | 19/22 | vs Oklahoma | ESPN2 | | 70-79 L | 17485 | 6-4 | | (13)Khalif Battle | (6)Makhi Mitchell |
| 12/16/23 | 5:15 pm & | | / | vs Lipscomb | SEC Network Plus | W | | 16361 | 7-4 | | (17)Tramon Mark | (6)Trevon Brazile |
| 12/21/23 | 6:00 pm | / | / | ABILENE CHRISTIAN | SEC Network | W | 83-73 | 19200 | 8-4 | | (25)Tramon Mark | (11)Tramon Mark |
| 12/30/23 | 4:00 pm | / | / | UNCW | SEC Network | W | 106-90 | 19200 | 9-4 | | (32)Keyon Menifield Jr. | (8)Trevon Brazile |
| 01/06/24 | 1:00 pm * | | 25/24 | AUBURN | ESPN2 | | 51-83 L | 19200 | 9-5 | 0-1 | (14)Keyon Menifield Jr. | (7)Trevon Brazile |
| 01/10/24 | 9:00 pm * | | / | at Georgia | ESPNU | | 66-76 L | 7820 | 9-6 | 0-2 | (24)Tramon Mark | (7)Tramon Mark |
| 01/13/24 | 4:00 pm * | | / | at Florida | ESPN | | 68-90 L | 10445 | 9-7 | 0-3 | (14)Layden Blocker | (7)Trevon Brazile |
| 01/16/24 | 8:00 pm * | / | / | TEXAS A&M | SEC Network | W | 78-77 | 19200 | 10-7 | 1-3 | (35)Tramon Mark | (6)Davonte Davis
(6)El Ellis |
| 01/20/24 | 12:00 pm * | - | | SOUTH CAROLINA | SEC Network | | 64-77 L | 19200 | 10-8 | 1-4 | (18)Tramon Mark | (7)Chandler Lawson |
| 01/24/24 | 8:00 pm * | / | RV/RV | at Ole Miss | ESPNU | | 51-77 L | 8207 | 10-9 | 1-5 | (11)Khalif Battle | (4)Trevon Brazile
(4)Khalif Battle |
| 01/27/24 | 5:00 pm * | / | 6/6 | KENTUCKY | ESPN | | 57-63 L | 19200 | 10-10 | 1-6 | (12)Makhi Mitchell | (13)Makhi Mitchell |
| 01/31/24 | 7:30 pm * | | / | at Missouri | SEC network | W | 91-84 | 11020 | 11-10 | 2-6 | (22)Tramon Mark | (14)Makhi Mitchell |
| 02/03/24 | 11:00 am * | / | / | at LSU | ESPN2 | | 74-95 L | 7880 | 11-11 | 2-7 | (20)Tramon Mark | (6)Tramon Mark |
| 02/10/24 | 5:00 pm * | / | / | GEORGIA | SEC Network | W | 78-75 | 19200 | 12-11 | 3-7 | (15)Keyon Menifield Jr.
(15)El Ellis | (5)Tramon Mark
(5)El Ellis
(5)Makhi Mitchell |
| 02/14/24 | | | 8/9 | TENNESSEE | ESPN2 | | 63-92 L | 19200 | 12-12 | 3-8 | (12)Tramon Mark | (7)Jalen Graham |
| 02/17/24 | 1:00 pm * | / | / | at Mississippi St. | ESPNU | | 67-71 L | 9219 | 12-13 | 3-9 | (21)Makhi Mitchell | (9)Makhi Mitchell |
| 02/20/24 | 6:00 pm * | / | / | at Texas A&M | ESPN | W | 78-71 | 8789 | 13-13 | 4-9 | (26)Tramon Mark | (13)Makhi Mitchell |
| 02/24/24 | 11:00 am * | / | / | MISSOURI | ESPN2 | W | 88-73 | 19200 | 14-13 | 5-9 | (42)Khalif Battle | (9)Davonte Davis |
| 02/27/24 | 8:00 pm * | / | / | VANDERBILT | SEC Network | | 82-85 L | 19200 | 14-14 | 5-10 | (36)Khalif Battle | (6)Tramon Mark
(6)Trevon Brazile
(6)Khalif Battle |
| 03/02/24 | 1:30 pm * | / | 16/15 | at Kentucky | CBS | | 102-111 L | 20322 | 14-15 | 5-11 | (34)Khalif Battle | (8)Khalif Battle |
| 03/06/24 | 6:00 pm * | / | / | LSU | SEC Network | W | 94-83 | 19200 | 15-15 | 6-11 | (29)Khalif Battle | (8)Makhi Mitchell
(8)Tramon Mark |
| 03/09/24 | 11:00 am * | / | 16/17 | at Alabama | ESPN | | 88-92 L 0 | T 11031 | 15-16 | 6-12 | (22)Khalif Battle | (7)Khalif Battle |
| 03/13/24 | | | / | vs #13 seed Vanderbilt | SEC Network | OT W | 90-85 | 16539 | 16-16 | | (24)Khalif Battle | (12)Trevon Brazile |
| 03/14/24 | 2:30 pm ^ | / | 15/16 | vs #5 seed South Carolina | SEC Network | | 66-80 L | 11638 | 16-17 | | (20)Khalif Battle | (7)Khalif Battle |
| | | | | | | | | | | | | |

√ - Bud Walton Arena Record

Home Games in CAPS | * - Southeastern Conference game | + Bad Boy Mowers Battle 4 Atlantis (Paradise Island, Bahamas - Imperial Arena) | % - SEC/ACC Challenge | @ - played in Tulsa, Okla. (BOK Center) | & - played in North Little Rock (Simmons Bank Arena) | ^ - SEC Tournament (Nashville, Tenn. - Bridgestone Arena) |

| ATTENDANCE SUMMARY | GAMES | TOTALS | AVG/GAME |
|--------------------|-------|--------|----------|
| HOME | 17 | 327544 | 19267 |
| AWAY | 9 | 94733 | 10526 |
| NEUTRAL | 7 | 65281 | 9326 |
| TOTAL | 33 | 487558 | 14774 |

ARKANSAS RAZORBACKS

2023-24 COMBINED REPORT

| RECORD: | OVERALL | HOME | AWAY | NEUTRAL |
|----------------|---------|------|------|---------|
| ALL GAMES | 16-17 | 11-6 | 2-7 | 3-4 |
| CONFERENCE | 6-12 | 4-5 | 2-7 | 0-0 |
| NON-CONFERENCE | 10-5 | 7-1 | 0-0 | 3-4 |

| | | | | | | • 1 | OTAI | | • | 3-P | rs • | | | | • R | EB0 | UND | S • | | | | | | | | |
|----|---------------------|----|----|------|------|-----|------|------|-----|-----|------|-----|-----|------|-----|-----|------|------|-----|----|-----|-----|-----|-----|------|------|
| ## | Player | GP | GS | Min | Avg | FG | FGA | Pct | 3FG | FGA | Pct | FT | FTA | Pct | Off | Def | Tot | Avg | PF | FO | Α | TO | Blk | Stl | Pts | Avg |
| 12 | Tramon Mark | 31 | 28 | 1008 | 32.5 | 168 | 350 | .480 | 36 | 99 | .364 | 131 | 163 | .804 | 15 | 117 | 132 | 4.3 | 89 | 3 | 57 | 54 | 24 | 36 | 503 | 16.2 |
| 0 | Khalif Battle | 32 | 13 | 792 | 24.8 | 119 | 293 | .406 | 48 | 136 | .353 | 186 | 213 | .873 | 8 | 97 | 105 | 3.3 | 73 | 3 | 42 | 48 | 8 | 26 | 472 | 14.8 |
| 15 | Makhi Mitchell | 33 | 5 | 624 | 18.9 | 106 | 167 | .635 | 0 | 1 | .000 | 73 | 93 | .785 | 43 | 108 | 151 | 4.6 | 81 | 3 | 37 | 43 | 46 | 14 | 285 | 8.6 |
| 2 | Trevon Brazile | 26 | 23 | 665 | 25.6 | 79 | 162 | .488 | 24 | 68 | .353 | 41 | 59 | .695 | 44 | 109 | 153 | 5.9 | 61 | 3 | 12 | 39 | 32 | 17 | 223 | 8.6 |
| 1 | Keyon Menifield Jr. | 14 | 4 | 271 | 19.4 | 36 | 96 | .375 | 13 | 41 | .317 | 26 | 35 | .743 | 4 | 25 | 29 | 2.1 | 17 | 0 | 22 | 21 | 4 | 5 | 111 | 7.9 |
| 11 | Jalen Graham | 21 | 5 | 316 | 15.0 | 71 | 122 | .582 | 0 | 1 | .000 | 17 | 39 | .436 | 26 | 37 | 63 | 3.0 | 44 | 1 | 17 | 17 | 23 | 11 | 159 | 7.6 |
| 3 | El Ellis | 31 | 22 | 652 | 21.0 | 71 | 178 | .399 | 20 | 62 | .323 | 39 | 51 | .765 | 8 | 55 | 63 | 2.0 | 31 | 1 | 57 | 47 | 4 | 18 | 201 | 6.5 |
| 4 | Davonte Davis | 30 | 23 | 826 | 27.5 | 62 | 171 | .363 | 16 | 66 | .242 | 37 | 48 | .771 | 21 | 82 | 103 | 3.4 | 74 | 1 | 61 | 34 | 1 | 22 | 177 | 5.9 |
| 24 | Jeremiah Davenport | 31 | 8 | 491 | 15.8 | 50 | 144 | .347 | 29 | 101 | .287 | 25 | 32 | .781 | 17 | 40 | 57 | 1.8 | 49 | 0 | 27 | 18 | 10 | 8 | 154 | 5.0 |
| 6 | Layden Blocker | 27 | 5 | 361 | 13.4 | 31 | 77 | .403 | 2 | 17 | .118 | 36 | 58 | .621 | 21 | 21 | 42 | 1.6 | 46 | 1 | 27 | 20 | 7 | 21 | 100 | 3.7 |
| 8 | Chandler Lawson | 33 | 27 | 492 | 14.9 | 51 | 100 | .510 | 6 | 15 | .400 | 13 | 25 | .520 | 22 | 81 | 103 | 3.1 | 63 | 2 | 22 | 14 | 29 | 13 | 121 | 3.7 |
| 5 | Joseph Pinion | 19 | 1 | 102 | 5.4 | 12 | 30 | .400 | 5 | 18 | .278 | 16 | 18 | .889 | 1 | 10 | 11 | 0.6 | 12 | 0 | 3 | 6 | 6 | 4 | 45 | 2.4 |
| 10 | Baye Fall | 9 | 0 | 45 | 5.0 | 1 | 2 | .500 | 0 | 0 | .000 | 5 | 15 | .333 | 5 | 7 | 12 | 1.3 | 10 | 1 | 0 | 6 | 6 | 3 | 7 | 0.8 |
| 7 | Denijay Harris | 11 | 1 | 48 | 4.4 | 2 | 4 | .500 | 0 | 0 | .000 | 3 | 8 | .375 | 4 | 5 | 9 | 0.8 | 4 | 0 | 3 | 3 | 1 | 0 | 7 | 0.6 |
| 45 | Lawson Blake | 4 | 0 | 2 | 0.5 | 0 | 0 | .000 | 0 | 0 | .000 | 1 | 2 | .500 | 0 | 1 | 1 | 0.3 | 0 | 0 | 0 | 0 | 0 | 0 | 1 | 0.3 |
| 21 | Cade Arbogast | 6 | 0 | 5 | 0.8 | 0 | 2 | .000 | 0 | 0 | .000 | 0 | 0 | .000 | 0 | 0 | 0 | 0.0 | 1 | 0 | 0 | 0 | 0 | 0 | 0 | 0.0 |
| | TEAM | | | | | | | | | | | | | | 42 | 63 | 105 | 3.2 | 0 | | | 25 | | | 0 | |
| | The Hogs | 33 | | | | 859 | 1898 | .453 | 199 | 625 | .318 | 649 | 859 | .756 | 281 | 858 | 1139 | 34.5 | 655 | 19 | 387 | 395 | 201 | 198 | 2566 | 77.8 |
| | Opponents | 33 | | | | 909 | 2039 | .446 | 236 | 696 | .339 | 579 | 796 | .727 | 365 | 834 | 1199 | 36.3 | 685 | - | 427 | 365 | 96 | 213 | 2633 | 79.8 |

| Team Statistics | | ARK | | OP | <u>P</u> | | | |
|------------------------|------|---------|----|--------|------------|--|--|--|
| SCORING | | 2566 | | 263 | 3 | | | |
| Points per game | | 77.8 | | 79. | 8 | | | |
| Scoring margin | | -2.0 | | - | | | | |
| FIELD GOALS-ATT | | 859-189 | 8 | 909-2 | 039 | | | |
| Field goal pct | | .453 | | .44 | 6 | | | |
| 3 POINT FG-ATT | | 199-62 | 5 | 236-6 | 396 | | | |
| 3-point FG pct | | .318 | | .33 | 9 | | | |
| 3-pt FG made per game | | 6.0 | | 7.2 | 2 | | | |
| FREE THROWS-ATT | | 649-859 | 9 | 579-7 | 796 | | | |
| Free throw pct | | .756 | | .72 | 7 | | | |
| F-Throws made per game | | 19.7 | | 17. | 5 | | | |
| REBOUNDS | | 1139 | | 119 | 9 | | | |
| Rebounds per game | | 34.5 | | 36. | 3 | | | |
| Rebounding margin | | -1.8 | | - | | | | |
| ASSISTS | | 387 | | 42 | 7 | | | |
| Assists per game | | 11.7 | | 12. | 9 | | | |
| TURNOVERS | | 395 | | 36 | 5 | | | |
| Turnovers per game | | 12.0 | | 11. | 1 | | | |
| Turnover margin | | -0.9 | | - | | | | |
| Assist/turnover ratio | | 1.0 | | 1.2 | 2 | | | |
| STEALS | | 198 | | 213 | 3 | | | |
| Steals per game | | 6.0 | | 6.5 | 5 | | | |
| BLOCKS | | 201 | | 96 | i | | | |
| Blocks per game | | 6.1 | | 2.9 | 9 | | | |
| ATTENDANCE | | 327544 | ļ | 160014 | | | | |
| Home games-Avg/Game | | 17-1926 | 7 | 9-105 | 526 | | | |
| Neutral site-Avg/Game | | - | | 7-93 | 26 | | | |
| SCORE BY PERIODS: | 1st | 2nd | ОТ | OT2 | Total | | | |
| Arkansas | 1155 | 1367 | 33 | 11 | 2566 | | | |

1173

1420 32

8

2633

Opponents

| | | Ark. | | | | |
|---|----------|-------|--------------------------|--------|---------|----------------|
| | Date | Rank | Opponent | Result | Score | Attend |
| | 11/06/23 | 14/14 | ALCORN | W | 93-59 | 19200 |
| | 11/10/23 | 14/14 | GARDNER-WEBB | W | 86-68 | 19200 |
| | 11/13/23 | 14/14 | OLD DOMINION | W | 86-77 | 19200 |
| | 11/17/23 | 14/14 | UNC GREENSBORO | L | 72-78 | 19200 |
| + | 11/22/23 | 20/RV | vs Stanford | 20T W | 77-74 | 820 |
| + | 11/23/23 | 20/RV | vs Memphis | L | 79-84 | 982 |
| + | 11/24/23 | 20/RV | vs #14/14 North Carolina | L | 72-87 | 1456 |
| % | 11/29/23 | RV/RV | #7/7 DUKE | W | 80-75 | √ 20344 |
| | 12/04/23 | RV/ | FURMAN | W | 97-83 | 19200 |
| @ | 12/09/23 | RV/ | vs #19/22 Oklahoma | L | 70-79 | 17485 |
| & | 12/16/23 | / | vs Lipscomb | W | 69-66 | 16361 |
| | 12/21/23 | / | ABILENE CHRISTIAN | W | 83-73 | 19200 |
| | 12/30/23 | / | UNCW | W | 106-90 | 19200 |
| * | 01/06/24 | / | #25/24 AUBURN | L | 51-83 | 19200 |
| * | 01/10/24 | / | at Georgia | L | 66-76 | 7820 |
| * | 01/13/24 | / | at Florida | L | 68-90 | 10445 |
| * | 01/16/24 | / | TEXAS A&M | W | 78-77 | 19200 |
| * | 01/20/24 | / | RV/ SOUTH CAROLINA | L | 64-77 | 19200 |
| * | 01/24/24 | / | at #RV/RV Ole Miss | L | 51-77 | 8207 |
| * | 01/27/24 | / | #6/6 KENTUCKY | L | 57-63 | 19200 |
| * | 01/31/24 | / | at Missouri | W | 91-84 | 11020 |
| * | 02/03/24 | / | at LSU | L | 74-95 | 7880 |
| * | 02/10/24 | / | GEORGIA | W | 78-75 | 19200 |
| * | 02/14/24 | / | #8/9 TENNESSEE | L | 63-92 | 19200 |
| * | 02/17/24 | / | at Mississippi St. | L | 67-71 | 9219 |
| * | 02/20/24 | / | at Texas A&M | W | 78-71 | 8789 |
| * | 02/24/24 | / | MISSOURI | W | 88-73 | 19200 |
| * | 02/27/24 | / | VANDERBILT | L | 82-85 | 19200 |
| * | 03/02/24 | / | at #16/15 Kentucky | L | 102-111 | 20322 |
| * | 03/06/24 | / | LSU | W | 94-83 | 19200 |
| * | 03/09/24 | / | at #16/17 at Alabama | L OT | 88-92 | 11031 |
| ٨ | 03/13/24 | / | vs Vanderbilt | OT W | 90-85 | 16539 |
| ٨ | 03/14/24 | / | vs #15/16 South Carolina | L | 66-80 | 11638 |

▼ - BUD WALTON ARENA RECORD

* = SEC game || + Bad Boy Mowers Battle 4 Atlantis (Paradise Island, Bahamas (Imperial Arena) || % - Big 12/SEC Challenge
@ - played in Tulsa, Okla. (BOK Center) || & - played in North Little Rock (Simmons Bank Arena)

^ - SEC Tournament (Nashville, Tenn. - Bridgestone Arena)

ARKANSAS RAZORBACKS 2023-24 SEASON STATISTICS • ALL GAMES



| RECORD: | OVERALL | HOME | AWAY | NEUTRAL |
|----------------|---------|------|------|---------|
| ALL GAMES | 16-17 | 11-6 | 2-7 | 3-4 |
| CONFERENCE | 6-12 | 4-5 | 2-7 | 0-0 |
| NON-CONFERENCE | 10-5 | 7-1 | 0-0 | 3-4 |

120

111

13

13

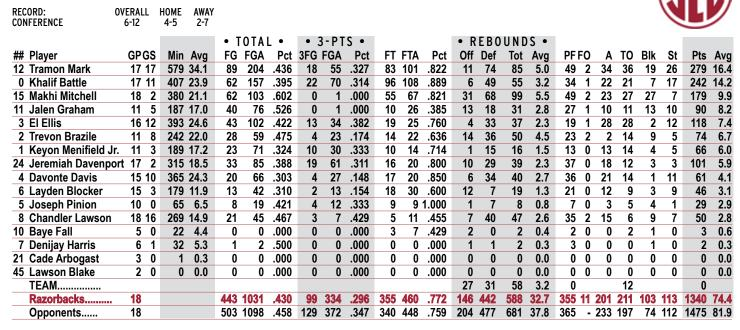
133

124

| NON-CONFERENCE | 10-5 | 1-1 | 0-0 | 3-4 | • | | | | | | | | | | | | | | | | | | | |
|-----------------------|--------|-------|-------|-----|-------|-------|-----|---------|------------|-----|-----|------|-----|-----|------|------------|-----|----|-----|-----|-----|-----|------|------|
| | | | | • T | 0 T A | L • | • : | 3 - P T | S • | | | | • R | EBC | UND | S • | | | | | | | | |
| ## Player | GPGS | Mir | Avg | | FGA | Pct | 3FG | FGA | Pct | FT | FTA | Pct | Off | Def | Tot | Avg | PFI | FO | Α | TO | Blk | St | Pts | Avg |
| 12 Tramon Mark | 31 28 | 1008 | 32.5 | 168 | 350 | .480 | 36 | 99 | .364 | 131 | 163 | .804 | 15 | 117 | 132 | 4.3 | 89 | 3 | 57 | 54 | 24 | 36 | 503 | 16.2 |
| 0 Khalif Battle | 32 13 | 792 | 24.8 | 119 | 293 | .406 | 48 | 136 | .353 | 186 | 213 | .873 | 8 | 97 | 105 | 3.3 | 73 | 3 | 42 | 48 | 8 | 26 | 472 | 14.8 |
| 15 Makhi Mitchell | 33 5 | 624 | 18.9 | 106 | 167 | .635 | 0 | 1 | .000 | 73 | 93 | .785 | 43 | 108 | 151 | 4.6 | 81 | 3 | 37 | 43 | 46 | 14 | 285 | 8.6 |
| 2 Trevon Brazile | 26 23 | 665 | 25.6 | 79 | 162 | .488 | 24 | 68 | .353 | 41 | 59 | .695 | 44 | 109 | 153 | 5.9 | 61 | 3 | 12 | 39 | 32 | 17 | 223 | 8.6 |
| 1 Keyon Menifield Jr. | 14 4 | 271 | 19.4 | 36 | 96 | .375 | 13 | 41 | .317 | 26 | 35 | .743 | 4 | 25 | 29 | 2.1 | 17 | 0 | 22 | 21 | 4 | 5 | 111 | 7.9 |
| 11 Jalen Graham | 21 5 | 316 | 15.0 | 71 | 122 | .582 | 0 | 1 | .000 | 17 | 39 | .436 | 26 | 37 | 63 | 3.0 | 44 | 1 | 17 | 17 | 23 | 11 | 159 | 7.6 |
| 3 El Ellis | 31 22 | 652 | 21.0 | 71 | 178 | .399 | 20 | 62 | .323 | 39 | 51 | .765 | 8 | 55 | 63 | 2.0 | 31 | 1 | 57 | 47 | 4 | 18 | 201 | 6.5 |
| 4 Davonte Davis | 30 23 | 826 | 27.5 | 62 | 171 | .363 | 16 | 66 | .242 | 37 | 48 | .771 | 21 | 82 | 103 | 3.4 | 74 | 1 | 61 | 34 | 1 | 22 | 177 | 5.9 |
| 24 Jeremiah Davenpor | t 31 8 | 3 491 | 15.8 | 50 | 144 | .347 | 29 | 101 | .287 | 25 | 32 | .781 | 17 | 40 | 57 | 1.8 | 49 | 0 | 27 | 18 | 10 | 8 | 154 | 5.0 |
| 6 Layden Blocker | 27 5 | 361 | 13.4 | 31 | 77 | .403 | 2 | 17 | .118 | 36 | 58 | .621 | 21 | 21 | 42 | 1.6 | 46 | 1 | 27 | 20 | 7 | 21 | 100 | 3.7 |
| 8 Chandler Lawson | 33 27 | 492 | 14.9 | 51 | 100 | .510 | 6 | 15 | .400 | 13 | 25 | .520 | 22 | 81 | 103 | 3.1 | 63 | 2 | 22 | 14 | 29 | 13 | 121 | 3.7 |
| 5 Joseph Pinion | 19 1 | 102 | 5.4 | 12 | 30 | .400 | 5 | 18 | .278 | 16 | 18 | .889 | 1 | 10 | 11 | 0.6 | 12 | 0 | 3 | 6 | 6 | 4 | 45 | 2.4 |
| 10 Baye Fall | 9 (| 45 | 5.0 | 1 | 2 | .500 | 0 | 0 | .000 | 5 | 15 | .333 | 5 | 7 | 12 | 1.3 | 10 | 1 | 0 | 6 | 6 | 3 | 7 | 0.8 |
| 7 Denijay Harris | 11 1 | 48 | 4.4 | 2 | 4 | .500 | 0 | 0 | .000 | 3 | 8 | .375 | 4 | 5 | 9 | 0.8 | 4 | 0 | 3 | 3 | 1 | 0 | 7 | 0.6 |
| 45 Lawson Blake | 4 (|) 2 | 0.5 | 0 | 0 | .000 | 0 | 0 | .000 | 1 | 2 | .500 | 0 | 1 | 1 | 0.3 | 0 | 0 | 0 | 0 | 0 | 0 | 1 | 0.3 |
| 21 Cade Arbogast | 6 (|) 5 | 0.8 | 0 | 2 | .000 | 0 | 0 | .000 | 0 | 0 | .000 | 0 | 0 | 0 | 0.0 | 1 | 0 | 0 | 0 | 0 | 0 | 0 | 0.0 |
| TEAM | | | | | | | | | | | | | 42 | 63 | 105 | 3.2 | 0 | | | 25 | | | 0 | |
| Arkansas | 33 | | | 859 | 1898 | .453 | 199 | 625 | .318 | 649 | 859 | .756 | 281 | 858 | 1139 | 34.5 | 655 | 19 | 387 | 395 | 201 | 198 | 2566 | 77.8 |
| Opponents | 33 | | | 909 | 2039 | .446 | 236 | 696 | .339 | 579 | 796 | .727 | 365 | 834 | 1199 | 36.3 | 685 | - | 427 | 365 | 96 | 213 | 2633 | 79.8 |
| SCORE BY PERIODS: | 1st | 2nd | OT | 0Т2 | 2 . | Total | | | | | | | | | | | | | | | | | | |
| Arkansas | 1155 | 1367 | 33 | 11 | | 2566 | | | | | | | | | | | | | | | | | | |
| Opponents | 1173 | 1420 | 32 | 8 | i | 2633 | | | | | | | | | | | | | | | | | | |
| DEADBALL REBOUNDS: | 0FF | DEF | TOTAL | | | | | | | | | | | | | | | | | | | | | |

ARKANSAS RAZORBACKS

2023-24 STATISTICS • SEC GAMES ONLY



 SCORE BY PERIODS:
 1st
 2nd
 OT
 Total

 Arkansas
 626
 700
 14
 1340

 Opponents
 656
 801
 18
 1475

DEADBALL REBOUNDS: OFF DEF TOTAL Arkansas 62 5 67 Opponents 52 7 59

Arkansas

Opponents

2023-24 RAZORBACK GAME-BY-GAME STATISTICS

| | | | | • T(| TAL• | | • 3-P | TRS • | ı | | | | • | REBO | UNDS | • | | | | | | | |
|--------------------|----------|---------|-----|------|------|------|-------|-------|------|-----|-----|------|-----|------|------|------|-----|-----|-----|-----|-----|------|------|
| Opponent | Date | Score | W/L | FG | FGA | Pct | 3FG | FGA | Pct | | FTA | Pct | Off | Def | Tot | Avg | | Α | TO | Blk | Stl | Pts | Avg |
| ALCORN | 11/06/23 | 93-59 | W | 28 | 54 | .519 | 12 | 30 | .400 | 25 | 37 | .676 | 14 | 30 | 44 | 44.Ŏ | 22 | 20 | 15 | 4 | 10 | 93 | 93.Õ |
| GARDNER-WEBB | 11/10/23 | 86-68 | W | 30 | 60 | .500 | 7 | 18 | .389 | 19 | 31 | .613 | 7 | 39 | 46 | 45.0 | 20 | 11 | 10 | 15 | 4 | 86 | 89.5 |
| OLD DOMINION | 11/13/23 | 86-77 | W | 30 | 59 | .508 | 8 | 19 | .421 | 18 | 29 | .621 | 8 | 27 | 35 | 41.7 | 12 | 15 | 4 | 6 | 3 | 86 | 88.3 |
| UNC GREENSBORO | 11/17/23 | 72-78 | L | 24 | 55 | .436 | 4 | 23 | .174 | 20 | 25 | .800 | 6 | 24 | 30 | 38.8 | 22 | 7 | 13 | 6 | 4 | 72 | 84.2 |
| vs Stanford | 11/22/23 | 77-74 | Wot | 23 | 76 | .303 | 5 | 19 | .263 | 26 | 33 | .788 | 21 | 31 | 52 | 41.4 | 23 | 6 | 13 | 5 | 9 | 77 | 82.8 |
| vs Memphis | 11/23/23 | 79-84 | L | 26 | 55 | .473 | 7 | 18 | .389 | 20 | 27 | .741 | 13 | 20 | 33 | 40.0 | 25 | 7 | 18 | 2 | 4 | 79 | 82.2 |
| vs North Carolina | 11/24/23 | 72-87 | L | 26 | 55 | .473 | 5 | 17 | .294 | 15 | 20 | .750 | 6 | 21 | 27 | 38.1 | 27 | 6 | 12 | 6 | 4 | 72 | 80.7 |
| DUKE | 11/29/23 | 80-75 | W | 26 | 53 | .491 | 9 | 22 | .409 | 19 | 30 | .633 | 5 | 35 | 40 | 38.4 | 21 | 17 | 12 | 10 | 6 | 80 | 80.6 |
| FURMAN | 12/04/23 | 97-83 | W | 37 | 61 | .607 | 8 | 19 | .421 | 15 | 21 | .714 | 6 | 32 | 38 | 38.3 | 19 | 21 | 11 | 10 | 7 | 97 | 82.4 |
| vs Oklahoma | 12/09/23 | 70-79 | L | 20 | 50 | .400 | 4 | 18 | .222 | 26 | 31 | .839 | 6 | 19 | 25 | 37.0 | 18 | 8 | 13 | 6 | 10 | 70 | 81.2 |
| vs Lipscomb | 12/16/23 | 69-66 | W | 30 | 57 | .526 | 5 | 15 | .333 | 4 | 8 | .500 | 8 | 27 | 35 | 36.8 | 14 | 17 | 14 | 5 | 4 | 69 | 80.1 |
| ABILÉNE CHRISTIAN | 12/21/23 | 83-73 | W | 27 | 52 | .519 | 7 | 15 | .467 | 22 | 28 | .786 | 7 | 38 | 45 | 37.5 | 17 | 9 | 17 | 6 | 2 | 83 | 80.3 |
| UNCW | 12/30/23 | 106-90 | W | 33 | 63 | .524 | 7 | 20 | .350 | 33 | 43 | .767 | 15 | 25 | 40 | 37.7 | 27 | 16 | 8 | 5 | 5 | 106 | 82.3 |
| AUBURN | 01/06/24 | 51-83 | L | 18 | 58 | .310 | 7 | 24 | .292 | 8 | 15 | .533 | 7 | 25 | 32 | 37.3 | 11 | 8 | 13 | 4 | 4 | 51 | 80.1 |
| at Georgia | 01/10/24 | 66-76 | L | 24 | 60 | .400 | 3 | 21 | .143 | 15 | 22 | .682 | 10 | 29 | 39 | 37.4 | 22 | 11 | 15 | 7 | 6 | 66 | 79.1 |
| at Florida | 01/13/24 | 68-90 | L | 23 | 61 | .377 | 5 | 15 | .333 | 17 | 25 | .680 | 9 | 22 | 31 | 37.0 | 16 | 8 | 9 | 8 | 8 | 68 | 78.4 |
| TEXAS A&M | 01/16/24 | 78-77 | W | 20 | 51 | .392 | 7 | 19 | .368 | 31 | 40 | .775 | 3 | 32 | 35 | 36.9 | 24 | 10 | 8 | 9 | 1 | 78 | 78.4 |
| SOUTH CAROLINA | 01/20/24 | 64-77 | L | 23 | 62 | .371 | 5 | 18 | .278 | 13 | 16 | .813 | 8 | 19 | 27 | 36.3 | 17 | 9 | 5 | 3 | 4 | 64 | 77.6 |
| at Ole Miss | 01/24/24 | 51-77 | L | 17 | 51 | .333 | 5 | 22 | .227 | 12 | 18 | .667 | 9 | 19 | 28 | 35.9 | 13 | 13 | 14 | 8 | 3 | 51 | 76.2 |
| KENTUCKY | 01/27/24 | 57-63 | L | 20 | 60 | .333 | 4 | 19 | .211 | 13 | 18 | .722 | 11 | 33 | 44 | 36.3 | 15 | 9 | 13 | 9 | 5 | 57 | 75.2 |
| at Missouri | 01/31/24 | 91-84 | W | 33 | 61 | .541 | 4 | 6 | .667 | 21 | 26 | .808 | 12 | 23 | 35 | 36.2 | 21 | 14 | 15 | 6 | 10 | 91 | 76.0 |
| at LSU | 02/03/24 | 74-95 | L | 24 | 55 | .436 | 3 | 13 | .231 | 23 | 33 | .697 | 9 | 21 | 30 | 36.0 | 20 | 10 | 12 | 3 | 8 | 74 | 75.9 |
| GEORGIA | 02/10/24 | 78-75 | W | 28 | 49 | .571 | 5 | 14 | .357 | 17 | 26 | .654 | 5 | 23 | 28 | 35.6 | 15 | 10 | 12 | 6 | 9 | 78 | 76.0 |
| TENNESSEE | 02/14/24 | 63-92 | L | 22 | 58 | .379 | 8 | 23 | .348 | 11 | 15 | .733 | 9 | 16 | 25 | 35.2 | 20 | 9 | 15 | 3 | 12 | 63 | 75.5 |
| at Mississippi St. | 02/17/24 | 67-71 | L | 25 | 55 | .455 | 3 | 17 | .176 | 14 | 19 | .737 | 8 | 19 | 27 | 34.8 | 25 | 10 | 8 | 6 | 4 | 67 | 75.1 |
| at Texas A&M | 02/20/24 | 78-71 | W | 23 | 59 | .390 | 4 | 15 | .267 | 28 | 34 | .824 | 11 | 29 | 40 | 35.0 | 27 | 12 | 11 | 8 | 7 | 78 | 75.2 |
| MISSOURI | 02/24/24 | 88-73 | W | 25 | 52 | .481 | 10 | 25 | .400 | 28 | 34 | .824 | 7 | 26 | 33 | 35.0 | 22 | 16 | 5 | 2 | 4 | 88 | 75.7 |
| VANDERBILT | 02/27/24 | 82-85 | L | 23 | 57 | .404 | 10 | 30 | .333 | 26 | 31 | .839 | 11 | 23 | 34 | 34.9 | 23 | 12 | 13 | 1 | 4 | 82 | 75.9 |
| at Kentucky | 03/02/24 | 102-111 | L | 34 | 64 | .531 | 7 | 17 | .412 | 27 | 28 | .964 | 4 | 23 | 27 | 34.7 | 25 | 13 | 12 | 1 | 10 | 102 | 76.8 |
| LSU | 03/06/24 | 94-83 | W | 31 | 51 | .608 | 5 | 16 | .313 | 27 | 33 | .818 | 4 | 30 | 34 | 34.6 | 19 | 18 | 15 | 10 | 8 | 94 | 77.4 |
| at Alabama | 03/09/24 | 88-92 | Lot | 30 | 67 | .448 | 4 | 20 | .200 | 24 | 27 | .889 | 9 | 30 | 39 | 34.8 | 20 | 9 | 16 | 9 | 6 | 88 | 77.7 |
| vs Vanderbilt | 03/13/24 | 90-85 | Wot | 29 | 65 | .446 | 9 | 25 | .360 | 23 | 26 | .885 | 9 | 26 | 35 | 34.8 | 17 | 14 | 10 | 7 | 8 | 90 | 78.1 |
| vs South Carolina | 03/14/24 | 66-80 | L | 27 | 52 | .519 | 3 | 13 | .231 | 9 | 10 | .900 | 4 | 22 | 26 | 34.5 | 16 | 12 | 14 | 5 | 5 | 66 | 77.8 |
| Arkansas | | 2566 | | 859 | 1898 | .453 | 199 | 625 | .318 | 649 | 859 | .756 | 281 | 858 | 1139 | 34.5 | 655 | 387 | 395 | 201 | 198 | 2566 | 77.8 |
| Opponents | | 2633 | | 909 | 2039 | .446 | 236 | 696 | .339 | 579 | 796 | .727 | 365 | 834 | 1199 | 36.3 | 685 | 427 | 365 | 96 | 213 | 2633 | 79.8 |

Games played: 33 Points/game: 77.8 FG Pct: 45.3 3FG Pct: 31.8 FT Pct: 75.6

Rebounds/game: 34.5 Assists/game: 11.7 Turnovers/game: 12.0 Assist/turnover ratio: 1.0 Steals/game: 6.0 Blocks/game: 6.1

2023-24 OPPONENT GAME-BY-GAME STATISTICS

| | | | | | OTAL • | | • 3-P | TRS • | ı | ı | | | | REBO | UNDS | • | ı | ı | | | | | |
|--------------------|----------|---------|-----|-----|--------|------|-------|-------|------|-----|-----|------|-----|------|------|------|-----|-----|-----|-----|-----|------|------|
| <u>Opponent</u> | Date | Score | W/L | FG | FGA | Pct | 3FG | FGA | Pct | FT | FTA | Pct | Off | Def | Tot | Avg | PF | Α | TO | Blk | Stl | Pts | Avg |
| ALCORN | 11/06/23 | 93-59 | W | 20 | 51 | .392 | 3 | 9 | .333 | 16 | 26 | .615 | 7 | 19 | 26 | 26.Ŏ | 27 | 7 | 16 | 3 | 7 | 59 | 59.Ŏ |
| GARDNER-WEBB | 11/10/23 | 86-68 | W | 25 | 72 | .347 | 6 | 23 | .261 | 12 | 21 | .571 | 11 | 29 | 40 | 33.0 | 19 | 14 | 10 | 0 | 9 | 68 | 63.5 |
| OLD DOMINION | 11/13/23 | 86-77 | W | 31 | 71 | .437 | 11 | 24 | .458 | 4 | 5 | .800 | 12 | 27 | 39 | 35.0 | 22 | 14 | 10 | 1 | 3 | 77 | 68.0 |
| UNC GREENSBORO | 11/17/23 | 72-78 | L | 26 | 54 | .481 | 9 | 24 | .375 | 17 | 23 | .739 | 5 | 27 | 32 | 34.2 | 22 | 15 | 10 | 1 | 8 | 78 | 70.5 |
| vs Stanford | 11/22/23 | 77-74 | Wot | 26 | 65 | .400 | 9 | 30 | .300 | 13 | 24 | .542 | 12 | 34 | 46 | 36.6 | 23 | 16 | 19 | 0 | 4 | 74 | 71.2 |
| vs Memphis | 11/23/23 | 79-84 | L | 26 | 53 | .491 | 8 | 24 | .333 | 24 | 30 | .800 | 9 | 15 | 24 | 34.5 | 20 | 14 | 13 | 7 | 10 | 84 | 73.3 |
| vs North Carolina | 11/24/23 | 72-87 | L | 28 | 57 | .491 | 6 | 14 | .429 | 25 | 35 | .714 | 13 | 25 | 38 | 35.0 | 24 | 11 | 10 | 0 | 3 | 87 | 75.3 |
| DUKE | 11/29/23 | 80-75 | W | 24 | 67 | .358 | 6 | 22 | .273 | 21 | 31 | .677 | 11 | 23 | 34 | 34.9 | 24 | 10 | 8 | 3 | 7 | 75 | 75.2 |
| FURMAN | 12/04/23 | 97-83 | W | 28 | 73 | .384 | 12 | 32 | .375 | 15 | 20 | .750 | 15 | 20 | 35 | 34.9 | 20 | 15 | 11 | 1 | 7 | 83 | 76.1 |
| vs Oklahoma | 12/09/23 | 70-79 | L | 25 | 49 | .510 | 7 | 18 | .389 | 22 | 28 | .786 | 8 | 25 | 33 | 34.7 | 22 | 11 | 15 | 0 | 6 | 79 | 76.4 |
| vs Lipscomb | 12/16/23 | 69-66 | W | 26 | 67 | .388 | 7 | 30 | .233 | 7 | 9 | .778 | 12 | 22 | 34 | 34.6 | 13 | 10 | 9 | 1 | 8 | 66 | 75.5 |
| ABILENE CHRISTIAN | 12/21/23 | 83-73 | W | 28 | 72 | .389 | 4 | 16 | .250 | 13 | 20 | .650 | 11 | 23 | 34 | 34.6 | 21 | 15 | 8 | 1 | 10 | 73 | 75.2 |
| UNCW | 12/30/23 | 106-90 | W | 28 | 66 | .424 | 10 | 28 | .357 | 24 | 34 | .706 | 15 | 20 | 35 | 34.6 | 29 | 13 | 8 | 2 | 3 | 90 | 76.4 |
| AUBURN | 01/06/24 | 51-83 | L | 34 | 70 | .486 | 7 | 18 | .389 | 8 | 11 | .727 | 11 | 35 | 46 | 35.4 | 14 | 16 | 7 | 5 | 5 | 83 | 76.9 |
| at Georgia | 01/10/24 | 66-76 | L | 25 | 60 | .417 | 9 | 27 | .333 | 17 | 22 | .773 | 9 | 31 | 40 | 35.7 | 21 | 13 | 13 | 5 | 7 | 76 | 76.8 |
| at Florida | 01/13/24 | 68-90 | L | 33 | 67 | .493 | 9 | 25 | .360 | 15 | 20 | .750 | 15 | 33 | 48 | 36.5 | 15 | 12 | 12 | 7 | 8 | 90 | 77.6 |
| TEXAS A&M | 01/16/24 | 78-77 | W | 24 | 74 | .324 | 6 | 29 | .207 | 23 | 33 | .697 | 19 | 28 | 47 | 37.1 | 26 | 5 | 2 | 3 | 5 | 77 | 77.6 |
| SOUTH CAROLINA | 01/20/24 | 64-77 | L | 28 | 54 | .519 | 9 | 18 | .500 | 12 | 17 | .706 | 8 | 31 | 39 | 37.2 | 16 | 20 | 10 | 1 | 1 | 77 | 77.6 |
| at Ole Miss | 01/24/24 | 51-77 | L | 31 | 66 | .470 | 7 | 19 | .368 | 8 | 10 | .800 | 16 | 27 | 43 | 37.5 | 17 | 17 | 9 | 6 | 8 | 77 | 77.5 |
| KENTUCKY | 01/27/24 | 57-63 | L | 23 | 63 | .365 | 9 | 20 | .450 | 8 | 12 | .667 | 8 | 31 | 39 | 37.6 | 19 | 13 | 9 | 6 | 8 | 63 | 76.8 |
| at Missouri | 01/31/24 | 91-84 | W | 27 | 59 | .458 | 10 | 20 | .500 | 20 | 22 | .909 | 11 | 15 | 26 | 37.0 | 23 | 13 | 18 | 4 | 9 | 84 | 77.1 |
| at LSU | 02/03/24 | 74-95 | L | 29 | 53 | .547 | 12 | 23 | .522 | 25 | 28 | .893 | 5 | 26 | 31 | 36.8 | 25 | 17 | 11 | 6 | 5 | 95 | 78.0 |
| GEORGIA | 02/10/24 | 78-75 | W | 26 | 54 | .481 | 4 | 18 | .222 | 19 | 23 | .826 | 8 | 19 | 27 | 36.3 | 17 | 10 | 14 | 2 | 5 | 75 | 77.8 |
| TENNESSEE | 02/14/24 | 63-92 | L | 33 | 58 | .569 | 5 | 17 | .294 | 21 | 24 | .875 | 8 | 28 | 36 | 36.3 | 17 | 14 | 12 | 4 | 9 | 92 | 78.4 |
| at Mississippi St. | 02/17/24 | 67-71 | L | 24 | 50 | .480 | 4 | 15 | .267 | 19 | 32 | .594 | 17 | 25 | 42 | 36.6 | 20 | 10 | 14 | 3 | 3 | 71 | 78.1 |
| at Texas A&M | 02/20/24 | 78-71 | W | 20 | 60 | .333 | 6 | 20 | .300 | 25 | 39 | .641 | 20 | 27 | 47 | 37.0 | 26 | 13 | 12 | 4 | 5 | 71 | 77.8 |
| MISSOURI | 02/24/24 | 88-73 | W | 20 | 51 | .392 | 5 | 19 | .263 | 28 | 30 | .933 | 6 | 21 | 27 | 36.6 | 28 | 6 | 8 | 4 | 3 | 73 | 77.7 |
| VANDERBILT | 02/27/24 | 82-85 | L | 29 | 57 | .509 | 4 | 16 | .250 | 23 | 32 | .719 | 9 | 26 | 35 | 36.5 | 23 | 7 | 10 | 3 | 6 | 85 | 77.9 |
| at Kentucky | 03/02/24 | 102-111 | L | 34 | 60 | .567 | 9 | 20 | .450 | 34 | 42 | .810 | 8 | 26 | 34 | 36.4 | 18 | 19 | 15 | 3 | 7 | 111 | 79.1 |
| LSU | 03/06/24 | 94-83 | W | 30 | 67 | .448 | 5 | 18 | .278 | 18 | 26 | .692 | 12 | 18 | 30 | 36.2 | 21 | 9 | 10 | 0 | 9 | 83 | 79.2 |
| at Alabama | 03/09/24 | 88-92 | Lot | 33 | 75 | .440 | 9 | 30 | .300 | 17 | 25 | .680 | 14 | 30 | 44 | 36.5 | 19 | 19 | 11 | 8 | 9 | 92 | 79.6 |
| vs Vanderbilt | 03/13/24 | 90-85 | Wot | 33 | 63 | .524 | 6 | 15 | .400 | 13 | 21 | .619 | 8 | 27 | 35 | 36.4 | 19 | 11 | 13 | 2 | 9 | 85 | 79.8 |
| vs South Carolina | 03/14/24 | 66-80 | L | 32 | 61 | .525 | 3 | 15 | .200 | 13 | 21 | .619 | 12 | 21 | 33 | 36.3 | 15 | 18 | 8 | 0 | 7 | 80 | 79.8 |
| Opponents | | 2633 | | 909 | 2039 | .446 | 236 | 696 | .339 | 579 | 796 | .727 | 365 | 834 | 1199 | 36.3 | 685 | 427 | 365 | 96 | 213 | 2633 | 79.8 |
| Arkansas | | 2566 | | 859 | 1898 | .453 | 199 | 625 | .318 | 649 | 859 | .756 | 281 | 858 | 1139 | 34.5 | 655 | 387 | 395 | 201 | 198 | 2566 | 77.8 |

Games played: 33 Points/game: 79.8 FG Pct: 44.6 3FG Pct: 33.9 FT Pct: 72.7

Rebounds/game: 36.3 Assists/game: 12.9 Turnovers/game: 11.1 Assist/turnover ratio: 1.2 Steals/game: 6.5 Blocks/game: 2.9

2023-24 ARKANSAS RAZORBACKS GAME HIGHS AND LEADERS

| Opponent | DATE | | RESULT | POINTS | REBOUNDS | ASSISTS | STEALS | BLOCKED SHOTS |
|-------------------------|----------|----------------|----------|-------------------------------------|--|--|--|--|
| ALCORN | 11/06/23 | 93-59 | W | 21-Khalif Battle | 8-Jalen Graham | 5-Davonte Davis | 2-Baye Fall
Joseph Pinion | 2-Baye Fall |
| GARDNER-WEBB | 11/10/23 | 86-68 | W | 21-Khalif Battle | 7-Trevon Brazile | 3-El Ellis | 1-El Ellis
Davonte Davis
Baye Fall
Chandler Lawson | 5-Trevon Brazile |
| OLD DOMINION | 11/13/23 | 86-77 | W | 17-El Ellis | 10-Makhi Mitchell | 8-EI EIlis | 1-El Ellis
Davonte Davis
Trevon Brazile | 4-Trevon Brazile |
| UNC GREENSBORO | 11/17/23 | 72-78 | L | 21-Tramon Mark | 9-Trevon Brazile | 3-Davonte Davis | 3-Tramon Mark | 2-Trevon Brazile
Jeremiah Davenport |
| vs Stanford | 11/22/23 | 77-74 | WOT | 25-Tramon Mark | 17-Trevon Brazile | 3-Davonte Davis | 3-Layden Blocker | 5-Chandler Lawson |
| vs Memphis | 11/23/23 | 79-84 | L | 21-Khalif Battle | 10-Trevon Brazile | 3-El Ellis | 2-Trevon Brazile | 2-Makhi Mitchell |
| vs North Carolina DUKE | 11/24/23 | 72-87
80-75 | L
W | 34-Tramon Mark
21-Khalif Battle | 5-Tramon Mark
11-Trevon Brazile | 2-Chandler Lawson
6-El Ellis | 3-Layden Blocker
2-Layden Blocker | 2-Trevon Brazile
6-Chandler Lawson |
| FURMAN | 12/04/23 | | W | 25-Khalif Battle | 10-Davonte Davis | 8-Davonte Davis | 2-Tramon Mark | 3-Layden Blocker |
| | | | | | | | | Chandler Lawson |
| vs Oklahoma | 12/09/23 | 70-79 | L | 13-Khalif Battle | 6-Makhi Mitchell | 2-Makhi Mitchell
Jalen Graham
Tramon Mark | 2-Makhi Mitchell
Trevon Brazile | 3-Makhi Mitchell |
| vs Lipscomb | 12/16/23 | 69-66 | W | 17-Tramon Mark | 6-Trevon Brazile | 4-Layden Blocker | 2-Jeremiah Davenport
Layden Blocker | |
| ABILENE CHRISTIAN | 12/21/23 | 83-73 | W | 25-Tramon Mark | 11-Tramon Mark | 2-Tramon Mark Davonte Davis Keyon Menifield Jr. | 1-Trevon Brazile
Khalif Battle | 2-Jalen Graham
Chandler Lawson |
| UNCW | 12/30/23 | | W | 32-Keyon Menifield Jr. | 8-Trevon Brazile | 6-Davonte Davis | 3-Davonte Davis | 2-Makhi Mitchell |
| AUBURN
at Coordin | 01/06/24 | | <u>L</u> | 14-Keyon Menifield Jr. | 7-Trevon Brazile | 4-Keyon Menifield Jr. | 2-Jalen Graham | 3-Trevon Brazile |
| at Georgia | 01/10/24 | 66-76 | L | 24-Tramon Mark | 7-Tramon Mark | 3-Khalif Battle
Makhi Mitchell
Tramon Mark | 3-Tramon Mark | 3-Makhi Mitchell
Tramon Mark |
| at Florida | 01/13/24 | 68-90 | L | 14-Layden Blocker | 7-Trevon Brazile | 3-Jeremiah Davenport | 2-Trevon Brazile
Tramon Mark
Layden Blocker | 3-Makhi Mitchell |
| TEXAS A&M | 01/16/24 | 78-77 | W | 35-Tramon Mark | 6-El Ellis
Davonte Davis | 4-Chandler Lawson | 1-Keyon Menifield Jr. | 3-Tramon Mark |
| SOUTH CAROLINA | 01/20/24 | 64-77 | L | 18-Tramon Mark | 7-Chandler Lawson | 2-El Ellis | 1-Tramon Mark
Layden Blocker
Trevon Brazile
Davonte Davis | 1-Trevon Brazile
Chandler Lawson
Jalen Graham |
| at Ole Miss | 01/24/24 | 51-77 | L | 11-Khalif Battle | 4-Khalif Battle
Trevon Brazile | 3-Layden Blocker | 1-Chandler Lawson
Keyon Menifield Jr.
Trevon Brazile | 3-Joseph Pinion |
| KENTUCKY | 01/27/24 | | L | 12-Makhi Mitchell | 13-Makhi Mitchell | 3-Tramon Mark | 2-Tramon Mark | 4-Makhi Mitchell |
| at Missouri | 01/31/24 | 91-84 | W | 22-Tramon Mark | 14-Makhi Mitchell | 4-Jalen Graham | 4-Jalen Graham | 3-Jalen Graham |
| at LSU | 02/03/24 | 74-95 | L | 20-Tramon Mark | 6-Tramon Mark | 4-Makhi Mitchell | 2-Layden Blocker
Jalen Graham
Tramon Mark | 2-Jalen Graham |
| GEORGIA | 02/10/24 | 78-75 | w | 15-EI Ellis
Keyon Menifield Jr. | 5-Makhi Mitchell
El Ellis
Tramon Mark | 3-El Ellis
Davonte Davis | 3-Tramon Mark
El Ellis | 3-Makhi Mitchell |
| TENNESSEE | 02/14/24 | 63-92 | L | 12-Tramon Mark | 7-Jalen Graham | 4-Davonte Davis | 3-Tramon Mark | 1-Keyon Menifield Jr.
Jalen Graham
Tramon Mark |
| at Mississippi St. | 02/17/24 | 67-71 | L | 21-Makhi Mitchell | 9-Makhi Mitchell | 4-El Ellis | 2-Makhi Mitchell | 2-Makhi Mitchell
Tramon Mark |
| at Texas A&M | 02/20/24 | 78-71 | W | 26-Tramon Mark | 13-Makhi Mitchell | 5-Tramon Mark | 2-Layden Blocker
Jeremiah Davenport
Khalif Battle | 4-Makhi Mitchell |
| MISSOURI | 02/24/24 | 88-73 | W | 42-Khalif Battle | 9-Davonte Davis | 6-Davonte Davis | 1-El Ellis
Davonte Davis
Makhi Mitchell
Khalif Battle | 1-Tramon Mark
Davonte Davis |
| VANDERBILT | 02/27/24 | 82-85 | L | 36-Khalif Battle | 6-Khalif Battle
Trevon Brazile
Tramon Mark | 3-El Ellis
Khalif Battle | 3-Khalif Battle | 1-Trevon Brazile |
| at Kentucky | 03/02/24 | 102-111 | L | 34-Khalif Battle | 8-Khalif Battle | 3-Tramon Mark | 4-Tramon Mark | 1-Trevon Brazile |
| LSU | 03/06/24 | 94-83 | W | 29-Khalif Battle | 8-Tramon Mark
Makhi Mitchell | 5-Tramon Mark | 3-El Ellis | 3-Khalif Battle
Makhi Mitchell |
| at Alabama | 03/09/24 | 88-92 | LOT | 22-Khalif Battle | 7-Khalif Battle | 3-EI Ellis | 1-Tramon Mark
Davonte Davis
Khalif Battle
Chandler Lawson
Trevon Brazile
El Ellis | 4-Makhi Mitchell |
| vs Vanderbilt | 03/13/24 | 90-85 | WOT | 24-Khalif Battle | 12-Trevon Brazile | 3-Makhi Mitchell
Davonte Davis
Khalif Battle | 2-Khalif Battle
Trevon Brazile
Makhi Mitchell | 4-Trevon Brazile |
| vs South Carolina | 03/14/24 | 66-80 | L | 20-Khalif Battle | 7-Khalif Battle | 4-Jalen Graham | 2-El Ellis | 2-Jalen Graham |
| | | | | LED TEAM IN POINTS (including ties) | <u>LED TEAM IN REBS</u>
(including ties) | LED TEAM IN ASSISTS
(including ties) | LED TEAM IN STEALS
(including ties) | LED TEAM IN BLKS
(including ties) |

| LED TEAM IN | POINTS | LED TEAM I | N REBS | LED TEAM IN | ASSISTS | LED TEAM IN | STEALS | LED TEAM II | N BLKS |
|-------------|---------|------------|---------|-------------|---------|-------------|---------|-------------|---------|
| _(including | g ties) | (includin | g ties) | _(including | ties) | (including | g ties) | (including | j ties) |
| Battle | 14 | Brazile | 12 | Davis | 10 | Mark | 10 | Mitchell | 11 |
| Mark | 12 | Mitchell | 8 | Ellis | 9 | Brazile | 9 | Brazile | 9 |
| Menifield | 3 | Mark | 5 | Mark | 7 | Blocker | 7 | Graham | 6 |
| Ellis | 2 | Battle | 5 | Mitchell | 3 | Ellis | 7 | Lawson | 5 |
| Mitchell | 2 | Davis | 3 | Graham | 3 | Davis | 6 | Mark | 5 |
| Blocker | 1 | Graham | 2 | Battle | 3 | Battle | 6 | Battle | 1 |
| | | Ellis | 2 | Menifield | 2 | Mitchell | 4 | Davenport | 1 |
| | | Lawson | 1 | Lawson | 2 | Lawson | 3 | Fall | 1 |
| | | | | Blocker | 2 | Fall | 2 | Blocker | 1 |
| | | | | Davenport | 1 | Menifield | 2 | Pinion | 1 |
| | | | | | | Graham | 2 | Menifield | 1 |
| | | | | | | Davenport | 2 | Davis | 1 |
| | | | | | | Pinion | 1 | | |

ARKANSAS RAZORBACKS

2023-24 GAME-BY-GAME POINTS-ASSISTS-REBOUNDS

| | | | | 0 | 1 | 2 | 3 | 4 | 5 | 6 | 7 | 8 | 10 | 11 | 12 | 15 | 21 | 24 | 45 |
|----------|----------|---------|-----|--------|-----------|---------|--------|--------|--------|---------|--------|--------|-------|---------|---------|----------|----------|-----------|-------|
| Opponent | Date | Score | WL | Battle | Menifield | Brazile | Ellis | Davis | Pinion | Blocker | Harris | Lawson | Fall | Graham | Mark | Mitchell | Arbogast | Davenport | Blake |
| ALCORN | 11/06/23 | 93-59 | W | 21-3-2 | - | 13-6-0 | 8-0-4 | 5-5-5 | 7-1-0 | 0-0-1 | 5-7-2 | 2-2-0 | 4-4-0 | 8-8-0 | 16-1-3 | 0-0-0 | 0-0-0 | 3-3-3 | 1-1-0 |
| GW | 11/10/23 | 86-68 | W | 21-4-1 | - | 10-7-0 | 13-6-3 | 4-5-2 | 5-0-0 | DNP | 0-0-1 | 5-3-0 | 0-4-0 | 4-3-0 | 14-3-2 | 5-5-2 | 0-0-0 | 5-3-0 | 0-0-0 |
| ODU | 11/13/23 | 86-77 | W | 13-2-1 | - | 11-4-2 | 17-3-8 | 16-5-2 | DNP | 0-0-0 | DNP | 2-2-0 | DNP | 2-0-0 | 7-6-1 | 15-10-1 | DNP | 3-1-0 | DNP |
| UNCG | 11/17/23 | 72-78 | L | 11-6-2 | - | 9-9-0 | 19-4-0 | 10-6-3 | 0-0-0 | 0-0-0 | DNP | 0-1-0 | DNP | DNP-Inj | 21-2-1 | 2-0-1 | DNP | 0-0-0 | DNP |
| vs STAN | 11/22/23 | 77-74 | WOT | 9-1-0 | - | 14-17-2 | 0-0-0 | 10-6-3 | 0-1-0 | 4-2-0 | DNP | 9-13-0 | DNP | DNP-Inj | 25-1-1 | 6-3-0 | DNP | 0-0-0 | DNP |
| vs MEM | 11/23/23 | 79-84 | L | 21-2-0 | - | 13-10-1 | 0-1-3 | 15-3-1 | 0-0-0 | 9-3-1 | DNP | 5-3-0 | DNP | DNP-Inj | 12-1-0 | 4-2-1 | DNP | DNP-Inj | DNP |
| vs UNC | 11/24/23 | 72-87 | L | 9-4-1 | - | 0-2-1 | 0-2-0 | 0-1-0 | 0-0-0 | 11-2-1 | 0-0-0 | 4-3-2 | 0-1-0 | DNP-Inj | 34-5-0 | 5-1-0 | DNP | 9-1-1 | DNP |
| DUKE | 11/29/23 | 80-75 | W | 21-5-5 | - | 19-11-0 | 9-3-6 | 3-3-2 | DNP | 9-3-1 | DNP | 7-8-1 | 0-1-0 | 0-0-0 | DNP-Inj | 6-3-1 | DNP | 6-0-1 | DNP |
| FURMAN | 12/04/23 | 97-83 | W | 25-1-1 | - | 13-4-0 | 3-3-2 | 7-10-8 | DNP | 9-5-5 | DNP | 19-3-1 | DNP | 2-3-0 | 7-3-2 | 8-2-1 | DNP | 4-0-1 | DNP |
| vs OU | 12/09/23 | 70-79 | L | 13-2-1 | - | 0-1-1 | 5-0-0 | 4-4-0 | 4-1-0 | 7-2-0 | DNP | 0-0-0 | DNP | 8-5-2 | 8-2-2 | 9-6-2 | DNP | 12-1-0 | DNP |
| vs LIP | 12/16/23 | 69-66 | W | 2-2-0 | 2-3-2 | 6-6-1 | 0-0-0 | 4-3-3 | 0-0-0 | 2-4-4 | 0-0-0 | 4-1-0 | DNP | 11-1-1 | 17-3-3 | 12-5-0 | DNP | 9-4-3 | DNP |
| ACU | 12/21/23 | 83-73 | W | 18-4-0 | 11-6-2 | 8-4-0 | 0-0-0 | 4-3-2 | DNP | 0-0-1 | DNP | 9-10-1 | DNP | 7-3-0 | 25-11-2 | 1-3-1 | DNP | 0-1-0 | DNP |
| UNCW | 12/30/23 | 106-90 | W | 2-1-1 | 32-4-5 | 12-8-1 | 4-2-0 | 14-6-6 | 0-0-0 | 3-2-1 | 0-0-0 | 3-5-1 | DNP | 16-6-0 | 18-2-1 | 0-1-0 | 0-0-0 | 2-1-0 | DNP |
| AUB | 01/06/24 | 51-83 | L | 4-2-0 | 14-3-4 | 11-7-0 | 0-1-0 | 2-1-1 | 0-2-0 | 0-0-0 | 0-0-0 | 3-0-0 | 1-0-0 | 4-6-0 | 10-5-2 | 2-3-1 | DNP | DNP | DNP |
| at UGA | 01/10/24 | 66-76 | L | 3-1-3 | 0-0-1 | 9-6-0 | 0-0-0 | 7-6-0 | DNP | 0-0-0 | DNP | 0-0-0 | DNP | 9-1-0 | 24-7-3 | 7-6-3 | DNP | 7-4-1 | DNP |
| at UF | 01/13/24 | 68-90 | L | 0-1-0 | 0-0-0 | 7-7-1 | 0-0-0 | 0-0-0 | 12-2-1 | 14-4-1 | 0-0-0 | 0-0-0 | 0-0-0 | 10-5-0 | 12-4-2 | 0-4-0 | 0-0-0 | 13-0-3 | DNP |
| TA&M | 01/16/24 | 78-77 | W | DNP | 3-1-2 | 8-5-0 | 15-6-2 | 7-6-1 | DNP | 0-0-0 | DNP | 2-5-4 | DNP | 0-0-0 | 35-5-0 | 0-0-1 | DNP-Inj | 8-1-0 | DNP |
| USC | 01/20/24 | 64-77 | L | 3-0-0 | 2-0-0 | 3-6-0 | 9-2-2 | 8-3-1 | 2-1-0 | 0-1-1 | 0-0-0 | 4-7-1 | DNP | 3-0-1 | 18-2-1 | 4-1-1 | DNP-Inj | 8-1-1 | DNP |
| at OM | 01/24/24 | 51-77 | L | 11-4-2 | 7-1-1 | 3-4-0 | 2-3-1 | 0-0-0 | 10-1-2 | 0-2-3 | 2-1-0 | 2-0-0 | 1-1-0 | 6-2-2 | DNP-III | 4-1-0 | DNP-Inj | 3-3-2 | DNP |
| UK | 01/27/24 | 57-63 | L | 11-5-2 | DNP | DNP-Inj | 7-3-1 | - | 0-0-0 | 2-0-0 | DNP | 5-7-2 | DNP | 8-2-0 | 11-8-3 | 12-13-1 | DNP | 1-0-0 | DNP |
| at MIZ | 01/31/24 | 91-84 | W | 6-3-2 | 16-2-3 | DNP-Inj | DNP | - | DNP | 9-3-2 | 0-0-0 | 6-3-0 | DNP | 13-1-4 | 22-4-1 | 19-14-2 | 0-0-0 | 0-3-0 | 0-0-0 |
| at LSU | 02/03/24 | 74-95 | L | 0-1-0 | 4-1-1 | DNP-Inj | DNP | - | 2-2-0 | 9-3-3 | 0-1-0 | 6-2-0 | DNP | 18-4-1 | 20-6-0 | 10-3-4 | 0-0-0 | 5-3-1 | 0-0-0 |
| UGA | 02/10/24 | 78-75 | W | 0-0-0 | 15-4-1 | DNP-Inj | 15-5-3 | 4-4-3 | DNP | 2-1-0 | DNP | 4-0-0 | DNP | 11-3-0 | 13-5-2 | 14-5-1 | DNP | 0-0-0 | DNP |
| UT | 02/14/24 | 63-92 | L | 8-1-1 | 5-4-0 | DNP-Inj | 6-2-1 | 8-3-4 | 3-0-0 | 1-0-0 | DNP | 2-2-0 | 1-1-0 | 8-7-2 | 12-2-1 | 1-1-0 | DNP | 8-0-0 | DNP |
| at MSU | 02/17/24 | 67-71 | L | 18-2-2 | 0-0-0 | DNP-Inj | 8-1-4 | 8-0-0 | 0-0-0 | 0-0-0 | DNP | 2-6-2 | 0-0-0 | DNP-Inj | 6-3-0 | 21-9-1 | DNP | 4-5-1 | DNP |
| at TA&M | 02/20/24 | 78-71 | W | 15-4-2 | DNP-Inj | DNP-Inj | 1-1-1 | 0-0-0 | DNP | 5-3-2 | DNP | 0-5-2 | DNP | DNP-Inj | 26-6-5 | 22-13-0 | DNP | 9-3-0 | DNP |
| MIZ | 02/24/24 | 88-73 | W | 42-6-1 | DNP-Inj | 0-0-0 | 5-0-1 | 8-9-6 | DNP | 4-1-0 | DNP | 1-1-1 | DNP | DNP-Inj | 10-7-3 | 13-6-3 | DNP | 5-3-1 | DNP |
| VANDY | 02/27/24 | 82-85 | L | 36-6-3 | DNP | 7-6-0 | 19-3-3 | 0-2-1 | 0-0-0 | 0-1-0 | DNP | 2-0-0 | DNP | DNP | 15-6-2 | 0-5-1 | DNP | 3-1-2 | DNP |
| at UK | 03/02/24 | 102-111 | L | 34-8-1 | DNP | 8-2-0 | 4-0-2 | 4-2-2 | DNP | DNP | DNP | 2-2-2 | DNP | DNP | 23-4-3 | 13-2-2 | DNP | 14-5-1 | DNP |
| LSU | 03/06/24 | 94-83 | W | 29-4-2 | DNP | 6-1-1 | 16-6-4 | 3-1-0 | 0-0-0 | DNP | DNP | 7-1-1 | DNP | DNP | 9-8-5 | 19-8-1 | DNP | 5-5-4 | DNP |
| at BAMA | 03/09/24 | 88-92 | LOT | 22-7-1 | DNP | 12-6-0 | 11-4-3 | 2-3-2 | DNP | DNP | DNP | 2-6-0 | DNP | DNP | 13-3-1 | 18-5-1 | DNP | 8-2-1 | DNP |
| | | | | | | | | | | | | | | | | | | | |

ARKANSAS RAZORBACKS

2023-24 STARTING LINEUPS

| Date | Opponent | | | | | | 1st SUB(S) | <u>Outcome</u> |
|---------|----------|-----------|--------|-----------|-----------|-----------|-------------------------------------|-----------------|
| Nov. 6 | Alcorn | Ellis | Davis | Mark | Brazile | Lawson | Mitchell | W, 93-59 |
| Nov 10 | GWU | Ellis | Davis | Mark | Brazile | Lawson | Battle/Mitchell | W, 86-68 |
| Nov 13 | ODU | Ellis | Davis | Mark | Brazile | Lawson | Mitchell/Battle | W, 86-77 |
| Nov 17 | | Ellis | Davis | Mark | Brazile | Davenport | Battle | L, 72-78 |
| | Stanford | Davis | Mark | Davenport | Brazile | Mitchell | Lawson | 20T W, 77-74 |
| Nov 23 | Memphis | Blocker | Davis | Mark | Brazile | Mitchell | Battle/Ellis | L, 79-84 |
| Nov 24 | | Blocker | Davis | Mark | Brazile | Mitchell | Ellis/Battle | L, 72-87 |
| Nov 29 | | Ellis | Davis | Davenport | Brazile | Lawson | Battle | W, 80-75 |
| Dec. 4 | | Ellis | Davis | Davenport | Brazile | Lawson | Battle | W, 97-83 |
| Dec. 9 | vs Okla | Ellis | Davis | Mark | Brazile | Lawson | Battle | L, 70-79 |
| Dec. 16 | vs Lip | Davis | Pinion | Davenport | Brazile | Lawson | Mitchell/Mark | W, 69-66 |
| Dec. 21 | ACU | Ellis | Davis | Davenport | Brazile | Lawson | Mark | W, 83-73 |
| Dec. 30 | UNCW | Menifield | Davis | Mark | Brazile | Lawson | Battle/Graham/
Pinion/Harris/Ell | W, 106-90
is |
| Jan 6 | AUB | Menifield | Mark | Brazile | Graham | Lawson | Davis | L, 51-83 |
| Jan 10 | @ UGA | Menifield | Davis | Mark | Brazile | Mitchell | Graham | L, 66-76 |
| Jan 13 | @ FLA | Mark | Davis | Davenport | Brazile | Mitchell | Graham | L, 68-90 |
| Jan 16 | TX A&M | Ellis | Davis | Mark | Brazile | Lawson | Menifield | W, 78-77 |
| Jan. 20 | S CAR | Ellis | Davis | Mark | Brazile | Lawson | Davenport/Graha | m L, 64-77 |
| Jan. 24 | | Menifield | Davis | Battle | Harris | Lawson | Mitchell | L, 51-77 |
| Jan. 27 | UK | Ellis | Battle | Mark | Graham | Lawson | Mitchell | L, 57-63 |
| Jan. 31 | @ MIZ | Blocker | Battle | Mark | Graham | Lawson | Mitchell | W, 91-84 |
| Feb. 3 | @ LSU | Blocker | Battle | Mark | Graham | Lawson | Mitchell | L, 74-95 |
| Feb. 10 | UGA | Blocker | Ellis | Mark | Davenport | Lawson | Davis | W, 78-75 |
| Feb. 14 | | Ellis | Davis | Mark | Graham | Lawson | Menifield | L, 63-92 |
| Feb. 17 | @ MSU | Ellis | Battle | Mark | Davis | Lawson | Menifield | L, 67-71 |
| Feb. 20 | @ TX A&M | Ellis | Battle | Mark | Davis | Lawson | Davenport | W, 78-71 |
| Feb. 24 | | Ellis | Battle | Mark | Davis | Lawson | Mitchell | W, 88-73 |
| Feb. 27 | VANDY | Ellis | Battle | Mark | Davis | Lawson | Mitchell/Davenpo | rt L, 82-85 |
| Mar. 2 | @ UK | Ellis | Battle | Mark | Brazile | Lawson | Mitchell | L, 102-111 |
| Mar. 6 | LSU | Ellis | Battle | Mark | Brazile | Lawson | Davis | W, 94-83 |
| Mar. 9 | @ Bama | Ellis | Battle | Mark | Brazile | Lawson | Davenport | OT L, 88-92 |
| Mar. 13 | vs VANDY | Ellis | Battle | Mark | Brazile | Lawson | Davis/Mitchell | OT W, 90-85 |
| Mar. 14 | @ S CAR | Ellis | Battle | Mark | Brazile | Lawson | Mitchell | L, 66-80 |

| RECORD BY | LINEUP (17 | Combinations a | mong 13 Play | ers): | | RECORD BY | STAF | RTER |
|-----------|------------|----------------|--------------|----------|-----|-----------|--------|-------|
| Ellis | Davis | Mark | Brazile | Lawson | 4-2 | Mark | 28 | 12-16 |
| Ellis | Davis | Mark | Davenport | Brazile | 0-1 | Lawson | 27 | 15-12 |
| Davis | Mark | Davenport | Brazile | Mitchell | 1-0 | Davis | 23 | 12-11 |
| Blocker | Davis | Mark | Brazile | Mitchell | 0-2 | Brazile | 23 | 12-11 |
| Ellis | Davis | Davenport | Brazile | Lawson | 3-0 | Ellis | 22 | 12-1 |
| Davis | Pinion | Davenport | Brazile | Lawson | 1-0 | Battle | 13 | 5-8 |
| Menifield | Davis | Mark | Brazile | Lawson | 1-0 | Davenport | 8 | 6-2 |
| Menifield | Mark | Brazile | Graham | Lawson | 0-1 | Mitchell | 5 | 1-4 |
| Menifield | Davis | Mark | Brazile | Mitchell | 0-1 | Graham | 5
5 | 1-3 |
| Mark | Davis | Davenport | Brazile | Mitchell | 0-1 | Blocker | | 2-3 |
| Menifield | Davis | Battle | Harris | Lawson | 0-1 | Menifield | 4 | 1-3 |
| Ellis | Battle | Mark | Graham | Lawson | 0-1 | Pinion | 1 | 1-0 |
| Blocker | Battle | Mark | Graham | Lawson | 1-1 | Harris | 1 | 0-1 |
| Blocker | Ellis | Mark | Davenport | Lawson | 1-0 | | | |
| Ellis | Davis | Mark | Graham | Lawson | 0-1 | RECORD BY | | |
| Ellis | Battle | Mark | Davis | Lawson | 2-2 | (includi | | |
| Ellis | Battle | Mark | Brazile | Lawson | 2-3 | Mitchell | 13 | 8-5 |
| | | | | | | Battle | 9 | 6-3 |
| | | | | | | Graham | 4 | 1-3 |
| | | | | | | Davenport | 4 | 1-3 |
| | | | | | | Davis | 4 | 3-1 |
| | | | | | | Menifield | 3 | 1-2 |
| | | | | | | Ellis | | 1-2 |
| | | | | | | Mark | 2 | 2-0 |
| | | | | | | Lawson | 1 | 1-0 |
| | | | | | | Pinion | 1 | 1-0 |
| | | | | | | Harris | 1 | 1-0 |

ARKANSAS RAZORBACKS

2023-24 SPECIALTY STATS (ARKANSAS/OPPONENT)

| Onnonont | Pts Off
TO | Pts In
Paint | 2nd
Chance | Fast
Break | Bench | Lead
Chng | Ties | A-L I | .argest L | aad | Ark
Run | Onni | Larcest I | and | Opp | Ark
Led | Opp
Led | Tied | ARK By | Half
OT | OPP E | By Half
2 OT |
|--------------------|----------------|-----------------|----------------|----------------|----------------|--------------|------|-------|---------------------------|-------------------|------------|-------|----------------------|---------|-------------------|------------|------------|------|---------|------------|--------|-----------------|
| Opponent
ALCORN | 22 /11 | 32 / 30 | 8 / 8 | 18 / 13 | 49 / 17 | Onng
0 | 0 | 37 | . <u>aryest L</u>
0:50 | <u>eau</u>
2nd | 9-0 | Opp I | <u>Laryest i</u>
 | <u></u> | Run
6-0 | 39:41 | Leu
 | 0:19 | 48 48 | <u> </u> | 22 3 | |
| GARDNER-WEBB | 11/15 | 36 / 36 | 7/14 | 16/8 | 40 / 19 | 7 | 6 | 26 | 4:30 | 2nd | 9-0 | 8 | 16:25 | 1st | 8-0 | 27:24 | 9:55 | 2:41 | 48 38 | <u> </u> | | 2) - |
| OLD DOMINION | 18/5 | 44 / 32 | 15/16 | 9/21 | 33 / 40 | 1 | 1 | 14 | 5:06 | 2nd | 10-0 | 3 | 17:35 | 1st | 8-0 | 36:01 | 2:31 | 1:28 | 37 49 | <u> </u> | 31 4 | |
| UNC GREENSBORO | 8/16 | 30 / 32 | 7/7 | 14/6 | 13 / 27 | 1 | 2 | 2 | 19:42 | 1st | 6-0 | 15 | 18:11 | 2nd | 7-0 | 1:26 | 35:35 | 2:59 | 24 48 | | _ | 0 - |
| vs Stanford | 12 / 10 | 32 / 30 | 21/7 | 4/7 | 22 / 14 | 10 | 11 | 4 | 3:45 | 0T1 | 8-0 | 9 | 15:25 | 2nd | 8-0 | 14:29 | 26:32 | 9:22 | 22) 37 | 7 - 11 | (20) 3 | |
| vs Memphis | 10 / 27 | 20 / 32 | 14 / 14 | 4 / 15 | 26 / 22 | 14 | 9 | 5 | 5:20 | 1st | 6-0 | 10 | 4:54 | 2nd | 7-0 | 5:31 | 30:00 | 3:29 | 37 42 | • | 42 4 | |
| vs North Carolina | 11 / 17 | 36 / 24 | 7/10 | 17 / 15 | 22 / 23 | 7 | 7 | 3 | 0:565 | 1st | 8-0 | 15 | 1:26 | 2nd | 9-0 | 4:09 | 33:44 | 2:07 | 38 34 | • | 35 5 | |
| DUKE | 11 / 12 | 28 / 36 | 5/14 | 11/24 | 36/9 | 16 | 8 | 14 | 8:55 | 2nd | 7-0 | 3 | 9:21 | 1st | 6-0 | 25:20 | 7:42 | 6:58 | 33 47 | • | 32 4 | |
| FURMAN | 15 / 10 | 52 / 30 | 6 / 12 | 23 / 16 | 51 / 24 | 6 | 2 | 20 | 9:18 | 2nd | 12-0 | 3 | 17:42 | 1st | 6-0 | 36:11 | 2:26 | 1:23 | 40 57 | | 35 4 | 8 - |
| vs Oklahoma | 16 / 13 | 26 / 36 | 8 / 13 | 13 / 4 | 53 / 27 | 6 | 7 | 4 | 14:20 | 1st | 8-0 | 19 | 15:20 | 2nd | 12-0 | 3:55 | 29:42 | 6:23 | 25 45 | • | 37 4 | 2 - |
| vs Lipscomb | 12 / 6 | 36 / 32 | 6 / 13 | 14 / 6 | 46 / 14 | 1 | 1 | 20 | 11:59 | 2nd | 9-0 | 4 | 18:27 | 1st | 17-0 | 37:09 | 1:44 | 1:07 | 41 28 | • | 33 3 | 3 - |
| ACU | 7 / 16 | 38 / 40 | 9/19 | 7 / 15 | 62 / 23 | 6 | 5 | 13 | 2:22 | 2nd | 10-0 | 9 | 19:45 | 2nd | 10-0 | 25:52 | 9:53 | 4:15 | 28 55 | | 35 3 | 8 - |
| UNCW | 9/9 | 30 / 50 | 21 / 25 | 23 / 23 | 27 47 | 8 | 8 | 19 | 6:22 | 2nd | 7-0 | 6 | 9:22 | 1st | 7-0 | 30:26 | 4:29 | 5:05 | 48 58 | | 42 4 | 8 - |
| AUBURN | 6 / 10 | 18 / 48 | 4 / 13 | 7 / 17 | 9 / 46 | 6 | 6 | 6 | 14:44 | 1st | 8-0 | 32 | 0:26 | 2nd | 10-0 | 5:48 | 30:30 | 3:25 | 30 (21) | | 37 4 | 6 - |
| at Georgia | 10 / 25 | 34 / 26 | 10/9 | 6 / 11 | 19 / 40 | 0 | 0 | | | | 6-0 | 13 | 4:57 | 1st | 12-0 | | 39:02 | 0:58 | 24 42 | • | 34 4 | 2 - |
| at Florida | 13 / 6 | 28 / 38 | 8 / 17 | 14 / 14 | 36 / 29 | 4 | 1 | 2 | 18:10 | 1st | 7-0 | 25 | 1:03 | 2nd | 13-0 | 1:37 | 37:08 | 1:15 | 33 35 | • | 46 4 | |
| TEXAS A&M | 1 / 12 | 22 / 28 | 9/25 | 4 / 16 | 11/ 20 | 2 | 1 | 20 | 8:01 | 1st | 9-0 | 1 | 0:07 | 2nd | 7-0 | 38:07 | 0:06 | 1:48 | 27 37 | • | | 8 - |
| SOUTH CAROLINA | 8/4 | 32 / 38 | 14 / 5 | 8/7 | 22 / 17 | 0 | 0 | | - | | 6-0 | 19 | 10:03 | 2nd | 8-0 | | 39:19 | 0:41 | 26 31 | • | 24 3 | |
| at Ole Miss | 4 / 22 | 20 / 38 | 11 / 17 | 2/12 | 29 / 15 | 0 | 0 | | - | | 5-0 | 29 | 2:05 | 2nd | 10-0 | | 39:39 | 0:21 | 26 25 | • | 38 3 | |
| KENTUCKY | 5/12 | 30 / 28 | 10/5 | 11 / 12 | 15 / 20 | 5 | 3 | 6 | 14:44 | 1st | 6-0 | 10 | 0:39 | 2nd | 8-0 | 25:28 | 11:00 | 3:32 | 26 31 | • | 24 3 | _ |
| at Missouri | 25 / 15 | 56 / 30 | 17 / 17 | 19 / 16 | 35 / 28 | 1 | 2 | 23 | 17:23 | 2nd | 10-0 | 2 | 19:11 | 1st | 6-0 | 37:18 | 0:19 | 2:23 | 47 44 | • | 38 5 | |
| at LSU | 10 / 19 | 38 / 30 | 8/6 | 19 / 8 | 21 / 31 | 1 | 1 | 2 | 19:36 | 1st | 7-0 | 28 | 2:01 | 2nd | 10-0 | 1:39 | 37:08 | 1:13 | 30 44 | • | 45 5 | |
| GEORGIA | 21/8 | 42 / 44 | 9 / 11 | 19 / 15 | 44 / 20 | 10 | 15 | 12 | 17:38 | 1st | 10-0 | 4 | 15:07 | 1st | 8-0 | 25:45 | 7:05 | 7:45 | 34 44 | • | 29 4 | - |
| TENNESSEE | 12 / 27 | 22 / 48 | 8 / 12 | 11 / 14 | 27 22 | 6 | 1 | 4 | 18:43 | 1st | 6-0 | 32 | 1:56 | 2nd | 9-0 | 3:46 | 35:27 | 0:47 | 40 23 | • | 46 4 | |
| at Mississippi St | 10 / 11 | 30 / 40 | 8 / 13 | 3/5 | 25 / 11 | 5 | 9 | 4 | 19:07 | 1st | 7-0 | 8 | 14:46 | 1st | 10-0 | 2:52 | 30:38 | 6:30 | 29 38 | • | 34 3 | |
| at Texas A&M | 13 / 6 | 28 / 24 | 19/7 | 7/9 | 36 / 27 | 1 | 5 | 10 | 6:40 | 2nd | 10-0 | 6 | 9:26 | 1st | 8-0 | 25:51 | 10:55 | 3:14 | 35 43 | | 31 4 | |
| MISSOURI | 13 / 6 | 26 / 24 | 6 / 12 | 13/7 | 22/ 7 | 11 | 7 | 15 | 1:29 | 2nd | 11-0 | 5 | 9:33 | 1st | 10-0 | 23:12 | 9:09 | 7:21 | 36 52 | • | 34 3 | _ |
| VANDERBILT | 11 / 17 | 26 / 44 | 3 / 15 | 15 / 22 | 10 / 19 | 1 | 1 | 10 | 12:46 | 1st | 7-0 | 16 | 6:33 | 2nd | 10-0 | 15:24 | 23:46 | 0:50 | 31 51 | • | 35 5 | |
| at Kentucky | 18 / 13 | 48 / 38 | 6/7 | 24 / 20 | 31 / 54 | 17 | 12 | 9 | 9:06 | 2nd | 10-0 | 11 | 0:45 | 2nd | 10-0 | 14:23 | 20:07 | 5:30 | 48 54 | • | 53 5 | |
| LSU | 12 / 12 | 46 / 48 | 8 / 17 | 26 / 16 | 27 / 17 | 2 | 2 | 14 | 4:08 | 2nd | 8-0 | 1 | 17:03 | 1st | 6-0 | 37:57 | 0:28 | 1:35 | 42 52 | | 35 4 | _ |
| at Alabama | 15 / 15 | 42 / 40 | 6/16 | 6/13 | 28 / 16 | 3 | 3 | 15 | 6:24 | 1st | 7-0 | 5 | 0:12 | OT | 8-0 | 38:35 | 3:19 | 3:05 | 42 32 | 14 | 36 3 | |
| vs Vanderbilt | 15 / 12 | 38 / 46 | 13 / 15 | 11 / 16 | 30 / 11 | 13 | 11 | 8 | 2:11 | 2nd | 8-0 | 15 | 18:53 | 2nd | 10-0 | 10:54 | 27:10 | 6:55 | 27 51 | 12 | 41 3 | |
| vs South Carolina | 9 / 17 | 35 / 52 | 6 / 19 | 6/10 | 34 / 12 | 13 | 4 | 8 | 16:04 | 1st | 8-0 | 21 | 2:11 | 2nd | 16-0 | 13:19 | 25:33 | 1:08 | 35 31 | • | 38 4 | 2 - |

BOLD INDICATES SEASON HIGHS

BLACKBOX INDICATES LARGEST UA LEAD IN A LOSS REDBOX INDICATES
LARGEST UA DEFICIT
IN A WIN

LAST TIME AN ARKANSAS PLAYER...

• SCORING •

Scored 30 Points: 34 Khalif Battle at Kentucky (03/02/24) Scored 40 Points: 42 Khalif Battle vs Missouri (02/24/24) Scored 50 Points: 51 Rotnei Clarke vs. Alcorn State (11/13/09) RECORD: 51 Rotnei Clarke vs. Alcorn State (11/13/09)

• FIELD GOALS MADE •

Made 15 Field Goals: 15 (15-21) Rotnei Clarke vs. Alcorn State (11/13/09) Made 20 Field Goals: 20 (2-30) Dean Tolson vs. Texas A&M (03/02/74) RECORD: 20 (20-30) Dean Tolson vs. Texas A&M (03/02/74)

FIELD GOALS ATTEMPTED •

Attempted 20 Field Goals: 20 (10-20) Tramon Mark at Kentucky (03/02/24) Attempted 25 Field Goals: 26 (11-26) JD Notae vs Mercer (11/09/21) RECORD: 30 (20-30) Dean Tolson vs. Texas A&M (03/02/74)

FIELD GOAL PERCENTAGE

Shot 100% FG (Min. 8 att): 100% Moses Kingsley (8-8) at Missouri (01/12/16) RECORD (min 10 att): 100% Daryll Saulsberry (10-10) (01/14/75)

• 3-POINTERS MADE •

Made 7 3-pointers: 8 (8-11) Mason Jones at Texas A&M (03/07/20) Made 10 3-pointers: 10 (10-13) by Isaiah Joe vs. FIU (12/01/18) Made 11-Plus 3-pointers: 13 (13-17) by Rotnei Clarke vs. Alcorn State (11/13/09) RECORD: 13 (13-17) by Rotnei Clarke vs. Alcorn State (11/13/09) (SEC record)

3-POINTERS ATTEMPTED •

Attempted 15 3-Pointers: 15 (6-15) Isaiah Joe at Texas A&M (03/07/20) Attempted 20 3-Pointers: 24 (10-24) Pat Bradley vs. North Texas (12/30/98) RECORD: 24 (10-24) Pat Bradley vs. North Texas (12/30/98) (SEC record)

• FREE THROWS MADE •

Made 10 Free Throws: 14 (14-17) Khalif Battle vs Vanderbilt (02/27/24) Made 15 Free Throws: 17 (17-18) Khalif Battle (03/02/24) Made 20 Plus Free Throws: 22 (22-24) Martin Terry vs. Texas A&M (01/22/72) RECORD: 22 (22-24) by Martin Terry vs. Texas A&M (01/22/72)

• FREE THROWS ATTEMPTED •

Attempted 15 Free Throws: 18 (17-18) Khalif Battle at Kentucky (03/02/24) Attempted 20 Free Throws: 22 (17-22) Tramon Mark vs Texas A&M (01/16/24) Attempted 24 Plus Free Throws: 24 (22-24) Martin Terry vs. Texas A&M (01/22/72) RECORD: 24 (22-24) Martin Terry vs. Texas A&M (01/22/72)

• FREE THROW PERCENTAGE •

Shot 94% FT (min 15 att): 94.4% (17-18) Khalif Battle at Kentucky (03/02/24) Shot 100% FT (min 10 att): 100% (11-11) Khalif Battle at Alabama (03/09/24) RECORD (min. 11 att): 9x - Best: Tommy Boyer (18-18) in 1963

• REBOUNDS •

Grabbed 15-19 Rebounds: 17 Trevon Brazile vs Stanford (11/22/23)

Grabbed 20-Plus Rebounds: 23 Nick Davis vs. Jackson State (11/21/97)

RECORD: 23 by Nick Davis vs. Jackson State (11/21/97)

- Grabbed 10 Offensive Rebounds: 111 Justin Smith vs Oral Roberts (03/27/21)
- Grabbed 10 Defensive Rebounds: 14 Khi Mltchell & Devo Davis vs UNCG (12/06/22)

ASSISTS •

Had 10 Assists: 10 by Jalen Tate vs Georgia (01/09/21) Had 15 Assists: 15 by Dontell Jefferson vs. Portland State (11/18/05) RECORD: 15 by Dontell Jefferson vs. Portland State (11/18/05)

STEALS •

Had 5 Steals: 5 Anthony Black vs UConn (03/23/23) Had 6-7 Steals: 6 Jaylin Williams vs Texas A&M (01/22/22) Had 8-9 Steals: 8 JD Notae vs New Mexico State (03/19/22) RECORD: 9 by Robert Shepard at Arizona (12/06/92)

BLOCKED SHOTS •

Had 5 Blocks: 5 Chandler Lawson vs Stanford (11/22/23) Had 6-9 Blocks: 7 Makhel Mitchell vs Texas A&M (01/31/23)

Had 10 Blocks: 10 Steven Hill vs. Texas State (12/06/05)

RECORD: 10 Steven Hill vs. Texas St. (12/06/05) & Oliver Miller vs. Texas (02/04/90)

• TURNOVERS •

Committed 5-9 Turnovers: 6 Anthony Black at Tennessee (02/28/23) Committed 10 Plus Turnovers: 10 Courtney Fortson at South Carolina (02/21/09)

MINUTES PLAYED •

40 Minutes (Regulation): 40:00 Khalif Battle vs South Carolina (03/14/24) 40+ Min w/OT: 42:17 Trevon Brazile & 40:24 Khalif Battle vs Vandy (03/13/24) 45+ Minutes: 2 vs Stanford (11/22/23) - Brazile (45:52) - Davis (45:14)

• MISCELLANEOUS •

2 Players Scored 20+ Pts In Same Game:

Khalif Battle (34) & Tramon Mark (23) at Kentucky (03/02/24)

3 Players Scored 20+ Pts in Same Game: at Alabama (02/25/23) Nick Smith Jr. (24), Davonte Davis (21) and Ricky Council IV (20)

2 Players Scored 20+ Pts In Back-To-Back Gms: Nick Smith Jr. (26/24) & Ricky Council IV (22/20)

vs Georgia (02/21/23) and at Alabama (02/25/23)

2 Players Scored 20+ Pts In 3 Straight: Mason Jones (41/20/21) & Isaiah Joe (20/21/24) vs Tulsa (12/14/19), Valpo (12/21/19) and Indiana (12/29/19)

8 Players Scored in Double Digits: Mississippi Valley State (11/25/20) Connor Vanover (25), Desi Sills (19), Moses Moody (16), Vance Jackson (15) Khalen Robinson (15), Justin Smith (13), JD Notae (13), Jalen Tate 12)

Scored 20-Plus in 5+ Consecutive Gms: (7) Khalif Battle 42, 36, 34, 29, 22, 24, 20 (02/24 to 03/14/24) Scored 20 or More Points in 10-Plus Consecutive Games: (11) Todd Dav

20, 23, 26, 26, 22, 31, 23, 21, 27, 21, 20 (12/01/90 to 01/12/91)
Scored 30-plus Points in 3 Straight Games: Khalif Battle and Mason Jones (only Razorbacks)

LAST - Battle; 42 vs. Mizzou (02/24/24), 36 vs Vandy (02/27/24), 34 at UK (03/02 Most Pts Consecutive Gms: 82 Martin Terry 35 at TCU (02/20/73) & 47 vs. SMU (02/24/73)

Most Pts 3-Straight: 112 Khalif Battle 2024 43 vs MIZ (2/24), 36 vs VU (2/27), & 34 at UK (3/2) Most Pts 4-Straight: 141 Khalif Battle 2024 - 43 vs MIZ (2/24), 36 vs VU (2/27), 34 at UK (3/2), 29 vs LSU (3/6)

Consecutive Free Throws Made: 48 Ricky Medlock (20 gms; 12/21/74 to 03/04/75)

Double-Double: Pts/Rebs: Trevon Brazile (13 & 12) vs Vanderbilt (03/13/24)

Double-Double: Pts/Rebs: Trevon Brazile (15 & 10) vs Georgia (01/09/21)

Two Players with Double-Double in Same Game: vs UNC Greensboro (12/06/22)

Khi Mitchell (13 pts & 14 rebs) and Devo Davis (10 pts & 10 rebs)

5 Straight Double-Doubles: (7) Jaylin Williams 13 & 11 vs AUB); 22 & 10 at BAMs; 13 & 11 at MIZ; 13 & 16 vs TENN; 15 & 10 at FLA; 16 & 12 vs UK; 19 & 10 vs LSU

3+ Straight Double-Doubles in SEC: (5) Jaylin Williams (AUB/@Bama/@MIZ/TEN/@FLA/UK/LSU)
Most Consecutive Double-Doubles: 9 Dean Tolson (1973-74) and 6 by Derek Hood (1998-99) Three Players with Double-Double in Same Game: vs Alabama (01/16/10) – Marshawn Powell

18 pts, 10 rebs), Mike Washington (17 pts, 13 rebs) and Courtney Fortson (12 pts, 10 assists)
Had 5-Plus Assists in 5-Plus Consecutive Games: (6) Jalen Harris
11, 6, 10, 12, 7, 10 (11/21/81 thru 12/15/18)

II, 6, 10, 12, 7, 10 (1)/2/joi timu (2/3/joi)
Had 10 or More Assists in Back-to-Back Games: Jalen Harris
10 vs. FIU (12/01/18) and 12 at Colorado State (12/05/18)
Three-Plus Players with 5-Plus Assists in a Game: vs. Montana State (11/21/18)
Jalen Harris (11), Isaiah Joe (5) and Desi Sills (5)
Had 5 or More Steals in Back-to-Back Games: Ronnie Brewer

5 vs. Western Illinois (01/01/06) and 5 vs. Mississippi State (01/07/06)

LAST TIME AN OPPONENT PLAYER...

• SCORING •

Scored 30 Points: 33 Shawn East II vs Missouri (02/24/24) Scored 40 Points: 41 Wade Taylor IV vs Texas A&M (01/16/24)

Scored 50 Points: 56 Oscar Robertson vs. Cincinnati (03/15/58) (most on record)

FIELD GOALS MADE

Made 15 Field Goals: 17 (17-24) Jodie Meeks vs. Kentucky (02/14/09) Made 20 Field Goals: 21 Oscar Robertson vs. Cincinnati (03/15/58) (most on record)

FIELD GOALS ATTEMPTED •

Att 30 Field Goals: 32 (13-32) Wade Taylor IV vs Texas A&M (01/16/24) (record) Attempted 35 Field Goals: 36 Oscar Robertson vs. Cincinnati (03/15/58) (most on record)

FIELD GOAL PERCENTAGE

Shot 100% FG (Min. 7 att): Adam Wing (8-8) vs. Evansville (12/08/15)

3-POINTERS MADE

Made 7 3-pointers: 7 (7-15) Tyler Hall vs. Montana State (11/21/18) Made 10 3-pointers: 10 (10-19) Lance Weems at Auburn (01/06/96)

3-POINTERS ATTEMPTED •

Attempted 15 3-pointers: 15 (7-15) Tyler Hall vs. Montana State (11/21/18) Attempted 20 3-pointers: 22 (5-22) Jeff Fryer vs. Loyola Marymount (03/16/89)

FREE THROWS MADE

Made 10 Free Throws: 11 (11-12) Justin Hill vs Georgia (02/10/24) Made 15 Free Throws: 15 (15-16) Shawn ast II (02/24/24)

FREE THROWS ATTEMPTED •

Attempted 15 Free Throws: 15 (9-15) Trazarien White UNCW (12/30/23) Attempted 20 Free Throws: 24 (18-24) Frank Williams vs. Illinois (12/08/01)

FREE THROW PERCENTAGE

Shot 100% FT (min 10 att): 10-10 Tamar Bates at Missouri (01/31/24)

REBOUNDS •

Grabbed 15-19 Rebounds: 15 Andersson Garcia at Texas A&M (02/20/24)

Grabbed 20 Rebounds: 20 Antonio McDyess vs. Alabama (03/11/95) • Grabbed 10 Offensive Rebounds: 11 Tyler Davis at Texas A&M (01/30/18)

• Grabbed 10 Defensive Rebounds: 10 Oscar Tshiebwe vs Kentucky (02/26/22)

ASSISTS •

Had 10 Assists: 11 Tremont Waters vs. LSU (01/12/19)

Had 13 Assists: 13 Chuck Evans at Mississippi State (01/27/93) (most on record)

STEALS •

Had 5 Steals: 6 Alpha Diallo at Providence (03/19/19) Had 8 Steals: 8 Terry Conerway vs. Texas State (12/21/02)

BLOCKED SHOTS

Had 6-9 Blocks: 6 Johni Broome at Auburn (01/07/23)

Had 10 Plus Blocks: 10 P.J. Roberson vs. Grambling State (11/26/11)

• TURNOVERS •

Committed 7-9 Turnovers: 7 Wendell Green Jr vs Auburn (02/08/22) Committed 10 Plus Turnovers: 12 Devin Gibson vs. UTSA (12/12/07)

AST TIME ARKANSAS HIGHS...

SCORING •

Scored 100-119 Points: 102 at Kentucky (03/02/24)
Scored 120-Plus Points: 142 vs. Mississippi Valley (11/25/20)

Scored 50 Points in 1st Half: 53 at Georgia (02/02/22)

Scored 50 Points in 2nd Half: 51 vs Vanderbilt (03/13/24)

Scored 60 or More Points in a Half: 61 (1st) vs. Miss Valley State (11/25/20)

Scored 70 or More Points in a Half: 71 (1st) vs. Alcorn (11/13/09)

Scored 80 or More Points in a Half: 81 (2nd) vs. Miss Valley State (11/2520)

Most Points in a Half: 88 (2nd) vs. U.S. International (12/09/89)

FIELD GOALS MADE

Made 40 Field Goals: 40 (40-71) at Georgia (02/02/22) Made 50 Field Goals: 57 (57-99) vs. Troy (12/10/96)

RECORD: 68 (68-101) vs. U.S. International (12/09/89)

FIELD GOALS ATTEMPTED •

Attempted 80 Field Goals: 86 (48-86) vs Miss Valley State (11/25/20) Attempted 90 Field Goals: 99 (57-99) vs. Troy (12/10/96)

Attempted 100 Field Goals: 101 (68-101) vs. US International (12/09/89)

RECORD: 101 (68-101) vs. U.S. International (12/09/89)

• FIELD GOAL PERCENTAGE •

Shot 60% FG: 60.8 (31-51) vs LSU (03/06/24)

Shot 70% or Better FG: 72.7 (32-44) vs. Alabama State (12/21/83)

RECORD: 79.4 (27-34) vs. Texas Tech (1979)

• 3-POINTERS MADE •

Made 15 3-pointers: 15 (15-28) at Georgia (02/02/22)

Made 20 3-pointers: 20 (20-40) vs Miss Valley State (11/25/20)

RECORD: 21 (21-37) vs. Troy (12/10/96)

• 3-POINTERS ATTEMPTED •

Attempted 30 3-pointers: 33 (15-33) at South Carolina (02/03/21)

Attempted 40 3-pointers: 40 (20-40) vs Miss Valley State (11/25/20)

RECORD: 54 (19-54) vs. North Texas (12/30/98)

• 3-POINT PERCENTAGE •

Shot 50% 3PT FG (min. 15 att): 55.0 (11-22) vs Georgia (02/21/23)

Shot 60% or Better 3PT FG (min. 15 att): 61.1 (11-18) at Vanderbilt (03/06/19)

RECORD (min. 15 att): 66.7 (16-24) vs. Mississippi State (01/09/16)

• FREE THROWS MADE •

Made 30 Free Throws: 31 (31-40) vs Texas A&M (01/16/24)

Made 40 Free Throws: 41 (41-49) at Kentucky (01/25/92)

RECORD: 48 (48-53) vs. Ole Miss (01/17/04)

• FREE THROW ATTEMPTS •

Attempted 40 Free Throws: 40 (31-40) vs Texas A&M (01/16/24)

Attempted 50 Free Throws: 54 (36-54) vs LSU (03/04/20)

Attempted 60 Free Throws: 65 vs. TCU (1955)

RECORD: 65 vs. TCU (1955)

• FREE THROW PERCENTAGE •

Shot 85% FT (min. 20 att): 88.9 (24-27) at Alabama (03/09/24)

Shot 90% or Better FT (min. 20 att): 96.4 (27-28) at Kentucky (03/02/24)

RECORD (min 10 att): 100 3x - Best 16-16 at Kentucky (02/27/14)

REBOUNDS •

Grabbed 40 Rebounds: 40 at Texas A&M (02/20/24)

Grabbed 50 Rebounds: 52 vs Stanford (11/22/23)

Grabbed 55-Plus Rebounds: 58 vs Oral Roberts (12/20/20)

RECORD: 77 vs. Jackson State (01/22/02)

Had 25 Assists: 26 vs Georgia (02/21/23)

Had 30 Assists: 32 vs. Jackson State (11/22/96)

Had 40 Assists: 40 vs. Troy (12/10/96)

RECORD: 47 vs. U.S. International (12/09/89)

STEALS •

Had 15 Steals: 16 vs Bradley (12/17/22)

Had 20 Steals: 24 vs. Maryland-Eastern Shore (01/02/01)

Had 25 Steals: 26 vs. Louisiana-Monroe (11/25/00)

RECORD: 26 vs. Louisiana-Monroe (11/25/00)

BLOCKED SHOTS

Had 10 Blocks: 10 vs LSU (03/06/23) Had 13 Blocks: 13 vs Texas A&M (01/31/23)

Had 15 Blocks: 15 vs Gardner-Webb (11/10/23)

RECORD: 18 vs. Missouri (12/05/95)

MOST TURNOVERS

Had 25 Turnovers: 25 at South Carolina (02/21/09)

Had 30 Turnovers: 32 vs. Providence (11/16/07)

RECORD: 32 vs. Providence (11/16/07)

FOULS •

Committed 25 Fouls: 27 at Texas A&M (02/20/24)

Committed 30 Fouls: 33 at Missouri (01/18/23) RECORD: 38 vs. Missouri (12/04/61)

.AST TIME ARKANSAS LOWS...

• SCORING •

Held to 40-45 Points: 43 at Florida (01/22/11)

Held to 46-49 Points: 46 at Mississippi State (02/09/16)

Held to 50-55 Points: 51 at Ole Miss (01/24/24)

Held to 56-59 Points: 57 vs Kentucky (01/27/24) Held to 19 Points or Less in a Half: 19 (1st half) at LSU (12/28/22)

• FIELD GOALS •

Held to Below 20 Field Goals Made: 17 (17-51) at Ole Miss (01/24/24)

• FIELD GOAL PERCENTAGE •

Held to 20-29% FG: 27.5 (14-51) vs New Mexico State (03/19/22) Held to 30-35% FG: .333 (20-60) vs Kentucky (01/27/24)

3-POINTERS

Did not Make a 3-pointer: 0 (0-1) vs South Carolina (01/18/22)

Held to 1-2 3-PT FG Made: 2 (2-16) at Auburn (01/07/23)

Attempted Single-Digit 3-pointers: 6 (4-6) at Missouri (01/31/24)

• 3-POINT PERCENTAGE •

Shot 10% or Worse 3PT FG: 0.0 (0-11) vs South Carolina (01/18/22) Shot 11-19% 3PT FG: 19.0 (2-16) at Auburn (01/07/23)

FREE THROWS

Made 5 or Less Free Throws: 4 (4-8) vs Lipscomb (12/16/23)

Attempted Single Digit Free Throws: 7 (4-7) at Georgia (02/02/22)

• FREE THROW PERCENTAGE •

Shot 40-49% FT: 47.1 (8-17) vs Southern (12/09/20)

Shot Below 40% FT: 26.7 (4-15) at Texas A&M (01/09/13)

• REBOUNDING •

Had 19 or Fewer Rebounds: 19 at Missouri (03/05/13) Had 20-25 Rebounds: 25 vs Oklahoma (12/10/22)

• ASSISTS •

Held to 6 Assists or less: 6 vs Stanford (11/22/23)

Had O Steals: vs Texas Tech (03/21/21) (only time on record)

Had 1 Steal: 1 vs Texas A&M (01/16/24)

Had 2-3 Steals: 3 at Vanderbilt (01/14/23)

BLOCKED SHOTS

Had No Blocked Shots: 0 vs Missouri (1/23/19)

• FEWEST TURNOVERS •

Had 1-4 Turnovers: 4 vs Old Dominion (11/13/23)

Had 5 Turnovers: 5 vs South Carolina 013/20/24)

FOULS •

Had Single Digit Fouls: 6 vs Mercer (11/09/21)

ARKANSAS IN OVERTIME...

Overall Record 71-60

· Single OT Only 62-67 • 20T Only 9-2

• 30T Only 0-1

LAST TIME:

Played in a 30T game:

Played in a Single OT game: 03/13/24 vs Vanderbilt Played in a 20T game:

11/22/23 vs Stanford 02/09/80 vs Houston

W, 80-85 (OT) W. 77-74 (2 OT) L, 90-84 (3 OT)

LAST TIME AN OPPONENT HIGHS...

• SCORING •

Scored 100 Points: 106 at Tennessee (01/15/19)
Scored 111 Points: 111 at Kentucky (03/02/24)

Scored 50 Points in 1st Half: 53 at Kentucky (03/02/24) Scored 50 Points in 2nd Half: 58 at Kentucky (03/02/24)

Scored 60 or More Points in a Half: 63 (2nd half) at Vanderbilt (01/14/23)

• FIELD GOALS MADE •

Made 40 Field Goals: 40 (40-68) by Texas (01/05/10) Made 45 Field Goals: 45 (45-80) vs. Pittsburgh (12/29/86)

• FIELD GOALS ATTEMPTED •

Attempted 70 Field Goals: 75 (33-75) at Alabama (03/09/24)

Attempted 80 Field Goals: 80 (30-80) by Auburn (02/08/22)

• FIELD GOAL PERCENTAGE •

Shot 60% FG: 61.1 (15-23) vs. Auburn (02/17/16)

Shot 65% FG: 67.7 (4-65) vs. North Carolina (03/23/08)

Shot 69% FG: 69.8 (37-53) at Auburn (01/14/95)

• 3-POINTERS MADE •

Made 15 3-pointers: 15 (15-36) at Alabama (01/16/21)

Made 17 3-pointers: 17 (17-37) vs UNI (11/17/21) - TIES RECORD BY OPP (3x)

• 3-POINTERS ATTEMPTED •

Attempted 30 3-pointers: 30 (9-30) at Alabama (03/09/24)

Attempted 35 3-pointers: 37 (17-7) vs UNI (11/17/21)

• 3-POINT PERCENTAGE •

Shot 50% 3PT FG (min 15 att): 52.2 (12-23) at LSU (02/03/24)

Shot 60% or Better 3PT FG (min 15 att): 66.7 (12-18) at Tennessee (03/05/22)

• FREE THROWS •

Made 30 Free Throws: 34 (34-42) at Kentucky (03/02/24)

Made 40 Free Throws: 40 (40-50) vs. UMass (11/25/94)

FREE THROW ATTEMPTS

Attempted 35 Free Throws: 39 (25-39) at Texas A&M (02/20/24)

Attempted 40 Free Throws: 42 (34-42) at Kentucky (03/02/24)

Attempted 50 Free Throws: 50 (39-50) vs. South Carolina (03/11/04)

• FREE THROW PERCENTAGE •

Shot 85% FT (min. 10 att): .875 (21-24) vs Tennessee (02/14/24)

Shot 90% or Better FT (min. 10 att): .909 (20-22) at Missouri (01/31/24)

Shot 100% (min. 10 att): 1.000 (14-14) vs Florida (02/16/21)

• REBOUNDING •

Grabbed 45 Rebounds: 47 at Texas A&M (02/20/24)

Grabbed 50 Rebounds: 51 vs Missouri (01/02/21)

Grabbed 55-Plus Rebounds: 60 vs Auburn (02/08/22)

Grabbed 20 Offensive Rebounds: 20 at Texas A&M (02/20/24)

• ASSISTS •

Had 25 Assists: 25 vs. Louisville (11/17/09)

Had 30 Assists: 30 at UAB (01/27/90)

• STEALS •

Had 15 Steals: 15 at LSU (02/24/10)

Had 18 Steals: 18 vs. Alcorn State (12/02/95)

BLOCKED SHOTS •

Had 10 Blocks: 10 at Tennessee (01/22/14)

Had 13 Blocks: 13 at Mississippi State (01/14/10)

MOST TURNOVERS

Had 20 Turnovers: 22 vs Colgate (03/19/21)

Had 25 Turnovers: 27 vs Bradley (12/17/22)

Had 30 Turnovers: 30 vs. Fordham (11/11/22)

MOST ON RECORD: 42 vs. Grambling (12/31/00) and Bethune-Cookman (12/02/97)

• FOULS •

Committed 30-plus Fouls: 32 vs Alabama (02/24/21)

RECORD: 36 vs. Centenary (12/04/82)

LAST TIME AN OPPONENT LOWS

• SCORING •

Held to 30-39 Points: 33 vs. Vanderbilt (01/12/13)

Held to 40-45 Points: 40 vs LSU (01/24/23)

Held to 46-49 Points: 48 vs Fordham (11/11/22) Held to 50-55 Points: 50 vs Lipscomb (12/05/20)

Held to 56-59 Points: 5x LAST 58 vs UNC Greensboro (12/06/22)

Held Below 20 Points in 1st Half: 14 vs LSU (01/24/23)

Held Below 20 Points in 2nd Half: 18 vs Savannah State (12/12/13) No Opponent Player Scored in Double-Digits: vs LSU (01/24/23)

• FIELD GOAL PERCENTAGE •

Held to 21% or Worse FG: .2097 (13-62) vs. Jackson State (11/22/02)

Held to 20-29% FG: .259 (14-54) vs LSU (01/24/23)

Held to 30-35% FG: .333 (20-60) at Texas A&M (02/20/24)

• 3-POINTERS •

Did not Make a 3-pointer: 0 (0-10) by Mississippi State (02/07/15) Held to 1 3-PT FG Made: 1 (1-10) vs Texas A&M (03/10/23)

Held to 2-3 3-PT FG Made: 2 (2-18) vs San Diego State (11/23/22)

• 3-POINT PERCENTAGE •

Shot 10% or Worse 3PT FG: 10.0 (1-10) vs Texas A&M (03/10/22)

Shot 11-16% 3PT FG: 11.1 (1-9) vs LSU (01/24/23)

Shot 17-19% 3PT FG: 19.0 (4-21) vs Florida (02/18/23)

• FREE THROWS •

Made 1-5 Free Throws: 4 (4-5) vs Old Dominion (11/13/23)

Made 6-9 Free Throws: 6 (6-12) at LSU (12/28/22)

• FREE THROW ATTEMPTS •

Attempted Single Digit Free Throws: 9 (7-9) vs Lipscomb (12/16/23)

• FREE THROW PERCENTAGE •

Shot Below 40% FT: 38.1 (8-21) vs. Texas State (12/22/18)

Shot 40-49% FT: 46.2 (5-13) vs Ole Miss (01/21/23)

• REBOUNDING •

Had 19 or Fewer Rebounds: 19 vs Auburn (03/09/23)

Had 20-25 Rebounds: 25 vs Florida (02/18/23)

• ASSISTS •

Held 5 Assists or Fewer: 5 vs Texas A&M (01/16/24)

• STEALS •

Had No Steals: 0 vs Vanderbilt (01/15/20)

Had 1 Steal: 1 vs South Carolina (01/20/24)

Had 2 Steals: 2 vs UNCW (12/30/23)

BLOCKED SHOTS •

Had No Blocked Shots: 0 vs LSU (03/06/24)

• FEWEST TURNOVERS •

Had 0-2 Turnovers: 2 vs Texas A&M (01/16/24)

Had 3-5 Turnovers: 5 at Tennessee (01/06/21)

• FOULS •

Had Single Digit Fouls: 8 at Michigan (12/08/12) Committed 10-14 Fouls: 14 vs UNI (11/17/21)







22 37 46 47 93







68 Gardner-Webb #14/14 ARKANSAS

32

86

Alcorn 59 · 0-1

| | | | Total | 3-Ptr | | Re | boun | ds | | | | | | | |
|----|--|----|-----------|---------------------------------|--------|-----|-----------------------|-----|----------------------|----|-----|-----|-----|-----|---------------------------|
| ## | Player | | FG-FGA | FG-FGA | FT-FTA | Off | Def | Tot | PF | TP | Α | TO | Blk | Stl | Min |
| 00 | Stephen Byard | f | 1-4 | 0-0 | 0-1 | 0 | 1 | 1 | 1 | 2 | 1 | 0 | 0 | 1 | 16 |
| 11 | Rodrique Massenat | f | 2-5 | 0-0 | 0-2 | 1 | 0 | 1 | 1 | 4 | 1 | - 1 | - 1 | 3 | 19 |
| 07 | Alex Tsynkevich | С | 3-3 | 0-0 | 1-2 | 1 | 0 | 1 | 4 | 7 | 0 | 1 | 0 | 0 | 18 |
| 02 | Byron Joshua | g | 3-11 | 1-3 | 5-6 | 0 | 1 | 1 | 4 | 12 | 2 | 4 | 0 | 0 | 23 |
| 10 | Jeremiah Gambrell | g | 6-8 | 2-3 | 3-5 | 0 | 2 | 2 | 0 | 17 | 0 | - 1 | 0 | - 1 | 28 |
| 01 | Mike Pajeaud | | 1-3 | 0-0 | 3-4 | 3 | 4 | 7 | 3 | 5 | 0 | 2 | 0 | - 1 | 18 |
| 03 | Jalen Hawkins | | 3-8 | 0-2 | 1-1 | 0 | 2 | 2 | 1 | 7 | 2 | 3 | 0 | 0 | 23 |
| 04 | Roderick Jones | | 1-4 | 0-1 | 0-1 | 0 | 3 | 3 | 4 | 2 | 0 | 0 | 0 | 0 | 13 |
| 05 | Willie Anderson | | 0-2 | 0-0 | 0-0 | 0 | - 1 | 1 | 4 | 0 | 0 | 2 | 0 | 0 | 10 |
| 09 | Jalyke Gaines-Wyatt | | 0-3 | 0-0 | 3-4 | 0 | 0 | 0 | 2 | 3 | 0 | - 1 | 0 | 0 | 10 |
| 14 | Cameron Butler | | 0-0 | 0-0 | 0-0 | 0 | 2 | 2 | 0 | 0 | 0 | 0 | 0 | 0 | 6 |
| 20 | Trevon Stoutermire | | 0-0 | 0-0 | 0-0 | 1 | 2 | 3 | 3 | 0 | - 1 | - 1 | 2 | - 1 | 16 |
| | Team | | | | | 1 | - 1 | 2 | | | | | | | |
| | Totals | | 20-51 | 3-9 | 16-26 | 7 | 19 | 26 | 27 | 59 | 7 | 16 | 3 | 7 | 200 |
| 3 | FG % 1st Half: 10-27 37.0%
FG % 1st Half: 1-4 25.0%
FT % 1st Half: 1-3 33.3% | 2r | d half: 2 | 0-24 41.
2-5 40.
5-23 65. | 0% Gai | me: | 20-51
3-9
16-26 | 3 | 9.2%
3.3%
1.5% | | | | | | Deadball
lebounds
4 |

3FG % 1st Half: 1-4 FT % 1st Half: 1-3 Arkansas 93 · 1-0

| | | | Total | 3-Ptr | | Rel | boun | ds | | | | | | | |
|----|---|------|------------|----------------------------------|--------|-----|-------------------------|-----|----------------------|----|----|-----|-----|-----|---------------------------|
| ## | Player | | FG-FGA | FG-FGA | FT-FTA | Off | Def | Tot | PF | TP | Α | TO | Blk | Stl | Min |
| 02 | Trevon Brazile | f | 4-5 | 1-2 | 4-4 | 1 | 5 | 6 | 0 | 13 | 0 | - 1 | 0 | 1 | 22 |
| 08 | Chandler Lawson | f | 0-0 | 0-0 | 2-2 | 1 | - 1 | 2 | 0 | 2 | 0 | - 1 | 0 | 1 | 7 |
| 03 | El Ellis | g | 3-6 | 1-4 | 1-2 | 0 | 0 | 0 | 2 | 8 | 4 | 3 | 0 | 1 | 24 |
| 04 | Davonte Davis | g | 2-5 | 1-3 | 0-0 | 2 | 3 | 5 | 3 | 5 | 5 | 0 | 0 | 1 | 24 |
| 12 | Tramon Mark | g | 6-8 | 4-6 | 0-0 | 0 | 1 | 1 | 0 | 16 | 3 | 1 | 0 | 1 | 21 |
| 00 | Khalif Battle | | 5-9 | 3-6 | 8-9 | 1 | 2 | 3 | 3 | 21 | 2 | 3 | 0 | 0 | 19 |
| 05 | Joseph Pinion | | 1-3 | 1-2 | 4-4 | 0 | 1 | 1 | 0 | 7 | 0 | 0 | 1 | 2 | 12 |
| 06 | Layden Blocker | | 0-1 | 0-1 | 0-0 | 0 | 0 | 0 | 5 | 0 | 1 | - 1 | 0 | 1 | 10 |
| 07 | Denijay Harris | | 1-2 | 0-0 | 3-6 | 3 | 4 | 7 | 1 | 5 | 2 | 2 | 0 | 0 | 12 |
| 10 | Baye Fall | | 1-2 | 0-0 | 2-6 | 1 | 3 | 4 | 5 | 4 | 0 | 2 | 2 | 2 | 9 |
| 11 | Jalen Graham | | 4-6 | 0-0 | 0-2 | 2 | 6 | 8 | 0 | 8 | 0 | 0 | 0 | 0 | 14 |
| 15 | Makhi Mitchell | | 0-0 | 0-0 | 0-0 | 0 | 0 | 0 | 1 | 0 | 0 | 0 | 0 | 0 | 4 |
| 21 | Cade Arbogast | | 0-1 | 0-0 | 0-0 | 0 | 0 | 0 | 1 | 0 | 0 | 0 | 0 | 0 | 2 |
| 24 | Jeremiah Davenport | | 1-6 | 1-6 | 0-0 | 2 | 1 | 3 | 1 | 3 | 3 | 0 | - 1 | 0 | 19 |
| 45 | Lawson Blake | | 0-0 | 0-0 | 1-2 | 0 | 1 | 1 | 0 | 1 | 0 | 0 | 0 | 0 | 1 |
| | Team | | | | | 1 | 2 | 3 | | | | 1 | | | |
| | Totals | | 28-54 | 12-30 | 25-37 | 14 | 30 | 44 | 22 | 93 | 20 | 15 | 4 | 10 | 200 |
| | FG % 1st Half: 16-27 59.39
3FG % 1st Half: 6-15 40.09
FT % 1st Half: 8-15 53.39 | 6 2n | d half: 6- | -27 44.4
-15 40.0
-22 77.0 | 0% Gai | me: | 28-54
12-30
25-37 | 4 | 1.9%
0.0%
7.6% | | | | | | Deadball
lebounds
5 |

Officials: Robert Felder,Wil Howard,Olandis Poole Technical fouls: Alcorn-None. Arkansas-TEAM. Attendance: 19200

| Score by periods | 1st | 2nd | Total |
|------------------|-----|-----|-------|
| Alcorn | 22 | 37 | 59 |
| Arkaneae | 46 | 47 | 93 |

Last FG - ALCORN 2nd-00:20, ARK 2nd-01:55. Largest lead - ALCORN None, ARK by 37 2nd-00:50. ALCORN led for 00:00. ARK led for 39:41. Game was tied for 00:19.

Score tied - 0 times. Lead changed - 0 times.









77 86





Deadball Rebounds

Old Dominion 77 · 1-2

| | | | Total | 3-Ptr | | Re | boun | ds . | | | | | | | |
|--|-----------------|---|--------|--------|--------|-----|------|------|----|----|-----------------------------|----|-----|-----|-----|
| ## | Player | | FG-FGA | FG-FGA | FT-FTA | Off | Def | Tot | PF | TP | Α | TO | Blk | Stl | Min |
| 11 | Dani Pounds | f | 2-5 | 0-0 | 0-0 | 3 | 3 | 6 | 5 | 4 | 0 | 1 | 0 | 0 | 21 |
| 00 | Vasean Allette | g | 2-11 | 0-3 | 0-0 | 0 | 4 | 4 | 2 | 4 | 5 | 2 | 0 | 2 | 23 |
| 01 | Jason Wade | g | 0-2 | 0-1 | 0-0 | 2 | 0 | 2 | 3 | 0 | 0 | 0 | 0 | 1 | 18 |
| 02 | Chaunce Jenkins | g | 8-19 | 3-6 | 2-2 | 1 | 6 | 7 | 2 | 21 | 3 | 3 | 0 | 0 | 36 |
| 10 | Tyrone Williams | g | 3-8 | 1-2 | 1-2 | 2 | 3 | 5 | 0 | 8 | 1 | 1 | 0 | 0 | 21 |
| 03 | Imo Essien | | 0-2 | 0-1 | 0-0 | 0 | 0 | 0 | 1 | 0 | 0 | 0 | 0 | 0 | 6 |
| 13 | Devin Ceaser | | 8-12 | 2-3 | 0-0 | 0 | 3 | 3 | 2 | 18 | 1 | 0 | 0 | 0 | 15 |
| 15 | R.J. Blakney | | 5-6 | 3-4 | 1-1 | 0 | 4 | 4 | 2 | 14 | 1 | 0 | 1 | 0 | 22 |
| 21 | Leeroy Odiahi | | 1-1 | 0-0 | 0-0 | 3 | 1 | 4 | 4 | 2 | 0 | 1 | 0 | 0 | 19 |
| 55 | Bryce Baker | | 2-5 | 2-4 | 0-0 | 0 | 1 | 1 | 1 | 6 | 3 | 1 | 0 | 0 | 19 |
| | Team | | | | | 1 | 2 | 3 | | | | 1 | | | |
| | Totals | | 31-71 | 11-24 | 4-5 | 12 | 27 | 39 | 22 | 77 | 14 | 10 | 1 | 3 | 200 |
| FG % 1st Half: 13-34 38.2% 2nd half: 18-37 48.6% Game: 31-71 43.7% Deadt | | | | | | | | | | | Deadball
Rebounds
1,1 | | | | |

Game: 30-59

Game: 8-19 Game: 18-29

Arkansas 86 · 3-0

| | | | Total | 3-Ptr | | Re | boun | ds | | | | | | | |
|----|--------------------|---|--------|--------|--------|-----|------|-----|----|----|----|-----|-----|-----|-----|
| ## | Player | | FG-FGA | FG-FGA | FT-FTA | Off | Def | Tot | PF | TP | Α | TO | Blk | Stl | Min |
| 02 | Trevon Brazile | f | 3-7 | 2-4 | 3-6 | 2 | 2 | 4 | 3 | 11 | 2 | 2 | 4 | 1 | 30 |
| 08 | Chandler Lawson | f | 1-1 | 0-0 | 0-0 | 0 | 2 | 2 | 1 | 2 | 0 | - 1 | 1 | 0 | 7 |
| 03 | El Ellis | g | 7-11 | 1-2 | 2-4 | 0 | 3 | 3 | 0 | 17 | 8 | 0 | 0 | 1 | 34 |
| 04 | Davonte Davis | g | 6-11 | 1-4 | 3-6 | 2 | 3 | 5 | 0 | 16 | 2 | 0 | 0 | 1 | 37 |
| 12 | Tramon Mark | g | 2-7 | 1-3 | 2-2 | 0 | 6 | 6 | 4 | 7 | 1 | 0 | 0 | 0 | 21 |
| 00 | Khalif Battle | | 3-6 | 2-3 | 5-6 | 0 | 2 | 2 | 2 | 13 | 1 | - 1 | 0 | 0 | 20 |
| 06 | Layden Blocker | | 0-2 | 0-1 | 0-0 | 0 | 0 | 0 | 0 | 0 | 0 | 0 | 0 | 0 | 2 |
| 11 | Jalen Graham | | 1-3 | 0-0 | 0-0 | 0 | 0 | 0 | 1 | 2 | 0 | 0 | 0 | 0 | 6 |
| 15 | Makhi Mitchell | | 6-7 | 0-0 | 3-5 | 3 | 7 | 10 | 1 | 15 | 1 | 0 | 1 | 0 | 30 |
| 24 | Jeremiah Davenport | | 1-4 | 1-2 | 0-0 | 0 | 1 | 1 | 0 | 3 | 0 | 0 | 0 | 0 | 13 |
| | Team | | | | | - 1 | 1 | 2 | | | | | | | |
| | Totals | | 30-59 | 8-19 | 18-29 | 8 | 27 | 35 | 12 | 86 | 15 | 4 | 6 | 3 | 200 |
| | | | | | | | | | | | | | | | |

Officials: Owen Short, Chuck Jones, Joe Lindsey Technical fouls: Old Dominion-None. Arkansas-None. Attendance: 19200

| Score by periods | 1st | 2nd | Total |
|------------------|-----|-----|-------|
| Old Dominion | 31 | 46 | 77 |
| Arkansas | 37 | 49 | 86 |

FG % 1st Half: 13-29 44.8% 2nd half: 17-30 56.7%

3FG % 1st Half: 3-9 33.3% 2nd half: 5-10 50.0% FT % 1st Half: 8-14 57.1% 2nd half: 10-15 66.7%

Last FG - ODU 2nd-01:07, ARK 2nd-03:13. Largest lead - ODU by 3 1st-17:43, ARK by 14 1st-06:46. ODU led for 02:31. ARK led for 36:01. Game was tied for 01:28.

 Off
 2nd
 Fast

 T/O
 Chance
 Break
 Bench

 5
 14
 21
 40

 18
 15
 9
 33

Score tied - 1 time. Lead changed - 1 time.





Nov. 10, 2023 • Fayetteville, Ark. • Bud Walton Aren

48 38

Gardner-Webb 68 · 1-1

| | | | Total | 3-Ptr | | Re | boun | ds | | | | | | | |
|----|--|----------|-----------|-----------------------------------|--------|-----|------------------------|-----|----------------------|----|----|-----|-----|-----|---------------------------|
| ## | Player | | FG-FGA | FG-FGA | FT-FTA | Off | Def | Tot | PF | TP | Α | TO | Blk | StI | Min |
| 15 | Cheickna Sissoko | f | 4-7 | 0-0 | 2-2 | 2 | 4 | 6 | 1 | 10 | 1 | 0 | 0 | 1 | 16 |
| 00 | Caleb Robinson | g | 6-16 | 0-2 | 6-8 | 2 | 5 | 7 | 2 | 18 | 0 | - 1 | 0 | 1 | 24 |
| 01 | Julien Soumaoro | g | 5-13 | 3-8 | 2-7 | - 1 | 1 | 2 | 1 | 15 | 3 | 0 | 0 | 2 | 24 |
| 04 | DQ Nicholas | g | 1-9 | 0-2 | 1-3 | 0 | 5 | 5 | 2 | 3 | 3 | - 1 | 0 | 1 | 26 |
| 13 | Lucas Stieber | g | 1-4 | 1-2 | 0-0 | 0 | 4 | 4 | 1 | 3 | 1 | - 1 | 0 | 1 | 24 |
| 02 | Brendan Mykalcio | | 3-8 | 0-1 | 0-0 | - 1 | 2 | 3 | 2 | 6 | 0 | - 1 | 0 | 0 | 14 |
| 03 | Quest Aldridge | | 1-4 | 1-4 | 0-0 | 0 | 2 | 2 | 2 | 3 | 1 | 2 | 0 | 1 | 18 |
| 05 | Ademide Badmus | | 0-1 | 0-0 | 0-0 | - 1 | 0 | - 1 | 4 | 0 | 1 | - 1 | 0 | 1 | 10 |
| 08 | Darryl Simmons II | | 1-6 | 0-3 | 1-1 | 0 | 2 | 2 | 0 | 3 | 1 | - 1 | 0 | 1 | 14 |
| 14 | Shahar Lazar | | 2-2 | 1-1 | 0-0 | 0 | 0 | 0 | 2 | 5 | 3 | 2 | 0 | 0 | 16 |
| 24 | Isaiah Richards | | 1-2 | 0-0 | 0-0 | 0 | 2 | 2 | 2 | 2 | 0 | 0 | 0 | 0 | 14 |
| | Team | | | | | 4 | 2 | 6 | | | | | | | |
| | Totals | | 25-72 | 6-23 | 12-21 | 11 | 29 | 40 | 19 | 68 | 14 | 10 | 0 | 9 | 200 |
| | FG % 1st Half: 13-35
FG % 1st Half: 4-13
FT % 1st Half: 6-11 | 30.8% 2n | d half: 2 | 2-37 32.4
-10 20.4
-10 60.4 | 0% Gai | ne: | 25-72
6-23
12-21 | 2 | 4.7%
6.1%
7.1% | | | | | | Deadball
Rebounds
3 |

Arkansas 86 · 2-0

| | | | Total | 3-Ptr | | Re | boun | ds . | | | | | | | |
|----|--------------------|---|--------|--------|--------|-----|------|------|-----|----|-----|-----|-----|-----|-----|
| ## | Player | | FG-FGA | FG-FGA | FT-FTA | Off | Def | Tot | PF | TP | Α | TO | Blk | Stl | Min |
| 02 | Trevon Brazile | f | 4-4 | 1-1 | 1-2 | 1 | 6 | 7 | 4 | 10 | 0 | 3 | 5 | 0 | 23 |
| 08 | Chandler Lawson | f | 2-2 | 1-1 | 0-0 | - 1 | 2 | 3 | 4 | 5 | 0 | 0 | 0 | 1 | 10 |
| 03 | El Ellis | g | 5-11 | 1-3 | 2-2 | 0 | 6 | 6 | 2 | 13 | 3 | - 1 | 0 | - 1 | 33 |
| 04 | Davonte Davis | g | 2-8 | 0-4 | 0-0 | 0 | 5 | 5 | 2 | 4 | 2 | 0 | 0 | - 1 | 22 |
| 12 | Tramon Mark | g | 6-12 | 0-2 | 2-4 | 0 | 3 | 3 | 2 | 14 | 2 | - 1 | 1 | 0 | 27 |
| 00 | Khalif Battle | | 5-9 | 3-4 | 8-10 | 0 | 4 | 4 | - 1 | 21 | - 1 | 0 | 0 | 0 | 25 |
| 05 | Joseph Pinion | | 2-3 | 0-0 | 1-2 | 0 | 0 | 0 | 0 | 5 | 0 | 0 | 1 | 0 | 8 |
| 07 | Denijay Harris | | 0-0 | 0-0 | 0-2 | 0 | 0 | 0 | 0 | 0 | - 1 | - 1 | 0 | 0 | 2 |
| 10 | Baye Fall | | 0-0 | 0-0 | 0-2 | - 1 | 3 | 4 | 3 | 0 | 0 | 2 | 2 | - 1 | 10 |
| 11 | Jalen Graham | | 2-3 | 0-0 | 0-1 | - 1 | 2 | 3 | 1 | 4 | 0 | 0 | - 1 | 0 | 8 |
| 15 | Makhi Mitchell | | 1-2 | 0-0 | 3-4 | - 1 | 4 | 5 | 1 | 5 | 2 | - 1 | 4 | 0 | 17 |
| 21 | Cade Arbogast | | 0-1 | 0-0 | 0-0 | 0 | 0 | 0 | 0 | 0 | 0 | 0 | 0 | 0 | 2 |
| 24 | Jeremiah Davenport | | 1-5 | 1-3 | 2-2 | - 1 | 2 | 3 | 0 | 5 | 0 | - 1 | 1 | 0 | 12 |
| 45 | Lawson Blake | | 0-0 | 0-0 | 0-0 | 0 | 0 | 0 | 0 | 0 | 0 | 0 | 0 | 0 | 1 |
| | Team | | | | | - 1 | 2 | 3 | | | | | | | |
| | Totals | | 30-60 | 7-18 | 19-31 | 7 | 39 | 46 | 20 | 86 | 11 | 10 | 15 | 4 | 200 |
| | | | | | | | | | | | | | | | |

FG % 1st Half: 16-31 51.6% 3FG % 1st Half: 4-9 44.4% 2nd half: 3-9 33.3% FT % 1st Half: 12-18 66.7% 2nd half: 7-13 53.8%

2nd half: 14-29 48.3%

Officials: Matt Jarman, Chris Ford, Todd Austin Technical fouls: Gardner-Webb-None. Arkansas-Makhi Mitchell. Attendance: 19200

| Score by periods | 1st | 2nd | Total |
|------------------|-----|-----|-------|
| Gardner-Webb | 36 | 32 | 68 |
| Arkanaaa | 18 | 38 | 98 |

Last FG - GW 2nd-01:30, ARK 2nd-04:30. Largest lead - GW by 8 1st-16:25, ARK by 26 2nd-04:30. GW led for 09:55. ARK led for 27:24. Game was tied for 02:41.

Score tied - 6 times. Lead changed - 7 times.

والمراس

78 UNC Greensboro #14/14 ARKANSAS 38

40 24 48

78 72



UNC Greensboro 78 · 2-1

| | | | Total | 3-Ptr | 1 1 1 | | | | | | | | | | |
|----|--|----|------------|-----------------------------------|--------|-----|------------------------|-----|----------------------|----|-----|-----|-----|-----|--------------------------|
| ## | Player | | FG-FGA | FG-FGA | FT-FTA | Off | Def | Tot | PF | TP | Α | TO | Blk | StI | Min |
| 02 | Mikeal Brown-Jones | f | 6-8 | 1-1 | 4-6 | 0 | 2 | 2 | 2 | 17 | 1 | 1 | 0 | 0 | 28 |
| 12 | Donovan Atwell | f | 1-7 | 1-6 | 0-0 | 1 | 0 | - 1 | 4 | 3 | - 1 | 0 | 0 | 1 | 32 |
| 22 | Jalen Breath | f | 3-4 | 0-0 | 0-1 | 1 | 4 | 5 | 4 | 6 | 2 | 1 | 0 | 0 | 14 |
| 00 | Keyshaun Langley | g | 6-11 | 5-8 | 6-6 | - 1 | 2 | 3 | 1 | 23 | 5 | - 1 | 0 | 4 | 29 |
| 03 | Kobe Langley | g | 1-6 | 0-3 | 0-2 | 0 | 4 | 4 | 3 | 2 | 4 | 1 | 1 | 2 | 24 |
| 04 | Mason So | | 0-0 | 0-0 | 0-0 | 0 | 0 | 0 | 0 | 0 | 0 | 0 | 0 | 0 | 1 |
| 20 | Joryam Saizonou | | 3-8 | 1-2 | 5-6 | 0 | 5 | 5 | 0 | 12 | - 1 | 4 | 0 | 0 | 26 |
| 24 | Tim Ceaser | | 3-5 | 1-3 | 0-0 | 0 | 4 | 4 | 4 | 7 | 0 | 0 | 0 | 0 | 18 |
| 34 | Domas Kauzonas | | 2-2 | 0-0 | 0-0 | 1 | 1 | 2 | 0 | 4 | 1 | 0 | 0 | 0 | 9 |
| 35 | Akrum Ahemed | | 1-3 | 0-1 | 2-2 | 0 | 2 | 2 | 4 | 4 | 0 | 2 | 0 | 1 | 19 |
| | Team | | | | | 1 | 3 | 4 | | | | | | | |
| | Totals | | 26-54 | 9-24 | 17-23 | 5 | 27 | 32 | 22 | 78 | 15 | 10 | 1 | 8 | 200 |
| 3 | FG % 1st Half: 13-28 46.4%
FG % 1st Half: 6-15 40.0%
FT % 1st Half: 6-6 100.0% | 2r | nd half: 3 | 3-26 50.0
3-9 33.0
-17 64.1 | 3% Gai | ne: | 26-54
9-24
17-23 | 3 | 8.1%
7.5%
3.9% | | | | | | Deadball
ebounds
4 |

Arkansas 72 · 3-1

| | | lotal | 3-Ptr | | Rebounds | | | | | | | | | |
|----|--------------------|--------|--------|--------|----------|-----|-----|----|----|-----|----|-----|-----|-----|
| ## | Player | FG-FGA | FG-FGA | FT-FTA | Off | Def | Tot | PF | TP | Α | TO | Blk | Stl | Min |
| 02 | Trevon Brazile | f 3-6 | 1-4 | 2-2 | 2 | 7 | 9 | 3 | 9 | 0 | 2 | 2 | 1 | 29 |
| 03 | El Ellis | 5-10 | 2-5 | 7-8 | 2 | 2 | 4 | 4 | 19 | 0 | 4 | 0 | 0 | 30 |
| 04 | Davonte Davis | 4-11 | 0-4 | 2-2 | 2 | 4 | 6 | 1 | 10 | 3 | 0 | 0 | 0 | 40 |
| 12 | Tramon Mark | 9-15 | 0-2 | 3-5 | 0 | 2 | 2 | 3 | 21 | - 1 | 2 | 0 | 3 | 38 |
| 24 | Jeremiah Davenport | 9 0-1 | 0-1 | 0-0 | 0 | 0 | 0 | 1 | 0 | 0 | 0 | 2 | 0 | 6 |
| 00 | Khalif Battle | 2-10 | 1-6 | 6-8 | 0 | 6 | 6 | 3 | 11 | 2 | 2 | 0 | 0 | 34 |
| 05 | Joseph Pinion | 0-1 | 0-1 | 0-0 | 0 | 0 | 0 | 0 | 0 | 0 | 0 | 0 | 0 | 3 |
| 06 | Layden Blocker | 0-0 | 0-0 | 0-0 | 0 | 0 | 0 | 0 | 0 | 0 | 0 | 0 | 0 | 2 |
| 08 | Chandler Lawson | 0-0 | 0-0 | 0-0 | 0 | 1 | - 1 | 3 | 0 | 0 | 1 | 1 | 0 | 10 |
| 15 | Makhi Mitchell | 1-1 | 0-0 | 0-0 | 0 | 0 | 0 | 4 | 2 | - 1 | 2 | 1 | 0 | 8 |
| | Team | | | | 0 | 2 | 2 | | | | | | | |
| | Totals | 24-55 | 4-23 | 20-25 | 6 | 24 | 30 | 22 | 72 | 7 | 13 | 6 | 4 | 200 |
| | | | | | | | | | | | | | | |

23.1%

Game: 24-55

Game: 4-23 17.4% Game: 20-25 80.0%

Officials: Erroll Lewis,Rob Rorke,Anthony Jordan Technical fouls: UNC Greensboro-None. Arkansas-None. Attendance: 19200

FG % 1st Half: 10-27 37.0% 2nd half: 14-28 50.0%

3FG % 1st Half: 1-10 10.0% 2nd half: 3-13 23.1% FT % 1st Half: 3-4 75.0% 2nd half: 17-21 81.0%

| Score by periods | 1st | 2nd | Total |
|------------------|-----|-----|-------|
| UNC Greensboro | 38 | 40 | 78 |
| Arkanaaa | 24 | 48 | 72 |

Last FG - UNCG 2nd-02:59. ARK 2nd-00:25. Largest lead - UNCG by 15 2nd-18:11, ARK by 2 1st-19:42. UNCG led for 35:35. ARK led for 01:26. Game was tied for 02:59.

Deadball Rebounds 3,1

Score tied - 2 times. Lead changed - 1 time.





34.8%

74 | Stantord #20/RV ARKANSAS

20 39 7 8 74 22 37 7 11 77



Game: 26-65 40.0%

37 42

Stanford 74 · 3-2

| | | | Total | 3-Ptr | | | | | | | | | | | |
|----|-------------------|---|--------|--------|--------|-----|-----|-----|----|----|-----|-----|-----|-----|-----|
| ## | Player | | FG-FGA | FG-FGA | FT-FTA | Off | Def | Tot | PF | TP | Α | TO | Blk | Stl | Min |
| 14 | Spencer Jones | f | 10-20 | 5-10 | 2-6 | 2 | 6 | 8 | 4 | 27 | 1 | 2 | 0 | 0 | 42 |
| 42 | Maxime Raynaud | f | 3-8 | 0-2 | 2-2 | 5 | 5 | 10 | 1 | 8 | 2 | 5 | 0 | 0 | 39 |
| 01 | Jared Bynum | g | 5-16 | 1-5 | 2-3 | - 1 | 4 | 5 | 3 | 13 | 8 | 3 | 0 | 0 | 42 |
| 02 | Andrej Stojakovic | g | 3-6 | 0-1 | 1-2 | - 1 | 5 | 6 | 3 | 7 | - 1 | - 1 | 0 | 2 | 30 |
| 13 | Michael Jones | g | 1-5 | 1-5 | 2-4 | 0 | 3 | 3 | 5 | 5 | 1 | 0 | 0 | 1 | 36 |
| 10 | Max Murrell | | 0-0 | 0-0 | 0-0 | 0 | 0 | 0 | 0 | 0 | - 1 | 0 | 0 | 0 | 4 |
| 15 | Benny Gealer | | 1-4 | 1-4 | 0-0 | 0 | 2 | 2 | 1 | 3 | 1 | 2 | 0 | 0 | 11 |
| 22 | James Keefe | | 1-1 | 0-0 | 2-4 | - 1 | 3 | 4 | 1 | 4 | 0 | 0 | 0 | 0 | 18 |
| 23 | Brandon Angel | | 2-5 | 1-3 | 2-3 | 0 | 4 | 4 | 5 | 7 | - 1 | 6 | 0 | 1 | 28 |
| | Team | | | | | 2 | 2 | 4 | | | | | | | |
| | Totals | | 26-65 | 9-30 | 13-24 | 12 | 34 | 46 | 23 | 74 | 16 | 19 | 0 | 4 | 250 |

2nd half: 14-28 50.0% OT: 4-14 28.6% 3FG % 1st Half: 3-11 FT % 1st Half: 1-3 27.3% 33.3% Game: 9-30 Game: 13-24

Arkansas 77 · 4-1

FG % 1st Half: 8-23

| | | Total | 3-Ptr | | | | | | | | | | | |
|----|--------------------|--------|--------|--------|-----|-----|-----|-----|----|---|-----|-----|-----|-----|
| ## | Player | FG-FGA | FG-FGA | FT-FTA | Off | Def | Tot | PF | TP | Α | TO | Blk | Stl | Min |
| 02 | Trevon Brazile | 3-12 | 2-5 | 6-6 | 8 | 9 | 17 | 2 | 14 | 2 | 2 | 0 | 2 | 45 |
| 15 | Makhi Mitchell | 3-7 | 0-0 | 0-0 | 2 | - 1 | 3 | 0 | 6 | 0 | - 1 | 0 | 1 | 17 |
| 04 | Davonte Davis | 3-14 | 1-4 | 3-6 | 0 | 6 | 6 | 4 | 10 | 3 | 5 | 0 | 1 | 45 |
| 12 | Tramon Mark | 6-15 | 1-4 | 12-15 | 0 | 1 | 1 | 4 | 25 | 1 | 1 | 0 | 1 | 41 |
| 24 | Jeremiah Davenport | 0-1 | 0-1 | 0-0 | 0 | 0 | 0 | - 1 | 0 | 0 | 1 | 0 | 0 | 10 |
| 00 | Khalif Battle | 2-11 | 1-4 | 4-4 | 0 | 1 | 1 | 5 | 9 | 0 | 1 | 0 | 1 | 31 |
| 03 | El Ellis | 0-4 | 0-1 | 0-0 | 0 | 0 | 0 | - 1 | 0 | 0 | 1 | 0 | 0 | 6 |
| 05 | Joseph Pinion | 0-0 | 0-0 | 0-0 | 0 | 1 | 1 | 1 | 0 | 0 | 0 | 0 | 0 | 3 |
| 06 | Layden Blocker | 2-5 | 0-0 | 0-0 | 2 | 0 | 2 | - 1 | 4 | 0 | 0 | 0 | 3 | 16 |
| 08 | Chandler Lawson | 4-7 | 0-0 | 1-2 | 5 | 8 | 13 | 4 | 9 | 0 | 0 | 5 | 0 | 36 |
| | Team | | | | 4 | 4 | 8 | | | | 1 | | | |
| | Totals | 23-76 | 5-19 | 26-33 | 21 | 31 | 52 | 23 | 77 | 6 | 13 | 5 | 9 | 250 |
| | | | | | | | | | | | | | | |

FG % 1st Half: 8-30 26.7% 2nd half: 10-32 31.3% 3FG % 1st Half: 1-8 12.5% 2nd half: 3-8 37.5% FT % 1st Half: 5-6 83.3% 2nd half: 14-19 73.7% OT: 5-14 OT: 1-3 OT: 7-8 35.7% 33.3% 87.5% Game: 23-76 Game: 5-19 Game: 26-33 78.8%

Officials: Owen Shortt.Jeb Hartness.Tony Padilla

Technical fouls: Stanford-Brandon Angel. Arkansas-Trevon Brazile.

Attendance: 820

| Score by periods | 1st | 2nd | ОТ | OT2 | Total |] | In | Off |
|------------------|-----|-----|----|-----|-------|-------------|----------|----------|
| Stanford | 20 | 39 | 7 | 8 | 74 | Points | Paint | T/O |
| Arkansas | 22 | 37 | 7 | 11 | 77 | STAN
ARK | 30
32 | 10
16 |

Last FG - STAN OT2-00:45, ARK OT2-00:19. Largest lead - STAN by 9 2nd-15:25, ARK by 4 OT-03:45 STAN led for 26:13. ARK led for 14:25. Game was tied for tied for 09:22



72 #20/RV ARKANSAS #14/14 North Carolina

38 34 35 52









Arkansas 72 · 4-3

GAME 7

| | | · IOIAI | . 5-1 11 | | . 110 | DOUII | uo . | | | | | | | |
|----|--------------------|---------|----------|--------|-------|-------|------|----|----|-----|-----|-----|-----|-----|
| ## | Player | FG-FGA | FG-FGA | FT-FTA | Off | Def | Tot | PF | TP | Α | TO | Blk | Stl | Min |
| 02 | Trevon Brazile f | 0-4 | 0-1 | 0-0 | 0 | 2 | 2 | 3 | 0 | 1 | 3 | 2 | 0 | 21 |
| 15 | Makhi Mitchell f | 2-5 | 0-0 | 1-1 | 0 | 1 | 1 | 5 | 5 | 0 | - 1 | 0 | 0 | 11 |
| 04 | Davonte Davis | 0-0 | 0-0 | 0-0 | 0 | 1 | 1 | 3 | 0 | 0 | - 1 | 0 | 0 | 23 |
| 06 | Layden Blocker | 3-6 | 0-0 | 5-6 | 2 | 0 | 2 | 2 | 11 | 1 | - 1 | 1 | 3 | 28 |
| 12 | Tramon Mark | 13-17 | 4-6 | 4-7 | 0 | 5 | 5 | 3 | 34 | 0 | 1 | 1 | 0 | 33 |
| 00 | Khalif Battle | 3-7 | 0-3 | 3-3 | 0 | 4 | 4 | 4 | 9 | - 1 | - 1 | 0 | 0 | 18 |
| 03 | El Ellis | 0-3 | 0-1 | 0-0 | 0 | 2 | 2 | 0 | 0 | 0 | 0 | 1 | 0 | 17 |
| 05 | Joseph Pinion | 0-0 | 0-0 | 0-0 | 0 | 0 | 0 | 1 | 0 | 0 | 0 | 0 | 0 | 2 |
| 07 | Denijay Harris | 0-0 | 0-0 | 0-0 | 0 | 0 | 0 | 0 | 0 | 0 | 0 | 0 | 0 | 0+ |
| 08 | Chandler Lawson | 2-5 | 0-1 | 0-1 | 1 | 2 | 3 | 3 | 4 | 2 | - 1 | 0 | 0 | 19 |
| 10 | Baye Fall | 0-0 | 0-0 | 0-0 | 0 | 1 | 1 | 0 | 0 | 0 | 0 | 1 | 0 | 3 |
| 24 | Jeremiah Davenport | 3-8 | 1-5 | 2-2 | 0 | 1 | 1 | 3 | 9 | 1 | 2 | 0 | 1 | 25 |
| | Team | | | | 3 | 2 | 5 | | | | 1 | | | |
| | Totals | 26-55 | 5-17 | 15-20 | 6 | 21 | 27 | 27 | 72 | 6 | 12 | 6 | 4 | 200 |

FG % 1st Half: 14-26 53.8% 2nd half: 12-29 41.4% FG % 1st Half: 2-7 28.6% 2nd half: 3-10 30.0% FT % 1st Half: 8-10 80.0% 2nd half: 7-10 70.0% Game: 26-55 47.3% Deadball Rebounds 3FG % 1st Half: 2-7 28.6% FT % 1st Half: 8-10 80.0% Game: 29.4% Game: 15-20

North Carolina 87 · 5-1

| | | Total | 3-Ptr | 1 1 1 | | | | | | | | | | |
|----|------------------|--------|--------|--------|-----|-----|-----|----|----|----|-----|-----|-----|-----|
| ## | Player | FG-FGA | FG-FGA | FT-FTA | Off | Def | Tot | PF | TP | Α | TO | Blk | Stl | Min |
| 05 | Armando Bacot | 3-9 | 0-0 | 3-3 | 1 | 3 | 4 | 3 | 9 | 0 | - 1 | 0 | 0 | 28 |
| 24 | Jae'Lyn Withers | 2-5 | 0-1 | 1-2 | 2 | 3 | 5 | 3 | 5 | 0 | 0 | 0 | 0 | 16 |
| 55 | Harrison Ingram | 5-10 | 0-2 | 3-5 | 2 | 8 | 10 | 3 | 13 | 6 | 2 | 0 | 2 | 40 |
| 02 | Elliot Cadeau | 2-4 | 1-1 | 2-4 | 1 | 1 | 2 | 5 | 7 | 3 | - 1 | 0 | 0 | 26 |
| 04 | RJ Davis | 9-18 | 2-5 | 10-10 | 0 | 2 | 2 | 3 | 30 | 2 | 1 | 0 | 1 | 35 |
| 07 | Seth Trimble | 4-5 | 2-2 | 2-4 | 1 | 3 | 4 | 4 | 12 | 0 | - 1 | 0 | 0 | 25 |
| 08 | Paxson Wojcik | 2-5 | 1-3 | 0-0 | 0 | 0 | 0 | 2 | 5 | 0 | 2 | 0 | 0 | 19 |
| 13 | Jalen Washington | 1-1 | 0-0 | 4-7 | 2 | 3 | 5 | 1 | 6 | 0 | - 1 | 0 | 0 | 11 |
| | Team | | | | 4 | 2 | 6 | | | | 1 | | | |
| | Totals | 28-57 | 6-14 | 25-35 | 13 | 25 | 38 | 24 | 87 | 11 | 10 | 0 | 3 | 200 |

Game: 28-57

Game: 6-14 Game: 25-35

Officials: Owen Shortt, Marquis Pettigrew, Jeb Hartness Technical fouls: Arkansas-None. North Carolina-None. Attendance: 1456

| Score by periods | 1st | 2nd | Total |
|------------------|-----|-----|-------|
| Arkansas | 38 | 34 | 72 |
| North Carolina | 35 | 52 | 87 |

FG % 1st Half: 11-28 39.3% 2nd half: 17-29 58.6%

3FG % 1st Half: 2-7 28.6% 2nd half: 4-7 57.1% FT % 1st Half: 11-18 61.1% 2nd half: 14-17 82.4%

Last FG - ARK 2nd-01:12, UNC 2nd-00:30. Largest lead - ARK by 3 1st-00:58, UNC by 15 2nd-01:26. ARK led for 04:09. UNC led for 33:44. Game was tied for 02:07.

Deadball Rebounds

Score tied - 7 times. Lead changed - 7 times.





79 #20/RV ARKANSAS #RV/RV Mamphie #RV/RV Memphis

42 42

Nov. 23, 2023 • Paradise Island, Bahamas • Imperial Ar

Arkansas 79 · 4-2

| | | | Total | 3-Ptr | | | | | | | | | | | |
|---|-----------------|---|--------|--------|--------|-----|-----|-----|----|----|---|----|-----|-----|-----|
| ## | Player | | FG-FGA | FG-FGA | FT-FTA | Off | Def | Tot | PF | TP | Α | TO | Blk | Stl | Min |
| 02 | Trevon Brazile | f | 5-10 | 1-3 | 2-2 | 7 | 3 | 10 | 4 | 13 | 1 | 3 | 0 | 2 | 39 |
| 15 | Makhi Mitchell | f | 2-2 | 0-0 | 0-1 | 0 | 2 | 2 | 4 | 4 | 1 | 2 | 2 | 0 | 17 |
| 04 | Davonte Davis | g | 5-14 | 3-7 | 2-2 | 0 | 3 | 3 | 3 | 15 | 1 | 3 | 0 | 0 | 38 |
| 06 | Layden Blocker | g | 3-5 | 0-0 | 3-4 | 3 | 0 | 3 | 4 | 9 | 1 | 0 | 0 | 0 | 27 |
| 12 | Tramon Mark | g | 4-9 | 0-2 | 4-5 | 0 | 1 | 1 | 3 | 12 | 0 | 1 | 0 | 1 | 26 |
| 00 | Khalif Battle | | 5-8 | 3-4 | 8-11 | 0 | 2 | 2 | 5 | 21 | 0 | 4 | 0 | 1 | 30 |
| 03 | El Ellis | | 0-3 | 0-2 | 0-0 | 0 | 1 | 1 | 0 | 0 | 3 | 2 | 0 | 0 | 13 |
| 05 | Joseph Pinion | | 0-0 | 0-0 | 0-0 | 0 | 0 | 0 | 0 | 0 | 0 | 0 | 0 | 0 | 0+ |
| 08 | Chandler Lawson | | 2-4 | 0-0 | 1-2 | 1 | 2 | 3 | 2 | 5 | 0 | 0 | 0 | 0 | 10 |
| | Team | | | | | 2 | 6 | 8 | | | | 3 | | | |
| | Totals | | 26-55 | 7-18 | 20-27 | 13 | 20 | 33 | 25 | 79 | 7 | 18 | 2 | 4 | 200 |
| FG % 1st Half: 11-26 42.3% 2nd half: 15-29 51.7% Game: 26-55 47.3% Deadball | | | | | | | | | | | | | | | |

Memphis 84 · 5-0

| | | | Total | 3-Ptr | | Re | boun | ds | | | | | | | |
|----|---|----|------------|------------------------------|--------|-----|------------------------|-----|----------------------|----|----|----|-----|-----|-----------------------------|
| ## | Player | | FG-FGA | FG-FGA | FT-FTA | Off | Def | Tot | PF | TP | Α | TO | Blk | StI | Min |
| 03 | Jordan Brown | f | 2-2 | 0-0 | 1-2 | 0 | 0 | 0 | 2 | 5 | 0 | 3 | 0 | 0 | 12 |
| 08 | David Jones | f | 10-14 | 4-8 | 12-14 | 1 | 3 | 4 | 1 | 36 | 2 | 2 | 0 | 5 | 33 |
| 09 | Caleb Mills | g | 1-5 | 1-1 | 1-2 | 0 | 3 | 3 | 5 | 4 | 1 | 0 | 0 | 0 | 22 |
| 10 | Jaykwon Walton | g | 4-8 | 1-4 | 2-3 | 2 | 1 | 3 | 1 | 11 | 2 | 3 | 1 | 1 | 27 |
| 11 | Jahvon Quinerly | g | 0-6 | 0-5 | 6-6 | 0 | 1 | 1 | 2 | 6 | 4 | 0 | 0 | 0 | 27 |
| 01 | Jayhlon Young | | 1-2 | 0-0 | 2-3 | 0 | 0 | 0 | 1 | 4 | 3 | 0 | 0 | 1 | 19 |
| 02 | Nick Jourdain | | 5-5 | 2-2 | 0-0 | 2 | 1 | 3 | 2 | 12 | 0 | 1 | 2 | 0 | 20 |
| 04 | Ashton Hardaway | | 1-1 | 0-0 | 0-0 | 0 | 1 | 1 | 3 | 2 | 1 | 1 | 1 | 1 | 10 |
| 05 | Carl Cherenfant | | 0-1 | 0-1 | 0-0 | 0 | 1 | 1 | 0 | 0 | 0 | 1 | 0 | 1 | 2 |
| 23 | Malcolm Dandridge | | 1-5 | 0-0 | 0-0 | 0 | 1 | 1 | 2 | 2 | 1 | 1 | 3 | 1 | 13 |
| 25 | Jayden Hardaway | | 1-4 | 0-3 | 0-0 | 0 | 0 | 0 | 1 | 2 | 0 | 1 | 0 | 0 | 15 |
| | Team | | | | | 4 | 3 | 7 | | | | | | | |
| | Totals | | 26-53 | 8-24 | 24-30 | 9 | 15 | 24 | 20 | 84 | 14 | 13 | 7 | 10 | 200 |
| 3 | FG % 1st Half: 15-32 46.9%
FG % 1st Half: 5-15 33.3%
FT % 1st Half: 7-9 77.8% | 2r | nd half: 3 | -21 52.
-9 33.
-21 81. | 3% Gai | ne: | 26-53
8-24
24-30 | 3 | 9.1%
3.3%
0.0% | | | | | | Deadball
lebounds
4,1 |

Officials: Marquis Pettigrew, Mike Roberts, Gary Maxwell Technical fouls: Arkansas-Layden Blocker; Trevon Brazile; Davonte Davis. Memphis-None. Attendance: 982

| Score by periods | 1st | 2nd | Total |
|------------------|-----|-----|-------|
| Arkansas | 37 | 42 | 79 |
| Momphia | 12 | 12 | 9/1 |

Off T/O 10 27 Chance Break 16 4 10 15 ARK MEM

Last FG - ARK OT-01:53, MEM OT-02:25. Largest lead - ARK by 5 1st-05:20, MEM by 10 2nd-04:54. ARK led for 06:31. MEM led for 35:00. Game was tied for 03:29.

75 #7/7 Duke #RV/RV ARKANSAS **GAME 8**





32 43 75 33 47 80 Nov. 29, 2023 • Fayetteville, Ark. • Bud Walton Arena





Duke 75 · 5-2

| | | | lotai | 3-Ptr | | . He | boun | as . | | | | | | | |
|----|----------------------------|----|------------|----------|--------|------|-------|------|------|----|----|-----|-----|-----|---------|
| ## | Player | | FG-FGA | FG-FGA | FT-FTA | Off | Def | Tot | PF | TP | Α | TO | Blk | Stl | Min |
| 25 | Mark Mitchell | f | 2-8 | 0-3 | 2-2 | 2 | 1 | 3 | 2 | 6 | 0 | 1 | 0 | 0 | 19 |
| 30 | Kyle Filipowski | С | 9-20 | 1-5 | 7-8 | 4 | 6 | 10 | 3 | 26 | 1 | 3 | 1 | 2 | 32 |
| 00 | Jared McCain | g | 1-7 | 1-3 | 2-4 | 3 | 7 | 10 | 2 | 5 | 2 | 0 | 0 | 2 | 32 |
| 03 | Jeremy Roach | g | 7-13 | 1-1 | 7-9 | 0 | 2 | 2 | 5 | 22 | 2 | 0 | 0 | 1 | 38 |
| 05 | Tyrese Proctor | g | 3-12 | 1-6 | 0-0 | 1 | 2 | 3 | 4 | 7 | 4 | - 1 | 0 | 2 | 32 |
| 01 | Caleb Foster | | 0-5 | 0-2 | 2-4 | 0 | 0 | 0 | 3 | 2 | 1 | - 1 | 0 | 0 | 18 |
| 02 | Jaylen Blakes | | 0-0 | 0-0 | 0-0 | 0 | 0 | 0 | 0 | 0 | 0 | 0 | 0 | 0 | 2 |
| 12 | TJ Power | | 2-2 | 2-2 | 0-0 | 0 | 1 | 1 | 1 | 6 | 0 | 0 | 0 | 0 | 14 |
| 13 | Sean Stewart | | 0-0 | 0-0 | 0-2 | 0 | 0 | 0 | 0 | 0 | 0 | 0 | 0 | 0 | 3 |
| 15 | Ryan Young | | 0-0 | 0-0 | 1-2 | 0 | 1 | 1 | 4 | 1 | 0 | - 1 | 2 | 0 | 9 |
| 21 | Christian Reeves | | 0-0 | 0-0 | 0-0 | 0 | 0 | 0 | 0 | 0 | 0 | 0 | 0 | 0 | 1 |
| | Team | | | | | 1 | 3 | 4 | | | | - 1 | | | |
| | Totals | | 24-67 | 6-22 | 21-31 | 11 | 23 | 34 | 24 | 75 | 10 | 8 | 3 | 7 | 200 |
| | FG % 1st Half: 10-29 34.5% | 2n | d half: 14 | -38 36.8 | 3% Gar | me: | 24-67 | 3 | 5.8% | | | | | | Deadbal |

FG % 1st Half: 10-29 3FG % 1st Half: 4-12 FT % 1st Half: 8-13 Game: 24-67 Game: 6-22 Game: 21-31 2nd half: 2-10 20.0% 2nd half: 13-18 72.2%

Arkansas 80 · 5-3

| | | · IOIAI | . อ-คแ | | . ne | Douil | us . | | | | | | | |
|----|----------------------|---------|--------|--------|------|-------|------|----|----|-----|----|-----|-----|-----|
| ## | Player | FG-FGA | FG-FGA | FT-FTA | Off | Def | Tot | PF | TP | Α | TO | Blk | Stl | Min |
| 02 | Trevon Brazile f | 6-9 | 4-7 | 3-6 | 0 | 11 | 11 | 3 | 19 | 0 | 2 | 2 | 0 | 37 |
| 08 | Chandler Lawson f | 3-8 | 0-0 | 1-2 | 3 | 5 | 8 | 4 | 7 | - 1 | 1 | 6 | 1 | 29 |
| 03 | El Ellis g | 3-9 | 0-2 | 3-4 | 0 | 3 | 3 | 1 | 9 | 6 | 0 | 1 | 0 | 31 |
| 04 | Davonte Davis g | 1-3 | 0-1 | 1-2 | 1 | 2 | 3 | 0 | 3 | 2 | 2 | 0 | 1 | 22 |
| 24 | Jeremiah Davenport g | 2-4 | 2-4 | 0-0 | 0 | 0 | 0 | 0 | 6 | 1 | 0 | 1 | 0 | 15 |
| 00 | Khalif Battle | 5-13 | 3-8 | 8-11 | 0 | 5 | 5 | 4 | 21 | 5 | 2 | 0 | 0 | 31 |
| 06 | Layden Blocker | 3-3 | 0-0 | 3-5 | 0 | 3 | 3 | 3 | 9 | 1 | 4 | 0 | 2 | 22 |
| 10 | Baye Fall | 0-0 | 0-0 | 0-0 | 1 | 0 | 1 | 0 | 0 | 0 | 0 | 0 | 0 | - 1 |
| 11 | Jalen Graham | 0-1 | 0-0 | 0-0 | 0 | 0 | 0 | 2 | 0 | 0 | 0 | 0 | 1 | 2 |
| 15 | Makhi Mitchell | 3-3 | 0-0 | 0-0 | 0 | 3 | 3 | 4 | 6 | 1 | 0 | 0 | 1 | 10 |
| | Team | | | | 0 | 3 | 3 | | | | 1 | | | |
| | Totals | 26-53 | 9-22 | 19-30 | 5 | 35 | 40 | 21 | 80 | 17 | 12 | 10 | 6 | 200 |
| | | | | | | | | | | | | | | |

3FG % 1st Half: 5-14 35.7% 2nd half: 4-8 FT % 1st Half: 4-8 50.0% 2nd half: 15-22 50.0% 68.2% Game: Game: 9-22 19-30

Officials: Steven Anderson, Doug Shows, Terry Oglesby Technical fouls: Duke-None. Arkansas-None. Attendance: 20344

| Score by periods | 1st | 2nd | Total |
|------------------|-----|-----|-------|
| Duke | 32 | 43 | 75 |
| Arkansas | 33 | 47 | 80 |

Last FG - DU 2nd-00:27, ARK 2nd-02:16. Largest lead - DU by 3 1st-09:21, ARK by 14 2nd-08:55. DU led for 07:42. ARK led for 25:20. Game was tied for 06:58.





Furman #RV/-- ARKANSAS

35 48 40 57

Dec. 4, 2023 • Fayetteville, Ark. • Bud Walton Arena

9 97

GAME 10

Deadball Rebounds

RV/-- ARKANSAS #19/22 Oklahoma 25 45 37 42

Dec. 9, 2023 • Tulsa, Okla. • BOK Center

Rebounds

1 0 0 0-0

TP

20

13

4 2 1 2 14 11 1 2 2 0

0

33 22 25

> In Pain 26 36 Off T/O 16 13

6

0

0

0 0

0 0 0 0 0+

79 11 15 0

73

83

15

10 200

A TO Blk Stl

0 0

0 0 1

0

Min

34

27 34 22

16

25

0+

6 200

79

Furman 83 · 4-5

| | | | Total | 3-Ptr | | Re | boun | ds | | | | | | | |
|----|---------------|---|--------|--------|--------|-----|------|-----|----|----|-----|----|-----|-----|-----|
| ## | Player | | FG-FGA | FG-FGA | FT-FTA | Off | Def | Tot | PF | TP | Α | TO | Blk | StI | Min |
| 13 | Garrett Hien | f | 4-9 | 1-3 | 1-2 | - 1 | 4 | 5 | 4 | 10 | - 1 | 0 | 0 | 1 | 30 |
| 15 | Tyrese Hughey | f | 2-2 | 1-1 | 0-0 | - 1 | 1 | 2 | 4 | 5 | 2 | 0 | 0 | 0 | 14 |
| 24 | Alex Williams | f | 7-15 | 5-9 | 1-1 | 1 | 3 | 4 | 2 | 20 | - 1 | 2 | 0 | 1 | 30 |
| 00 | PJay Smith | g | 1-6 | 1-3 | 0-0 | 0 | 1 | - 1 | 1 | 3 | 3 | 1 | 0 | 0 | 19 |
| 01 | JP Pegues | g | 4-14 | 3-9 | 10-10 | 0 | 2 | 2 | 3 | 21 | 6 | 3 | 0 | 1 | 36 |
| 04 | Ben VanderWal | | 2-5 | 0-2 | 2-4 | 1 | 0 | - 1 | 0 | 6 | 0 | 0 | 0 | 0 | 11 |
| 11 | Carter Whitt | | 6-16 | 1-4 | 1-2 | 0 | 4 | 4 | 3 | 14 | 2 | 1 | 0 | 3 | 29 |
| 12 | Davis Molnar | | 2-4 | 0-1 | 0-1 | 4 | 2 | 6 | 1 | 4 | 0 | 2 | - 1 | 1 | 23 |
| 21 | Cooper Bowser | | 0-2 | 0-0 | 0-0 | 2 | 1 | 3 | 2 | 0 | 0 | 2 | 0 | 0 | 8 |
| | Team | | | | | 5 | 2 | 7 | | | | | | | |
| | Totals | | 28-73 | 12-32 | 15-20 | 15 | 20 | 35 | 20 | 83 | 15 | 11 | 1 | 7 | 200 |

FG % 1st Half: 13-36 36.1% 3FG % 1st Half: 8-18 44.4% FT % 1st Half: 1-1 100.0% 2nd half: 15-37 40.5% 2nd half: 4-14 28.6% 2nd half: 14-19 73.7% Game: 28-73 38.4% 37.5% Game: 12-32 Game: 15-20 75.0%

Oklahoma 79 · 9-0

Player

10 Sam Godwin 14 Jalon Moore 02 Javian McCollum

Otega Oweh Milos Uzan

Le'Tre Darthard

John Hugley IV Kaden Cooper

Rivaldo Soares

Reid Lovelace

FG % 1st Half: 14-25 3FG % 1st Half: 1-6 FT % 1st Half: 8-10

Luke Northweather

Yaya Keita Jake Moser

Team Totals

Score by periods

Oklahoma

Player Cameron Steele

21

00 JV Seat

10

23 Airion Simmons

Kavion McClain

Leonardo Bettiol

Nasir DeGruy

Immanuel Allen Team

Ma'Shy Hill

22 Aidan Igiehon

Totals

Hunter Jack Madden Ali Abdou Dibba

Arkansas 70 · 6-4

| | | | Total | 3-Ptr | | Re | boun | ds | | | | | | | |
|----|----------------------|----------|-------------|----------|--------|-----|-------|-----|--------------|----|-----|-----|-----|-----|---------------|
| ## | Player | | FG-FGA | FG-FGA | FT-FTA | Off | Def | Tot | PF | TP | Α | TO | Blk | Stl | Min |
| 02 | Trevon Brazile | f | 0-2 | 0-1 | 0-0 | 0 | 1 | 1 | 3 | 0 | 1 | 1 | 0 | 2 | 15 |
| 08 | Chandler Lawson | f | 0-1 | 0-0 | 0-0 | 0 | 0 | 0 | 1 | 0 | 0 | 0 | 1 | - 1 | 9 |
| 03 | El Ellis | g | 1-4 | 1-2 | 2-2 | 0 | 0 | 0 | 0 | 5 | 0 | 2 | 0 | 0 | 8 |
| 04 | Davonte Davis | g | 2-6 | 0-1 | 0-0 | 3 | - 1 | 4 | 3 | 4 | 0 | 0 | 0 | - 1 | 23 |
| 12 | Tramon Mark | g | 3-7 | 0-2 | 2-2 | 0 | 2 | 2 | 3 | 8 | 2 | 1 | 0 | 0 | 33 |
| 00 | Khalif Battle | | 2-10 | 1-4 | 8-8 | 0 | 2 | 2 | 1 | 13 | - 1 | 2 | 0 | 1 | 28 |
| 05 | Joseph Pinion | | 1-3 | 0-2 | 2-3 | 0 | 1 | 1 | 2 | 4 | 0 | - 1 | 0 | - 1 | 5 |
| 06 | Layden Blocker | | 2-3 | 0-1 | 3-4 | 0 | 2 | 2 | 2 | 7 | 0 | - 1 | 0 | - 1 | 18 |
| 11 | Jalen Graham | | 4-5 | 0-0 | 0-0 | 2 | 3 | 5 | 1 | 8 | 2 | 0 | 2 | 0 | 16 |
| 15 | Makhi Mitchell | | 2-3 | 0-0 | 5-6 | 1 | 5 | 6 | 1 | 9 | 2 | 0 | 3 | 2 | 27 |
| 24 | Jeremiah Davenpo | ort | 3-6 | 2-5 | 4-6 | 0 | 1 | 1 | 1 | 12 | 0 | 1 | 0 | - 1 | 18 |
| | Team | | | | | 0 | 1 | 1 | | | | 4 | | | |
| | Totals | | 20-50 | 4-18 | 26-31 | 6 | 19 | 25 | 18 | 70 | 8 | 13 | 6 | 10 | 200 |
| | FG % 1st Half: 8-27 | | | 2-23 52. | | | 20-50 | | 0.0% | | | | | | Deadball |
| | 3FG % 1st Half: 3-11 | | | -7 14. | | ne: | 4-18 | | 2.2%
3.9% | | | | | Я | lebounds
4 |
| | FT % 1st Half: 6-6 | 100.0% 2 | nd half: 20 |)-25 80. | J% Gal | me: | 26-31 | 8 | 3.9% | | | | | | - |

Total

2-3 0-4 5-13

6-7 4-10

3-5 2-3

3-4

0-0

0-0

0-0

0-0

2nd half: 11-24 2nd half: 6-12 2nd half: 14-18

1st 2nd Total 25 45 70

56.0% 16.7% 80.0%

Olikalas, R.B. Bollotet Br., Ower Stort, Reth Killible
Technical fouls: Arkansas-Chandler Lawson; TEAM 2. Oklahoma-Rivaldo Soares
Otega Oweh; Jalon Moore.
Attendance: 14235

37 42

Officials: K.B. Burdett Jr., Owen Shortt, Keith Kimble

Last FG - ARK 2nd-00:05, OU 2nd-01:24. Largest lead - ARK by 4 1st-14:20, OU by 19 2nd-15:20. ARK led for 03:55. OU led for 29:42. Game was tied for 06:23.

3-Ptr

0-0

0-2

2-7

2-2 1-4 1-2

0-0

0-0

1-1

0-0

0-0

0-0

0-0

25-49 7-18 22-28

45.8% 50.0% 77.8%

Abilene Christian

ARKANSAS

FG-FGA FG-FGA FT-FTA Off Def Tot PF

0-1 0

8-8

2-2 0-1

6-8

0-0 0 0

0-0

0-0 0 0 0 0

0-0

Arkansas 97 · 6-3

| | | | · I Ulai | J=F11 | | . ne | Douil | us | | | | | | | |
|----|--|----|-----------|-----------------------------------|--------|------|------------------------|-----|----------------------|----|-----|-----|-----|-----|---------------------------|
| ## | Player | | FG-FGA | FG-FGA | FT-FTA | Off | Def | Tot | PF | TP | Α | TO | Blk | Stl | Min |
| 02 | Trevon Brazile | f | 5-8 | 2-3 | 1-1 | 0 | 4 | 4 | 0 | 13 | 0 | 0 | 2 | 0 | 27 |
| 08 | Chandler Lawson | f | 8-10 | 1-2 | 2-2 | 1 | 2 | 3 | 1 | 19 | - 1 | - 1 | 3 | - 1 | 18 |
| 03 | El Ellis | g | 1-4 | 0-1 | 1-2 | 1 | 2 | 3 | 0 | 3 | 2 | 2 | 0 | - 1 | 11 |
| 04 | Davonte Davis | g | 2-5 | 1-2 | 2-2 | 1 | 9 | 10 | 4 | 7 | 8 | 0 | 0 | 0 | 38 |
| 24 | Jeremiah Davenport | g | 2-4 | 0-2 | 0-0 | 0 | 0 | 0 | 1 | 4 | - 1 | 0 | 1 | - 1 | 11 |
| 00 | Khalif Battle | | 7-11 | 4-7 | 7-8 | 0 | 1 | - 1 | 3 | 25 | - 1 | 0 | 0 | - 1 | 24 |
| 06 | Layden Blocker | | 4-5 | 0-0 | 1-4 | 0 | 5 | 5 | 4 | 9 | 5 | 1 | 3 | 0 | 24 |
| 11 | Jalen Graham | | 1-3 | 0-0 | 0-0 | 2 | 1 | 3 | 2 | 2 | 0 | 0 | 0 | 0 | 9 |
| 12 | Tramon Mark | | 3-6 | 0-2 | 1-2 | 0 | 3 | 3 | 3 | 7 | 2 | 4 | 1 | 2 | 26 |
| 15 | Makhi Mitchell | | 4-5 | 0-0 | 0-0 | 1 | 1 | 2 | - 1 | 8 | - 1 | 3 | 0 | - 1 | 12 |
| | Team | | | | | 0 | 4 | 4 | | | | | | | |
| | Totals | | 37-61 | 8-19 | 15-21 | 6 | 32 | 38 | 19 | 97 | 21 | 11 | 10 | 7 | 200 |
| 3 | FG % 1st Half: 18-30 60.0%
FG % 1st Half: 3-9 33.3%
FT % 1st Half: 1-2 50.0% | 2n | d half: 5 | 9-31 61.:
-10 50.:
I-19 73. | 0% Gai | me: | 37-61
8-19
15-21 | 4 | 0.7%
2.1%
1.4% | | | | | | Deadball
lebounds
4 |


Officials: Mike Nance, Bart Lenox, Don Daily Technical fouls: Furman-None. Arkansas-TEAM

| Score by periods | 1st | 2nd | Total |
|------------------|-----|-----|-------|
| Furman | 35 | 48 | 83 |
| Arkansas | 40 | 57 | 97 |

Last FG - FURMAN 2nd-00:52, ARK 2nd-00:08. Largest lead - FURMAN by 3 1st-17:42, ARK by 20 2nd-09:16. FURMAN led for 02:26. ARK led for 36:11. Game was tied for s tied for 01:23

| | In | Off | 2nd | Fast | |
|--------|-------|-----|--------|-------|-------|
| Points | Paint | T/O | Chance | Break | Bench |
| FURMAN | 30 | 10 | 12 | 16 | 24 |
| ARK | 52 | 15 | 6 | 23 | 51 |

52 15 6 23 Score tied - 2 times.







66 Lipscomb Arkansas Dec. 16, 2023 • N. Little Rock, Ark. • Simmons Bank Arena





GAME 12

| | | | | - | | | | | | _ | | |
|--------|--------|--------|-----|------|-----|----|----|---|----|-----|-----|-----|
| | | | | | | | | | | | | |
| Total | 3-Ptr | | Re | boun | ds | | | | | | | |
| FG-FGA | FG-FGA | FT-FTA | Off | Def | Tot | PF | TP | Α | TO | Blk | Stl | Min |
| 3-5 | 1-1 | 0-0 | 0 | 4 | 4 | 2 | 7 | 0 | 0 | 0 | 2 | 20 |
| 2-9 | 0-4 | 3-4 | 3 | 1 | 4 | 3 | 7 | 5 | 0 | 0 | 0 | 23 |
| 4-8 | 2-2 | 0-0 | 1 | 0 | 1 | 2 | 10 | 5 | 1 | 1 | 0 | 26 |
| 3-11 | 1-5 | 1-3 | 0 | 6 | 6 | 2 | 8 | 3 | 1 | 0 | 1 | 35 |
| 8-17 | 0-2 | 2-3 | 1 | 0 | 1 | 0 | 18 | 0 | 1 | 0 | 1 | 30 |
| 0-0 | 0-0 | 0-0 | 0 | 0 | 0 | 2 | 0 | 0 | 2 | 0 | 1 | 5 |
| 5-11 | 0-0 | 4-5 | 3 | 5 | 8 | 4 | 14 | 1 | 1 | 0 | 1 | 21 |
| 0-3 | 0-0 | 0-0 | 0 | 2 | 2 | 1 | 0 | 0 | 0 | 0 | 0 | 11 |
| 0-0 | 0-0 | 0-0 | 0 | 0 | 0 | 1 | 0 | 0 | 1 | 0 | 1 | 2 |
| 1-3 | 0-0 | 0-1 | 1 | 1 | 2 | 1 | 2 | 0 | 1 | 0 | 1 | 8 |
| 2-5 | 0-2 | 3-4 | 0 | 2 | 2 | 3 | 7 | 1 | 0 | 0 | 2 | 19 |
| | | | | | | | | | | | | |

35 38

28 55

Dec. 21, 2023 • Fayetteville, Ark. • Bud Walton Aren

FG % 1st Half: 13-34 3FG % 1st Half: 3-7 FT % 1st Half: 6-9 2nd half: 15-38 2nd half: 1-9 2nd half: 7-11 39.5% 11.1% 63.6% Game: 28-72 Game: 4-16 Game: 13-20 38.2% 42.9% 66.7%

Lipscomb 66 • 7-6

Attendance: 19200

| | | | · Iotat | | | | Douil | us . | | | | | | | |
|----|--|-------|------------|---------|---------|-------------------|----------------------|------|----------------------|----|----|----|-----|-----|--------------------------|
| ## | Player | | FG-FGA | FG-FGA | FT-FTA | Off | Def | Tot | PF | TP | Α | TO | Blk | Stl | Min |
| 11 | Owen McCormack | | f 4-10 | 3-7 | 2-2 | 5 | 7 | 12 | 2 | 13 | 2 | 3 | 0 | 1 | 28 |
| 35 | Grant Asman | | 1-4 | 1-4 | 0-0 | 0 | 1 | 1 | 0 | 3 | 1 | 0 | 0 | 0 | 16 |
| 00 | A.J. McGinnis | | g 3-12 | 0-6 | 4-4 | 2 | 2 | 4 | 2 | 10 | 0 | 0 | 0 | 0 | 26 |
| 02 | Will Pruitt | | g 7-13 | 1-3 | 0-0 | 0 | 5 | 5 | 5 | 15 | 3 | 3 | 0 | 2 | 36 |
| 22 | Joe Anderson | | g 5-8 | 1-2 | 0-0 | 0 | 3 | 3 | 0 | 11 | 3 | 1 | 0 | 4 | 36 |
| 01 | Rylan Houck | | 2-2 | 0-0 | 0-0 | 1 | 0 | 1 | 2 | 4 | 0 | 0 | 0 | 0 | 14 |
| 05 | Cody Head | | 2-6 | 1-1 | 1-3 | 1 | 0 | 1 | 2 | 6 | 0 | 1 | 0 | 1 | 15 |
| 15 | Dylan Faulkner | | 0-2 | 0-1 | 0-0 | 0 | 1 | 1 | 0 | 0 | 0 | 0 | 0 | 0 | 7 |
| 21 | TJ Johnson | | 1-4 | 0-3 | 0-0 | 0 | 2 | 2 | 0 | 2 | 1 | 0 | 0 | 0 | 13 |
| 24 | Jason Montgomery | | 1-6 | 0-3 | 0-0 | 0 | 1 | 1 | 0 | 2 | 0 | 1 | 1 | 0 | 9 |
| | Team | | | | | 3 | 0 | 3 | | | | | | | |
| | Totals | | 26-67 | 7-30 | 7-9 | 12 | 22 | 34 | 13 | 66 | 10 | 9 | 1 | 8 | 200 |
| | FG % 1st Half: 14-33
3FG % 1st Half: 5-16
FT % 1st Half: 0-0 | 31.3% | nd half: 2 | -14 14. | .3% Gar | ne:
ne:
ne: | 26-67
7-30
7-9 | 2 | 8.8%
3.3%
7.8% | | | | | | Peadball
ebounds
3 |

Arkansas 69 • 7-4

| | | | Total | 3-Ptr | | Re | boun | ds . | | | | | | | |
|----|---|----|-----------|--------|--------|-----|----------------------|------|----------------------|----|----|----|-----|-----|----------------------------|
| ## | Player | | FG-FGA | FG-FGA | FT-FTA | Off | Def | Tot | PF | TP | Α | TO | Blk | Stl | Min |
| 02 | Trevon Brazile | f | 3-7 | 0-1 | 0-1 | 2 | 4 | 6 | 0 | 6 | 1 | 2 | 1 | 0 | 24 |
| 08 | Chandler Lawson | f | 2-3 | 0-1 | 0-0 | 0 | 1 | 1 | 0 | 4 | 0 | 0 | 0 | 0 | 7 |
| 04 | Davonte Davis | g | 2-2 | 0-0 | 0-0 | 0 | 3 | 3 | 2 | 4 | 3 | 4 | 0 | 0 | 24 |
| 05 | Joseph Pinion | g | 0-0 | 0-0 | 0-0 | 0 | 0 | 0 | 0 | 0 | 0 | 0 | 0 | 0 | 2 |
| 24 | Jeremiah Davenport | g | 3-10 | 2-6 | 1-2 | 2 | 2 | 4 | 1 | 9 | 3 | 1 | 0 | 2 | 27 |
| 00 | Khalif Battle | | 1-5 | 0-2 | 0-0 | 0 | 2 | 2 | 2 | 2 | 0 | 1 | 0 | 0 | 11 |
| 01 | Keyon Menifield Jr. | | 1-3 | 0-1 | 0-0 | 1 | 2 | 3 | 3 | 2 | 2 | 0 | 0 | 0 | 19 |
| 03 | El Ellis | | 0-0 | 0-0 | 0-0 | 0 | 0 | 0 | 0 | 0 | 0 | 0 | 0 | 0 | 1 |
| 06 | | | 1-3 | 0-0 | 0-1 | 1 | 3 | 4 | 0 | 2 | 4 | 3 | 0 | 2 | 20 |
| 07 | Denijay Harris | | 0-0 | 0-0 | 0-0 | 0 | 0 | 0 | 0 | 0 | 0 | 0 | 0 | 0 | 0+ |
| 11 | Jalen Graham | | 5-6 | 0-0 | 1-2 | 0 | 1 | 1 | 2 | 11 | 1 | 1 | 2 | 0 | 15 |
| 12 | Tramon Mark | | 6-12 | 3-4 | 2-2 | 0 | 3 | 3 | 3 | 17 | 3 | 2 | 1 | 0 | 31 |
| 15 | Makhi Mitchell | | 6-6 | 0-0 | 0-0 | 1 | 4 | 5 | 1 | 12 | 0 | 0 | 1 | 0 | 19 |
| | Team | | | | | 1 | 2 | 3 | | | | | | | |
| | Totals | | 30-57 | 5-15 | 4-8 | 8 | 27 | 35 | 14 | 69 | 17 | 14 | 5 | 4 | 200 |
| | FG % 1st Half: 17-29 58.6%
3FG % 1st Half: 4-7 57.1%
FT % 1st Half: 3-5 60.0% | 2n | d half: 1 | -8 12. | 5% Gar | | 30-57
5-15
4-8 | 3 | 2.6%
3.3%
0.0% | | | | | | Deadball
ebounds
1,1 |

Officials: Michael Swoboda, Wil Howard, Joe Lindsey Fechnical fouls: Lipscomb-Owen McCormack. Arkansas-Davonte Davis. Attendance: 16361

| Score by periods | 1st | 2nd | Total |
|------------------|-----|-----|-------|
| Lipscomb | 33 | 33 | 66 |
| Arkansas | 41 | 28 | 69 |

ast FG - LIPS 2nd-01:17. ARK 2nd-00:26. argest lead - LIPS by 4 1st-18:27, ARK by 20 2nd-11:59. IPS led for 01:44. ARK led for 37:09. Game was tied for 01:07

2nd Chance 13 6 Fast Break 6 14 Bench 14 46 Points LIPS ARK

Score tied - 1 time. Lead changed - 1 time.

Arkansas 83 • 8-4

| | | | | Total | 3-Ptr | | Rebounds
FTA Off Def Tot PF | | | | | | | | | |
|----|---------------------|--------------|---|---------|--------|---------|--------------------------------|------------------------|-----|----------------------|----|---|----|-----|-----|----------------------------|
| ## | Player | | | FG-FGA | FG-FGA | FT-FTA | Off | Def | Tot | PF | TP | Α | TO | Blk | Stl | Min |
| 02 | Trevon Brazile | | f | 3-6 | 1-2 | 1-2 | 2 | 2 | 4 | 1 | 8 | 0 | 2 | 1 | 1 | 15 |
| 08 | Chandler Lawson | | f | 4-6 | 1-2 | 0-0 | 0 | 10 | 10 | 0 | 9 | 1 | 1 | 2 | 0 | 24 |
| 03 | El Ellis | | g | 0-1 | 0-0 | 0-0 | 0 | 0 | 0 | 0 | 0 | 0 | 1 | 0 | 0 | 4 |
| 04 | Davonte Davis | | g | 0-4 | 0-0 | 4-4 | 0 | 3 | 3 | 4 | 4 | 2 | 0 | 0 | 0 | 36 |
| 24 | Jeremiah Davenport | | g | 0-2 | 0-2 | 0-0 | 0 | 1 | 1 | 1 | 0 | 0 | 0 | 0 | 0 | 5 |
| 00 | Khalif Battle | | | 5-8 | 3-4 | 5-6 | 0 | 4 | 4 | 3 | 18 | 0 | 3 | 0 | 1 | 27 |
| 01 | Keyon Menifield Jr. | | | 4-8 | 0-3 | 3-4 | 1 | 5 | 6 | 1 | 11 | 2 | 4 | 0 | 0 | 28 |
| 06 | Layden Blocker | | | 0-0 | 0-0 | 0-0 | 0 | 0 | 0 | 0 | 0 | 1 | 0 | 0 | 0 | 5 |
| 11 | Jalen Graham | | | 2-2 | 0-0 | 3-4 | 2 | 1 | 3 | 2 | 7 | 0 | 2 | 2 | 0 | 13 |
| 12 | Tramon Mark | | | 9-14 | 2-2 | 5-6 | 2 | 9 | 11 | 2 | 25 | 2 | 2 | 0 | 0 | 35 |
| 15 | Makhi Mitchell | | | 0-1 | 0-0 | 1-2 | 0 | 3 | 3 | 3 | 1 | 1 | 2 | 1 | 0 | 8 |
| | Team | | | | | | 0 | 0 | 0 | | | | | | | |
| | Totals | | | 27-52 | 7-15 | 22-28 | 7 | 38 | 45 | 17 | 83 | 9 | 17 | 6 | 2 | 200 |
| | 3FG % 1st Half: 2-6 | 2-6 33.3% 2r | | d half: | 5-9 55 | .6% Gar | ne: | 27-52
7-15
22-28 | 4 | 1.9%
6.7%
8.6% | | | | | | Deadball
ebounds
1,1 |

Officials: Bharat Ramnanan, Patrick Evans, Anthony Jordan Fechnical fouls: Abilene Christian-None. Arkans Attendance: 19200

| Score by periods | 1st | 2nd | Total |
|-------------------|-----|-----|-------|
| Abilene Christian | 35 | 38 | 73 |
| Arkansas | 28 | 55 | 83 |

.ast FG - ACU 2nd-00:08, ARK 2nd-02:22. .argest lead - ACU by 9 2nd-19:45, ARK by 13 2nd-02:22. ACU led for 09:53. ARK led for 25:52. Game was tied for 04:15.

2nd Chance 16 8 Points ACU ARK

Score tied - 5 times. Lead changed - 6 times.





UNC Wilmington ARKANSAS

42 48 48 58 90 106

Dec. 30, 2023 • Fayetteville, Ark. • Bud Walton Arena

UNCW 90 · 9-3

| | | | Total | 3-Ptr | | Re | boun | ds | | | | | | | |
|----|----------------------|---|--------|--------|--------|-----|------|-----|----|----|-----|----|-----|-----|-----|
| ## | Player | | FG-FGA | FG-FGA | FT-FTA | Off | Def | Tot | PF | TP | Α | TO | Blk | StI | Min |
| 21 | Khamari McGriff | f | 1-2 | 0-0 | 0-0 | - 1 | 2 | 3 | 4 | 2 | 0 | 1 | 0 | 0 | 10 |
| 01 | Donovan Newby | g | 1-3 | 1-2 | 2-2 | 1 | 2 | 3 | 4 | 5 | 5 | 2 | 0 | 1 | 21 |
| 02 | Shykeim Phillips | g | 9-13 | 3-4 | 4-5 | 1 | 2 | 3 | 4 | 25 | 2 | 0 | 1 | - 1 | 28 |
| 03 | Maleeck Harden-Hayes | g | 1-5 | 1-3 | 1-2 | 1 | 0 | 1 | 3 | 4 | 0 | 0 | 0 | 0 | 23 |
| 05 | Noah Ross | g | 1-2 | 1-1 | 4-4 | 0 | 0 | 0 | 5 | 7 | 0 | 0 | 0 | 0 | 13 |
| 00 | KJ Jenkins | | 4-16 | 2-10 | 0-0 | 0 | 5 | 5 | 2 | 10 | 2 | 1 | 0 | - 1 | 32 |
| 04 | Nolan Hodge | | 1-2 | 0-1 | 2-4 | 1 | 2 | 3 | 2 | 4 | - 1 | 1 | 0 | 0 | 14 |
| 13 | Trazarien White | | 9-20 | 1-4 | 9-15 | 3 | 2 | 5 | 3 | 28 | 2 | 2 | 0 | 0 | 33 |
| 23 | Eric Van Der Heijden | | 1-3 | 1-3 | 2-2 | 6 | 5 | 11 | 2 | 5 | - 1 | 1 | 1 | 0 | 26 |
| | Team | | | | | 1 | 0 | 1 | | | | | | | |
| | Totals | | 28-66 | 10-28 | 24-34 | 15 | 20 | 35 | 29 | 90 | 13 | 8 | 2 | 3 | 200 |

2nd half: 14-32 43.8% 2nd half: 4-14 28.6% 2nd half: 16-21 76.2%

Arkansas 106 · 9-4

| | | | Total | 3-Ptr | | Rebounds | | | | | | | | | |
|----|---------------------|---|--------|--------|--------|----------|-----|-----|----|-----|-----|-----|-----|-----|-----|
| ## | Player | | FG-FGA | FG-FGA | FT-FTA | Off | Def | Tot | PF | TP | Α | TO | Blk | StI | Min |
| 02 | Trevon Brazile | f | 5-8 | 0-1 | 2-3 | 2 | 6 | 8 | 5 | 12 | 1 | 1 | 0 | 0 | 33 |
| 08 | Chandler Lawson | f | 1-2 | 0-0 | 1-3 | 2 | 3 | 5 | 2 | 3 | - 1 | 0 | 1 | 0 | 10 |
| 01 | Keyon Menifield Jr. | g | 8-14 | 3-7 | 13-17 | 1 | 3 | 4 | 0 | 32 | 5 | 3 | 0 | 0 | 35 |
| 04 | Davonte Davis | g | 5-7 | 3-5 | 1-2 | 3 | 3 | 6 | 4 | 14 | 6 | - 1 | 0 | 3 | 36 |
| 12 | Tramon Mark | g | 5-8 | 1-2 | 7-8 | 1 | 1 | 2 | 5 | 18 | - 1 | 0 | 1 | 1 | 24 |
| 00 | Khalif Battle | | 0-5 | 0-2 | 2-2 | 0 | 1 | 1 | 0 | 2 | - 1 | 0 | 0 | 1 | 7 |
| 03 | El Ellis | | 1-3 | 0-1 | 2-2 | 0 | 2 | 2 | 1 | 4 | 0 | 0 | 0 | 0 | 10 |
| 05 | Joseph Pinion | | 0-1 | 0-1 | 0-0 | 0 | 0 | 0 | 1 | 0 | 0 | 0 | 0 | 0 | 2 |
| 06 | Layden Blocker | | 0-2 | 0-1 | 3-4 | 1 | - 1 | 2 | 4 | 3 | - 1 | 0 | 0 | 0 | 8 |
| 07 | Denijay Harris | | 0-0 | 0-0 | 0-0 | 0 | 0 | 0 | 0 | 0 | 0 | 0 | 0 | 0 | 2 |
| 11 | Jalen Graham | | 7-11 | 0-0 | 2-2 | 3 | 3 | 6 | 2 | 16 | 0 | 2 | 1 | 0 | 26 |
| 15 | Makhi Mitchell | | 0-0 | 0-0 | 0-0 | 0 | - 1 | 1 | 1 | 0 | 0 | - 1 | 2 | 0 | 3 |
| 21 | Cade Arbogast | | 0-0 | 0-0 | 0-0 | 0 | 0 | 0 | 0 | 0 | 0 | 0 | 0 | 0 | 0+ |
| 24 | Jeremiah Davenport | | 1-2 | 0-0 | 0-0 | 1 | 0 | 1 | 2 | 2 | 0 | 0 | 0 | 0 | 4 |
| | Team | | | | | 1 | 1 | 2 | | | | | | | |
| | Totals | | 33-63 | 7-20 | 33-43 | 15 | 25 | 40 | 27 | 106 | 16 | 8 | 5 | 5 | 200 |

FG % 1st Half: 15-30 50.0% 2nd half: 18-33 54.5% 3FG % 1st Half: 5-11 45.5% 2nd half: 29-9 22.2% FT % 1st Half: 13-18 72.2% 2nd half: 20-25 80.0% Officials: Lucas Santos, Vladimir Voyard=Tadal, Jason Baker Technical fouls: UNCW-None. Arkansas-Trevon Brazile. Attendance: 19200

| Score by periods | 1st | 2nd | Total |
|------------------|-----|-----|-------|
| UNCW | 42 | 48 | 90 |
| Arkansas | 48 | 58 | 106 |

Last FG - UNCW 2nd-00:30, ARK 2nd-00:00. Largest lead - UNCW by 6 1st-09:22, ARK by 19 2nd-06:22. UNCW led for 04:29. ARK led for 30:26. Game was tied for 05:05.

GAME 15 14577 **U**



66 ARKANSAS Georgia

24 42 34 42

76 Jan. 10, 2024 • Athens, Ga. • Stegeman Coliseum











| | | Tota | l 3-Ptr | | . Re | boun | ds | | | | | | | |
|----|-------------------|-------|----------|--------|------|------|-----|-----|----|----|----|-----|-----|-----|
| ## | Player | FG-FG | A FG-FGA | FT-FTA | Off | Def | Tot | PF | TP | Α | TO | Blk | Stl | Min |
| 54 | Russel Tchewa | 3-4 | 0-0 | 4-5 | 3 | 1 | 4 | 4 | 10 | 3 | 6 | 0 | 0 | 24 |
| 01 | Jabri Abdur-Rahim | 2-6 | 0-4 | 0-0 | 0 | 2 | 2 | 2 | 4 | 1 | 3 | 1 | - 1 | 30 |
| 03 | Noah Thomasson | 2-8 | 0-3 | 0-0 | 0 | 3 | 3 | 2 | 4 | 0 | 0 | 0 | 0 | 24 |
| 04 | Silas Demary Jr. | 7-10 | 1-1 | 4-5 | 0 | 0 | 0 | 2 | 19 | 3 | 1 | - 1 | 2 | 29 |
| 11 | Justin Hill | 3-6 | 1-1 | 11-12 | 0 | 0 | 0 | 1 | 18 | 3 | 2 | 0 | 0 | 27 |
| 00 | Blue Cain | 1-6 | 1-5 | 0-0 | 0 | 2 | 2 | 1 | 3 | 0 | 0 | 0 | - 1 | 20 |
| 05 | Frank Anselem-Ibe | 0-0 | 0-0 | 0-0 | 0 | 0 | 0 | 0 | 0 | 0 | 0 | 0 | 0 | 4 |
| 13 | Dylan James | 3-6 | 1-2 | 0-0 | 2 | 1 | 3 | 1 | 7 | 0 | 0 | 0 | 0 | 14 |
| 15 | RJ Melendez | 1-4 | 0-2 | 0-0 | 0 | 4 | 4 | - 1 | 2 | 0 | 0 | 0 | - 1 | 16 |
| 23 | Jalen DeLoach | 4-4 | 0-0 | 0-1 | 1 | 3 | 4 | 3 | 8 | 0 | 2 | 0 | 0 | 12 |
| | Team | | | | 2 | 3 | 5 | | | | | | | |
| | Totals | 26-5 | 4 4-18 | 19-23 | 8 | 19 | 27 | 17 | 75 | 10 | 14 | 2 | 5 | 200 |
| | | | | | | | | | | | | | | |

FG % 1st Half: 10-28 35.7% 3FG % 1st Half: 1-12 8.3% FT % 1st Half: 8-10 80.0% 2nd half: 16-26 61.5% 2nd half: 3-6 50.0% 2nd half: 11-13 84.6% Game: 26-54 Game: 4-18 Game: 19-23

Deadball Rebounds

Arkansas 78 · 12-11,3-7 SEC

| | | Total | 3-Ptr | | Re | boun | ds | | | | | | | |
|----|----------------------|--------|--------|--------|-----|------|-----|----|----|----|-----|-----|-----|-----|
| ## | Player | FG-FGA | FG-FGA | FT-FTA | Off | Def | Tot | PF | TP | Α | TO | Blk | Stl | Min |
| 08 | Chandler Lawson f | 2-2 | 0-0 | 0-0 | 0 | 0 | 0 | 3 | 4 | 0 | 0 | 0 | 0 | 7 |
| 03 | El Ellis g | 6-11 | 3-6 | 0-0 | 0 | 5 | 5 | 1 | 15 | 3 | - 1 | 0 | 3 | 37 |
| 06 | Layden Blocker g | 1-2 | 0-1 | 0-0 | 1 | 0 | 1 | 1 | 2 | 0 | - 1 | 0 | 0 | 7 |
| 12 | Tramon Mark g | 4-8 | 0-0 | 5-8 | 0 | 5 | 5 | 1 | 13 | 2 | 2 | 2 | 3 | 39 |
| 24 | Jeremiah Davenport g | 0-0 | 0-0 | 0-0 | 0 | 0 | 0 | 0 | 0 | 0 | - 1 | 0 | 0 | 3 |
| 00 | Khalif Battle | 0-1 | 0-1 | 0-0 | 0 | 0 | 0 | 1 | 0 | 0 | 0 | 0 | 0 | 3 |
| 01 | Keyon Menifield Jr. | 6-11 | 1-5 | 2-2 | - 1 | 3 | 4 | 3 | 15 | 1 | 5 | 1 | - 1 | 30 |
| 04 | Davonte Davis | 1-1 | 1-1 | 1-2 | 1 | 3 | 4 | 2 | 4 | 3 | - 1 | 0 | 2 | 35 |
| 11 | Jalen Graham | 4-7 | 0-0 | 3-6 | 1 | 2 | 3 | 1 | 11 | 0 | 0 | 0 | 0 | 14 |
| 15 | Makhi Mitchell | 4-6 | 0-0 | 6-8 | 1 | 4 | 5 | 2 | 14 | 1 | - 1 | 3 | 0 | 25 |
| | Team | | | | 0 | 1 | 1 | | | | | | | |
| | Totals | 28-49 | 5-14 | 17-26 | 5 | 23 | 28 | 15 | 78 | 10 | 12 | 6 | 9 | 200 |
| | | | | | | | | | | | | | | |

Game: 28-49 57.1%

Game: 5-14 Game: 17-26

3FG % 1st Half: 2-6 33.3% 2nd half: 3-8 37.5% FT % 1st Half: 4-6 66.7% 2nd half: 13-20 65.0% Officials: Rob Rorke, Owen Shortt, Steven Anderson Technical fouls: Georgia-None. Arkansas-None. Attendance: 19200

| Score by periods | 1st | 2nd | Total |
|------------------|-----|-----|-------|
| Georgia | 29 | 46 | 75 |
| Arkansas | 34 | 44 | 78 |

FG % 1st Half: 14-30 46.7% 2nd half: 14-19 73.7%

Last FG - UGA 2nd-01:18, ARK 2nd-00:54. Largest lead - UGA by 4 1st-15:07, ARK by 12 2nd-17:38. UGA led for 07:05. ARK led for 25:10. Game was tied for 07:45.

Off 2nd Fast T/O Chance Break Bench 8 11 15 20 19 7 19 44

Deadball Rebounds

Score tied - 15 times. Lead changed - 10 times.



83 #7/7 Auburn Arkansas ARKANSAS

37 46 30 21 51

| Au | Duiii 00 12 2,1 0 0 0 0 | | | | | | | | | | | | | | |
|----|-------------------------|---|--------|--------|--------|-----|------|-----|----|----|----|-----|-----|-----|-----|
| | | | Total | 3-Ptr | | Re | boun | ds | | | | | | | |
| ## | Player | | FG-FGA | FG-FGA | FT-FTA | Off | Def | Tot | PF | TP | Α | TO | Blk | Stl | Min |
| 02 | Jaylin Williams | f | 5-9 | 1-3 | 0-0 | 0 | 3 | 3 | 0 | 11 | 1 | 1 | 0 | 0 | 24 |
| 04 | Johni Broome | f | 7-13 | 0-2 | 0-0 | 3 | 5 | 8 | 1 | 14 | 3 | 2 | 2 | 2 | 25 |
| 05 | Chris Moore | f | 0-1 | 0-0 | 0-0 | 1 | 0 | 1 | 0 | 0 | 0 | 2 | 0 | 1 | 14 |
| 01 | Aden Holloway | g | 2-9 | 1-4 | 0-0 | 1 | 4 | 5 | 1 | 5 | 0 | 0 | 0 | 0 | 21 |
| 12 | Denver Jones | g | 2-5 | 1-1 | 2-3 | 0 | 0 | 0 | 0 | 7 | 1 | 0 | 1 | 1 | 19 |
| 00 | K.D. Johnson | | 2-8 | 0-2 | 2-2 | 0 | 2 | 2 | 2 | 6 | 2 | - 1 | 0 | 1 | 20 |
| 03 | Tre Donaldson | | 5-6 | 1-1 | 0-0 | 0 | 7 | 7 | 1 | 11 | 4 | 1 | 0 | 0 | 19 |
| 10 | Chad Baker-Mazara | | 5-9 | 2-3 | 4-4 | 1 | 3 | 4 | 2 | 16 | 3 | 0 | 0 | 0 | 21 |
| 23 | Addarin Scott | | 0-0 | 0-0 | 0-0 | 0 | - 1 | 1 | 0 | 0 | 1 | 0 | 0 | 0 | 2 |
| 24 | Lior Berman | | 1-2 | 0-1 | 0-0 | 0 | - 1 | 1 | 1 | 2 | 1 | 0 | 0 | 0 | 7 |
| 31 | Chaney Johnson | | 2-5 | 1-1 | 0-0 | 0 | 3 | 3 | 3 | 5 | 0 | 0 | 0 | 0 | 15 |
| 44 | Dylan Cardwell | | 3-3 | 0-0 | 0-2 | 3 | 5 | 8 | 3 | 6 | 0 | 0 | 2 | 0 | 13 |
| | Team | | | | | 2 | - 1 | 3 | | | | | | | |
| | Totals | | 34-70 | 7-18 | 8-11 | 11 | 35 | 46 | 14 | 83 | 16 | 7 | 5 | 5 | 200 |
| | | | | | | | | | | | | | | | |

FG % 1st Half: 15-37 40.5% 2nd half: 19-33 57.6% 3FG % 1st Half: 2-10 20.0% 2nd half: 5-8 62.5% FT % 1st Half: 5-6 83.3% 2nd half: 3-5 60.0%

Arkansas 51 · 9-5,0-1 SEC

| | | | Total | 3-Ptr | | Re | boun | ds | | | | | | | |
|----|---------------------|---|--------|--------|--------|-----|------|-----|----|----|-----|-----|-----|-----|-----|
| ## | Player | | FG-FGA | FG-FGA | FT-FTA | Off | Def | Tot | PF | TP | Α | TO | Blk | Stl | Min |
| 02 | Trevon Brazile | f | 5-9 | 1-5 | 0-0 | 1 | 6 | 7 | 1 | 11 | 0 | - 1 | 3 | 0 | 33 |
| 80 | Chandler Lawson | f | 1-4 | 1-3 | 0-0 | 0 | 0 | 0 | 2 | 3 | 0 | 2 | 0 | - 1 | 13 |
| 11 | Jalen Graham | f | 2-8 | 0-0 | 0-0 | 4 | 2 | 6 | 2 | 4 | 0 | 0 | 0 | 2 | 20 |
| 01 | Keyon Menifield Jr. | g | 5-15 | 4-9 | 0-3 | 0 | 3 | 3 | 0 | 14 | 4 | 2 | 0 | - 1 | 32 |
| 12 | Tramon Mark | g | 3-8 | 1-3 | 3-4 | 1 | 4 | 5 | 1 | 10 | 2 | - 1 | 0 | 0 | 29 |
| 00 | Khalif Battle | | 1-4 | 0-1 | 2-4 | 0 | 2 | 2 | 1 | 4 | 0 | 1 | - 1 | 0 | 17 |
| 03 | El Ellis | | 0-2 | 0-1 | 0-0 | 0 | 1 | 1 | 0 | 0 | 0 | - 1 | 0 | 0 | 7 |
| 04 | Davonte Davis | | 0-4 | 0-2 | 2-2 | 0 | - 1 | - 1 | 3 | 2 | - 1 | 2 | 0 | 0 | 25 |
| 05 | Joseph Pinion | | 0-0 | 0-0 | 0-0 | 0 | 2 | 2 | 0 | 0 | 0 | 2 | 0 | 0 | 6 |
| 06 | Layden Blocker | | 0-0 | 0-0 | 0-0 | 0 | 0 | 0 | 0 | 0 | 0 | - 1 | 0 | 0 | 2 |
| 07 | Denijay Harris | | 0-1 | 0-0 | 0-0 | 0 | 0 | 0 | 0 | 0 | 0 | 0 | 0 | 0 | 3 |
| 10 | Baye Fall | | 0-0 | 0-0 | 1-2 | 0 | 0 | 0 | 0 | 1 | 0 | 0 | 0 | 0 | 4 |
| 15 | Makhi Mitchell | | 1-3 | 0-0 | 0-0 | 0 | 3 | 3 | 1 | 2 | - 1 | 0 | 0 | 0 | 9 |
| | Team | | | | | 1 | _1 | 2 | | | | | | | |
| | Totals | | 18-58 | 7-24 | 8-15 | 7 | 25 | 32 | 11 | 51 | 8 | 13 | 4 | 4 | 200 |

22.2% 33.3% 75.0% 3FG % 1st Half: 4-15 26.7% 2nd half: 3-9 FT % 1st Half: 2-7 28.6% 2nd half: 6-8 Game: 7-24 Game: 8-15

Officials: Chuck Jones,K.B. Burdett Jr.,Doug Shows Technical fouls: Auburn-Chad Baker-Mazara; Tre Donaldson. Arkansas-None Attendance: 19200

| Score by periods | 1st | 2nd | Total | | In | Off | |
|------------------|-----|-----|-------|---------------|-------------|-----------|--|
| Auburn | 37 | 46 | 83 | Points
AUB | Paint
48 | T/O
12 | |
| Arkansas | 30 | 21 | 51 | ARK | 18 | 6 | |
| | | | | | | | |

Last FG - AUB 2nd-00:26, ARK 2nd-04:07. Largest lead - AUB by 32 2nd-00:26, ARK by 6 1st-14:44. AUB led for 30:30. ARK led for 06:05. Game was tied for 03:25.

Score tied - 6 times. Lead changed - 6 times.

GAME 16 SSFII



Total 3-Ptr

68 ARKANSAS Florida

33 35 46 44

68 90 Jan. 13, 2024 • Gainesville, Fla. • Exactech Arena



Arkansas 68 · 9-7,0-3 SEC

| | | | Total | 3-Ptr | | Re | boun | ds | | | | | | | |
|----|---------------------|---|--------|--------|--------|-----|------|-----|----|----|-----|-----|-----|-----|-----|
| ## | Player | | FG-FGA | FG-FGA | FT-FTA | Off | Def | Tot | PF | TP | Α | TO | Blk | Stl | Min |
| 02 | Trevon Brazile | f | 3-10 | 1-4 | 0-0 | 1 | 6 | 7 | 1 | 7 | 1 | 3 | 0 | 2 | 26 |
| 15 | Makhi Mitchell | f | 0-3 | 0-0 | 0-0 | 1 | 3 | 4 | 1 | 0 | 0 | 2 | 3 | 0 | 23 |
| 04 | Davonte Davis | g | 0-1 | 0-0 | 0-0 | 0 | 0 | 0 | 2 | 0 | 0 | 0 | 0 | 0 | 12 |
| 12 | Tramon Mark | g | 6-14 | 0-2 | 0-0 | 1 | 3 | 4 | 2 | 12 | 2 | - 1 | - 1 | 2 | 30 |
| 24 | Jeremiah Davenport | g | 3-7 | 2-3 | 5-7 | 0 | 0 | 0 | 1 | 13 | 3 | 0 | 0 | 1 | 25 |
| 00 | Khalif Battle | | 0-2 | 0-1 | 0-0 | 0 | 1 | 1 | 1 | 0 | 0 | 0 | 0 | 0 | 2 |
| 01 | Keyon Menifield Jr. | | 0-1 | 0-0 | 0-0 | 0 | 0 | 0 | 0 | 0 | 0 | 0 | 0 | 0 | 3 |
| 03 | El Ellis | | 0-1 | 0-0 | 0-0 | 0 | 0 | 0 | 1 | 0 | 0 | 0 | 0 | 0 | 3 |
| 05 | Joseph Pinion | | 3-7 | 2-4 | 4-4 | 0 | 2 | 2 | 2 | 12 | - 1 | 2 | - 1 | - 1 | 21 |
| 06 | Layden Blocker | | 4-7 | 0-1 | 6-10 | 2 | 2 | 4 | 2 | 14 | 1 | - 1 | 1 | 2 | 23 |
| 07 | Denijay Harris | | 0-0 | 0-0 | 0-0 | 0 | 0 | 0 | 0 | 0 | 0 | 0 | 0 | 0 | 4 |
| 08 | Chandler Lawson | | 0-0 | 0-0 | 0-0 | 0 | 0 | 0 | 0 | 0 | 0 | 0 | 0 | 0 | 1 |
| 10 | Baye Fall | | 0-0 | 0-0 | 0-0 | 0 | 0 | 0 | 2 | 0 | 0 | 0 | 0 | 0 | 5 |
| 11 | Jalen Graham | | 4-8 | 0-0 | 2-4 | 2 | 3 | 5 | 1 | 10 | 0 | 0 | 2 | 0 | 21 |
| 21 | Cade Arbogast | | 0-0 | 0-0 | 0-0 | 0 | 0 | 0 | 0 | 0 | 0 | 0 | 0 | 0 | 1 |
| | Team | | | | | 2 | 2 | 4 | | | | | | | |
| | Totals | | 23-61 | 5-15 | 17-25 | 9 | 22 | 31 | 16 | 68 | 8 | 9 | 8 | 8 | 200 |

Game: 23-61 37.7% Game: 5-15 33.3% Game: 17-25 68.0%

Rebounds

Florida 90 · 11-5,1-2 SEC

| ## | Player | | FG-FGA | FG-FGA | FT-FTA | Off | Def | Tot | PF | TP | Α | TO | Blk | Stl | Min |
|----|--------------------|---|--------|--------|--------|-----|-----|-----|----|-----|----|-----|-----|-----|-----|
| 04 | Tyrese Samuel | f | 8-13 | 1-3 | 0-0 | 4 | 7 | 11 | 1 | 17 | 1 | 3 | 1 | 1 | 28 |
| 03 | Micah Handlogten | С | 2-3 | 0-0 | 1-3 | 4 | 5 | 9 | 3 | 5 | 0 | 0 | 0 | 2 | 25 |
| 00 | Zyon Pullin | g | 4-10 | 2-4 | 5-7 | 1 | 3 | 4 | 0 | 15 | 8 | - 1 | 0 | - 1 | 33 |
| 01 | Walter Clayton Jr. | g | 5-10 | 1-3 | 0-0 | 0 | 3 | 3 | 2 | -11 | 2 | 5 | 0 | 0 | 24 |
| 05 | Will Richard | g | 4-13 | 3-10 | 2-2 | 0 | 2 | 2 | 2 | 13 | 1 | - 1 | 2 | 1 | 27 |
| 02 | Riley Kugel | | 8-14 | 2-3 | 2-2 | 2 | 3 | 5 | 2 | 20 | 0 | - 1 | 1 | 2 | 26 |
| 10 | Thomas Haugh | | 0-0 | 0-0 | 0-0 | 0 | 0 | 0 | 0 | 0 | 0 | 0 | 0 | 0 | 4 |
| 11 | Denzel Aberdeen | | 0-0 | 0-0 | 0-0 | 0 | 0 | 0 | 0 | 0 | 0 | 0 | 0 | 0 | 6 |
| 12 | Alex Klatsky | | 0-0 | 0-0 | 0-0 | 0 | 0 | 0 | 0 | 0 | 0 | 0 | 0 | 0 | 1 |
| 20 | Jack May | | 0-1 | 0-1 | 0-0 | 1 | 0 | - 1 | 1 | 0 | 0 | - 1 | 0 | - 1 | 1 |
| 21 | Alex Condon | | 2-3 | 0-1 | 3-4 | 0 | 9 | 9 | 4 | 7 | 0 | 0 | 3 | 0 | 23 |
| 30 | Kajus Kublickas | | 0-0 | 0-0 | 2-2 | 0 | 0 | 0 | 0 | 2 | 0 | 0 | 0 | 0 | 2 |
| | Team | | | | | 3 | - 1 | 4 | | | | | | | |
| | Totals | | 33-67 | 9-25 | 15-20 | 15 | 33 | 48 | 15 | 90 | 12 | 12 | 7 | 8 | 200 |
| | | | | | | | | | | | | | | | |

Officials: Rob Rorke, Wil Howard, Joe Lindsay Technical fouls: Arkansas-None. Florida-None. Attendance: 10445

| Score by periods | 1st | 2nd | Total |
|------------------|-----|-----|-------|
| Arkansas | 33 | 35 | 68 |
| Florida | 46 | 44 | 90 |

Last FG - ARK 2nd-00:47, UF 2nd-01:03. Largest lead - ARK by 2 1st-18:10, UF by 25 2nd-01:03. ARK led for 01:37. UF led for 37:08. Game was tied for 01:15.

Score tied - 1 time. Lead changed - 4 times



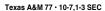








ARKANSAS



| | | Total | 3-Ptr | | Re | boun | ds | | | | | | | |
|----|----------------------|--------|--------|--------|-----|------|-----|----|----|-----|----|-----|-----|-----|
| ## | Player | FG-FGA | FG-FGA | FT-FTA | Off | Def | Tot | PF | TP | Α | TO | Blk | Stl | Min |
| 10 | Wildens Leveque f | 0-2 | 0-0 | 2-2 | 2 | 2 | 4 | 5 | 2 | 0 | 0 | 1 | 0 | 17 |
| 13 | Solomon Washington f | 1-1 | 1-1 | 2-4 | 2 | 2 | 4 | 5 | 5 | - 1 | 0 | 0 | 0 | 18 |
| 02 | Hayden Hefner | 0-6 | 0-3 | 3-4 | 1 | 1 | 2 | 1 | 3 | 0 | 0 | 0 | 0 | 8 |
| 04 | Wade Taylor IV | 13-32 | 5-14 | 10-13 | 0 | 6 | 6 | 4 | 41 | - 1 | 0 | 0 | 2 | 39 |
| 23 | Tyrece Radford | 2-15 | 0-5 | 2-2 | 3 | 2 | 5 | 3 | 6 | 2 | 0 | 0 | 0 | 37 |
| 00 | Jace Carter | 1-5 | 0-3 | 3-4 | 2 | 5 | 7 | 3 | 5 | - 1 | 0 | 0 | 2 | 25 |
| 05 | Eli Lawrence | 2-6 | 0-3 | 1-2 | 0 | 1 | - 1 | 0 | 5 | 0 | 0 | 0 | 0 | 11 |
| 11 | Andersson Garcia | 5-5 | 0-0 | 0-2 | 5 | 7 | 12 | 3 | 10 | 0 | 0 | 2 | 1 | 36 |
| 35 | Manny Obaseki | 0-2 | 0-0 | 0-0 | 0 | 0 | 0 | 2 | 0 | 0 | 2 | 0 | 0 | 9 |
| | Team | | | | 4 | 2 | 6 | | | | | | | |
| | Totals | 24-74 | 6-29 | 23-33 | 19 | 28 | 47 | 26 | 77 | 5 | 2 | 3 | 5 | 200 |

FG % 1st Half: 11-38 28.9% 2nd half: 13-36 36.1% 3FG % 1st Half: 1-15 6.7% 2nd half: 5-14 35.7% FT % 1st Half: 9-12 75.0% 2nd half: 14-21 66.7% Game: 24-74 32.4%

Arkansas 78 · 10-7,1-3 SEC

| layer | | | | | | | | | | | | | | |
|--------------------|---|---|---|---------------|---|---|---|--|--|---|---|---|---|--------------|
| | | FG-FGA | FG-FGA | FT-FTA | Off | Def | Tot | PF | TP | Α | TO | Blk | StI | Min |
| revon Brazile | f | 1-5 | 0-2 | 6-8 | 0 | 5 | 5 | 2 | 8 | 0 | - 1 | 1 | 0 | 34 |
| handler Lawson | f | 1-1 | 0-0 | 0-2 | 0 | 5 | 5 | 5 | 2 | 4 | 0 | 1 | 0 | 27 |
| I Ellis | g | 3-11 | 1-3 | 8-8 | 0 | 6 | 6 | 1 | 15 | 2 | 3 | 0 | 0 | 32 |
| avonte Davis | g | 3-6 | 1-3 | 0-0 | 1 | 5 | 6 | 4 | 7 | - 1 | 0 | 0 | 0 | 33 |
| ramon Mark | g | 8-15 | 2-3 | 17-22 | 0 | 5 | 5 | 3 | 35 | 0 | 3 | 3 | 0 | 40 |
| eyon Menifield Jr. | | 1-4 | 1-2 | 0-0 | 0 | 1 | 1 | 4 | 3 | 2 | 0 | 2 | 1 | 12 |
| ayden Blocker | | 0-0 | 0-0 | 0-0 | 0 | 0 | 0 | 0 | 0 | 0 | 0 | 0 | 0 | 0+ |
| alen Graham | | 0-0 | 0-0 | 0-0 | 0 | 0 | 0 | 2 | 0 | 0 | 0 | 1 | 0 | 4 |
| lakhi Mitchell | | 0-0 | 0-0 | 0-0 | 0 | 0 | 0 | 1 | 0 | 1 | 0 | 0 | 0 | 3 |
| eremiah Davenport | | 3-9 | 2-6 | 0-0 | 0 | - 1 | 1 | 2 | 8 | 0 | 1 | 1 | 0 | 15 |
| eam | | | | | 2 | 4 | 6 | | | | | | | |
| otals | | 20-51 | 7-19 | 31-40 | 3 | 32 | 35 | 24 | 78 | 10 | 8 | 9 | 1 | 200 |
| 1 | evon Brazile handler Lawson I Ellis avonte Davis ramon Mark eyon Menifield Jr. ayden Blocker alen Graham akhi Mitchell reremiah Davenport aam | evon Brazile f handler Lawson f IEIlis g avonte Davis g ramon Mark g eyon Menifield Jr. ayden Blocker alen Graham akhi Mitchell eremiah Davenport | revon Brazile f 1-5 handler Lawson f 1-1 Ellis g 3-11 avonte Davis g 3-6 ramon Mark g 8-15 eyon Menifield Jr. 1-4 ayden Blocker 0-0 alen Graham 0-0 akhi Mitchell 0-0 gremiah Davenport 3-9 | revon Brazile | revon Brazile f 1-5 0-2 6-8 handler Lawson f 1-1 0-0 0-2 1 Ellis g 3-11 1-3 8-8 avonte Davis g 3-6 1-3 0-0 ramon Mark g 8-15 2-3 17-22 eyon Menifield Jr. 1-4 1-2 0-0 ayden Blocker 0-0 0-0 0-0 alen Graham 0-0 0-0 0-0 akhi Mitchell 0-0 0-0 0-0 akhi Mitchell 0-0 0-0 0-0 oremiah Davenport 3-9 2-6 0-0 | revon Brazile f 1-5 0-2 6-8 0 handler Lawson f 1-1 0-0 0-2 0 0-2 0 avonte Davis g 3-61 1-3 0-0 1 ramon Mark g 8-15 2-3 17-22 0 eyon Menifield Jr. 1-4 1-2 0-0 0-0 0-0 1 elen Graham 0-0 0-0 0-0 0 0 akhi Mitchell 0-0 0-0 0-0 0 0 akhi Mitchell 3-9 2-6 0-0 0-0 0 0 0 awn 9-2 0 0-0 0 0 0 0 0 0 0 0 0 0 0 0 0 0 0 0 | revon Brazile f 1-5 0-2 6-8 0 5 handler Lawson f 1-1 0-0 0-2 0 5 lEllis g 3-11 1-3 8-8 0 6 avonte Davis g 3-6 1-3 0-0 1 5 aramon Mark g 8-15 2-3 17-22 0 5 aramon Mark g 8-15 2-3 17-22 0 5 avonte Davis g 3-6 1-3 0-0 1 5 aramon Mark g 8-15 2-3 17-22 0 5 avonte Davis G 9-15 0-0 0 0 0 1 avonte G 9-15 0-15 0-15 0-15 0-15 0-15 0-15 0-15 0 | revon Brazile r 1-5 0-2 6-8 0 5 5 handler Lawson r 1-1 0-0 0-2 0 5 5 handler Lawson r 1-1 1 0-0 0-2 0 5 5 5 lEllis g 3-11 1-3 8-8 0 6 6 6 avonte Davis g 3-6 1-3 0-0 1 5 6 famon Mark g 8-15 2-3 17-22 0 5 5 5 eyon Menifield Jr. 1-4 1-2 0-0 0 1 1 eyon Menifield Jr. 1-4 1-2 0-0 0 1 1 eyon Menifield Jr. 1-4 1-2 0-0 0 0 0 1 ellen Graham 0-0 0-0 0-0 0 0 0 0 akhi Mitchell 0-0 0-0 0-0 0 0 0 0 akhi Mitchell 3-9 2-6 0-0 0 0 1 1 eyon Menifield Davenport 3-9 2-6 0-0 0 1 1 1 eyon Menifield Davenport 3-9 2-6 0-0 0 1 1 2 4 6 | evon Brazile r 1-5 0-2 6-8 0 5 5 2 handler Lawson r 1-1 0-0 0-2 0 5 5 5 Ellis g 3-11 1-3 8-8 0 6 6 1 avonte Davis g 3-6 1-3 0-0 1 5 6 4 aramon Mark g 8-15 2-3 17-22 0 5 5 3 eyon Menifield Jr. 1-4 1-2 0-0 0 1 1 4 ayden Blocker 0-0 0-0 0-0 0 0 0 0 alen Graham 0-0 0-0 0-0 0 0 0 0 2 akhi Mitchell 0-0 0-0 0-0 0 0 0 1 1 peremiah Davenport 3-9 2-6 0-0 0 1 1 2 eam | evon Brazile r 1-5 0-2 6-8 0 5 5 2 8 handler Lawson r 1-1 0-0 0-2 0 5 5 5 2 8 handler Lawson r 1-1 0-0 0-2 0 5 5 5 5 2 8 lEllis g 3-11 1-3 8-8 0 6 6 1 1 5 avonte Davis g 3-6 1-3 0-0 1 5 6 4 7 aramon Mark g 8-15 2-3 17-22 0 5 5 3 35 avonte Davis eyon Menifield Jr. 1-4 1-2 0-0 0 1 1 4 3 avolen Blocker 0-0 0-0 0-0 0 0 0 0 0 0 0 akhi Mitchell 0-0 0-0 0-0 0 0 0 0 1 0 akhi Mitchell 0-0 0-0 0-0 0 0 0 0 1 0 akhi Mitchell 3-9 2-6 0-0 0 1 1 2 8 avam | evon Brazile f 1-5 0-2 6-8 0 5 5 2 8 0 handler Lawson f 1-1 0-0 0-2 0 5 5 5 2 4 IEIlis g 3-11 1-3 8-8 0 6 6 1 15 2 2 4 15 2 4 7 1 5 6 4 7 7 1 5 6 4 7 7 1 3 0 < | evon Brazile r 1-5 0-2 6-8 0 5 5 2 8 0 1 handler Lawson r 1-1 0-0 0-2 0 5 5 5 2 4 0 1 lEllis g 3-11 1-3 8-8 0 6 6 1 15 2 3 avonte Davis g 3-6 1-3 0-0 1 5 6 4 7 1 0 avonte Davis g 8-15 2-3 17-22 0 5 5 3 35 0 3 evon Mark g 8-15 2-3 17-22 0 5 5 3 35 0 3 evon Menifield Jr. 1-4 1-2 0-0 0 1 1 4 3 2 0 0 0 2 4 0 0 0 0 0 0 0 0 0 0 0 0 0 0 | evon Brazile r 1-5 0-2 6-8 0 5 5 2 8 0 1 1 1 handler Lawson r 1-1 0-0 0-2 0 5 5 5 2 4 0 1 1 Ellis g 3-11 1-3 8-8 0 6 6 1 15 2 3 0 0 2 2 0 0 5 5 5 2 2 4 0 1 1 1 1 1 1 1 1 1 1 1 1 1 1 1 1 1 1 | evon Brazile |

FG % 1st Half: 14-26 53.8% 2nd half: 6-25 24.0% 3FG % 1st Half: 5-10 50.0% 2nd half: 2-9 22.2% FT % 1st Half: 13-14 92.9% 2nd half: 18-26 69.2% Game: 20-51 39.2%

Officials: Olandis Poole, Doug Shows, Terry Oglesby Technical fouls: Texas A&M-None. Arkansas-Makhi Mitchell. Attendance: 19200

| Score by periods | 1st | 2nd | Total |
|------------------|-----|-----|-------|
| Texas A&M | 32 | 45 | 77 |
| Arkansas | 46 | 32 | 78 |

Last FG - TA&M 2nd-00:07. ARK 2nd-00:01. Largest lead - TA&M by 1 2nd-00:07, ARK by 20 1st-08:01. TA&M led for 00:00. ARK led for 38:06. Game was tied for 01:48.

Bench 20 11 Points TA&M

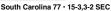
Score tied - 1 time





RV/-- South Carolina

39 38 27 37



| | | Total | 3-Ptr | | Re | boun | ds | | | | | | | |
|----|----------------------|--------|--------|--------|-----|------|-----|----|----|-----|----|-----|-----|-----|
| ## | Player | FG-FGA | FG-FGA | FT-FTA | Off | Def | Tot | PF | TP | Α | TO | Blk | Stl | Min |
| 02 | B.J. Mack | 6-10 | 3-4 | 3-5 | 1 | 8 | 9 | 1 | 18 | 3 | 0 | 0 | 0 | 24 |
| 30 | Collin Murray-Boyles | 4-9 | 0-0 | 3-3 | 2 | 2 | 4 | 1 | 11 | 2 | 1 | 1 | 0 | 23 |
| 05 | Meechie Johnson | 2-7 | 2-3 | 2-3 | 0 | 7 | 7 | 1 | 8 | 2 | 2 | 0 | 0 | 32 |
| 12 | Zachary Davis | 5-8 | 0-1 | 2-2 | 1 | 3 | 4 | 4 | 12 | 0 | 1 | 0 | 0 | 26 |
| 55 | Ta'lon Cooper | 4-5 | 3-3 | 0-0 | 0 | 4 | 4 | 1 | 11 | 5 | 1 | 0 | 0 | 36 |
| 01 | Jacobi Wright | 2-7 | 1-5 | 0-0 | 0 | 0 | 0 | 3 | 5 | 5 | 0 | 0 | 0 | 27 |
| 04 | Stephen Clark | 0-0 | 0-0 | 1-2 | 2 | 2 | 4 | 3 | 1 | - 1 | 1 | 0 | 0 | 13 |
| 15 | Morris Ugusuk | 2-4 | 0-2 | 1-2 | 0 | 0 | 0 | 1 | 5 | 0 | 1 | 0 | 0 | 9 |
| 33 | Josh Gray | 3-4 | 0-0 | 0-0 | 1 | 3 | 4 | 1 | 6 | 2 | 2 | 0 | 1 | 10 |
| | Team | | | | 1 | 2 | 3 | | | | 1 | | | |
| | Totals | 28-54 | 9-18 | 12-17 | 8 | 31 | 39 | 16 | 77 | 20 | 10 | 1 | 1 | 200 |

FG % 1st Half: 12-28 42.9% 3FG % 1st Half: 5-12 41.7% FT % 1st Half: 10-13 76.9% 2nd half: 16-26 2nd half: 4-6 2nd half: 2-4 61.5% 66.7% 50.0% Game: 28-54 Game: 9-18 Game: 12-17

Rehounds

Arkansas 64 · 10-8,1-4 SEC

| | | | rotai | 3-Ptr | | . He | Doun | us . | | | | | | | |
|----|---------------------|---|--------|--------|--------|------|------|------|----|----|---|-----|-----|-----|-----|
| ## | Player | | FG-FGA | FG-FGA | FT-FTA | Off | Def | Tot | PF | TP | Α | TO | Blk | StI | Min |
| 02 | Trevon Brazile | f | 1-3 | 0-1 | 1-2 | 0 | 6 | 6 | 1 | 3 | 0 | 0 | 1 | 1 | 25 |
| 08 | Chandler Lawson | f | 2-6 | 0-1 | 0-0 | 1 | 6 | 7 | 3 | 4 | 1 | 0 | 1 | 0 | 25 |
| 03 | El Ellis | g | 3-9 | 1-2 | 2-2 | 1 | 1 | 2 | 2 | 9 | 2 | - 1 | 0 | 0 | 24 |
| 04 | Davonte Davis | g | 3-13 | 0-4 | 2-2 | 0 | 3 | 3 | 1 | 8 | 1 | 0 | 0 | 1 | 34 |
| 12 | Tramon Mark | g | 6-13 | 2-3 | 4-4 | 0 | 2 | 2 | 2 | 18 | 1 | - 1 | 0 | 1 | 32 |
| 00 | Khalif Battle | | 1-3 | 1-2 | 0-0 | 0 | 0 | 0 | 0 | 3 | 0 | 0 | 0 | 0 | 5 |
| 01 | Keyon Menifield Jr. | | 1-2 | 0-1 | 0-0 | 0 | 0 | 0 | 0 | 2 | 0 | 0 | 0 | 0 | 2 |
| 05 | Joseph Pinion | | 1-1 | 0-0 | 0-0 | 1 | 0 | 1 | 0 | 2 | 0 | 0 | 0 | 0 | 2 |
| 06 | Layden Blocker | | 0-2 | 0-0 | 0-0 | 1 | 0 | 1 | 0 | 0 | 1 | 0 | 0 | 1 | 18 |
| 07 | Denijay Harris | | 0-0 | 0-0 | 0-0 | 0 | 0 | 0 | 0 | 0 | 0 | 0 | 0 | 0 | 1 |
| 11 | Jalen Graham | | 1-1 | 0-0 | 1-2 | 0 | 0 | 0 | 2 | 3 | 1 | - 1 | 1 | 0 | 6 |
| 15 | Makhi Mitchell | | 2-3 | 0-0 | 0-0 | 0 | 1 | 1 | 3 | 4 | 1 | 1 | 0 | 0 | 5 |
| 24 | Jeremiah Davenport | | 2-6 | 1-4 | 3-4 | 1 | 0 | 1 | 3 | 8 | 1 | 1 | 0 | 0 | 21 |
| | Team | | | | | 3 | 0 | 3 | | | | | | | |
| | Totals | | 23-62 | 5-18 | 13-16 | 8 | 19 | 27 | 17 | 64 | 9 | 5 | 3 | 4 | 200 |

3.Ptr

FG % 1st Half: 11-31 35.5% 2nd half: 12-31 3FG % 1st Half: 2-8 25.0% 2nd half: 3-10 FT % 1st Half: 3-4 75.0% 2nd half: 10-12 38.7% 30.0% 83.3% Game: 23-62 Game: 5-18 Game: 13-16

Officials: Lucas Santos.Mike Nance.Don Daily Technical fouls: South Carolina-None, Arkansas-None Attendance: 19200

| Score by periods | 1st | 2nd | Total |
|------------------|-----|-----|-------|
| South Carolina | 39 | 38 | 77 |
| Arkansas | 27 | 37 | 64 |

Last FG - USC 2nd-00:29, ARK 2nd-00:04. Largest lead - USC by 19 2nd-10:03, ARK None. USC led for 39:19. ARK led for 00:00. Game was tied for 00:41.

In Paint 38 32 2nd Fast Chance Break 5 7 14 8





51 ARKANSAS RV/RV Ole Miss

26 25 38 39

Jan. 24, 2024 • Oxford, Miss. • The Pavilion

51 77 l







2nd half: 14-32

6/6 Kentucky ARKANSAS

24 39 26 31

USC

63 57



Deadhall

Arkansas 51 · 10-9.1-5 SEC

| | | | Total | 3-Ptr | | Re | boun | ds | | | | | | | |
|----|---|-------|------------|---------------------------------|--------|-----|------------------------|-----|----------------------|----|-----|-----|-----|-----|---------------------------|
| ## | Player | | FG-FGA | FG-FGA | FT-FTA | Off | Def | Tot | PF | TP | Α | TO | Blk | Stl | Min |
| 07 | Denijay Harris | f | 1-1 | 0-0 | 0-0 | - 1 | 0 | 1 | 0 | 2 | 0 | 0 | 1 | 0 | 13 |
| 08 | Chandler Lawson | f | 1-2 | 0-0 | 0-0 | 0 | 0 | 0 | 0 | 2 | 0 | 0 | 0 | 1 | 6 |
| 00 | Khalif Battle | g | 2-9 | 1-5 | 6-7 | 1 | 3 | 4 | 1 | 11 | 2 | 1 | 1 | 0 | 27 |
| 01 | Keyon Menifield Jr. | g | 3-10 | 1-3 | 0-0 | 0 | - 1 | 1 | 1 | 7 | - 1 | - 1 | 0 | 1 | 24 |
| 04 | Davonte Davis | g | 0-1 | 0-0 | 0-0 | 0 | 0 | 0 | 0 | 0 | 0 | 1 | 0 | 0 | 7 |
| 02 | Trevon Brazile | | 0-1 | 0-1 | 3-4 | 1 | 3 | 4 | 0 | 3 | 0 | 3 | 0 | 1 | 12 |
| 03 | El Ellis | | 1-4 | 0-2 | 0-0 | 1 | 2 | 3 | 0 | 2 | - 1 | 2 | 0 | 0 | 24 |
| 05 | Joseph Pinion | | 3-6 | 2-5 | 2-2 | 0 | - 1 | 1 | 3 | 10 | 2 | 0 | 3 | 0 | 22 |
| 06 | Layden Blocker | | 0-5 | 0-1 | 0-0 | 0 | 2 | 2 | 1 | 0 | 3 | 0 | 1 | 0 | 18 |
| 10 | Baye Fall | | 0-0 | 0-0 | 1-3 | - 1 | 0 | 1 | 0 | 1 | 0 | - 1 | 0 | 0 | 6 |
| 11 | Jalen Graham | | 3-3 | 0-0 | 0-2 | 2 | 0 | 2 | 3 | 6 | 2 | 0 | - 1 | 0 | 13 |
| 15 | Makhi Mitchell | | 2-4 | 0-0 | 0-0 | 1 | 0 | 1 | 3 | 4 | 0 | - 1 | - 1 | 0 | 12 |
| 24 | Jeremiah Davenport | | 1-5 | 1-5 | 0-0 | 0 | 3 | 3 | 1 | 3 | 2 | 2 | 0 | 0 | 16 |
| | Team | | | | | 1 | 4 | 5 | | | | 2 | | | |
| | Totals | | 17-51 | 5-22 | 12-18 | 9 | 19 | 28 | 13 | 51 | 13 | 14 | 8 | 3 | 200 |
| | FG % 1st Half: 8-21 38.1
3FG % 1st Half: 2-8 25.0
FT % 1st Half: 8-9 88.9 | 1% 2n | nd half: 3 | -30 30.0
-14 21.4
-9 44.4 | 4% Gai | me: | 17-51
5-22
12-18 | 2 | 3.3%
2.7%
6.7% | | | | | | Deadball
lebounds
4 |

Ole Miss 77 • 16-3,3-3 SEC

| | | | Total | 3-Ptr | | Re | boun | ds | | | | | | | |
|----|----------------------|---------|-------------|----------|--------|-----|-------|-----|------|----|-----|-----|-----|-----|----------|
| ## | Player | | FG-FGA | FG-FGA | FT-FTA | Off | Def | Tot | PF | TP | Α | TO | Blk | Stl | Min |
| 04 | Jaemyn Brakefield | f | 4-10 | 1-5 | 2-2 | 1 | 3 | 4 | 3 | 11 | 3 | 4 | 0 | 0 | 29 |
| 33 | Moussa Cisse | С | 1-2 | 0-0 | 0-0 | 4 | 3 | 7 | 3 | 2 | - 1 | 0 | 0 | 2 | 16 |
| 05 | Jaylen Murray | g | 8-15 | 3-6 | 2-2 | 0 | - 1 | 1 | 0 | 21 | 3 | - 1 | 0 | 2 | 33 |
| 07 | Allen Flanigan | g | 5-12 | 0-2 | 0-0 | 1 | 10 | 11 | 2 | 10 | 3 | - 1 | 0 | 2 | 26 |
| 11 | Matthew Murrell | g | 7-13 | 2-4 | 2-2 | 0 | 4 | 4 | 2 | 18 | 2 | 0 | 2 | 0 | 31 |
| 00 | Brandon Murray | | 1-5 | 1-1 | 1-2 | 2 | - 1 | 3 | 3 | 4 | 3 | - 1 | 0 | - 1 | 26 |
| 01 | Austin Nunez | | 0-1 | 0-0 | 0-0 | 0 | 2 | 2 | 0 | 0 | 2 | 0 | - 1 | - 1 | 13 |
| 02 | TJ Caldwell | | 1-2 | 0-0 | 0-0 | 0 | - 1 | 1 | 0 | 2 | 0 | 0 | 0 | 0 | 4 |
| 03 | Jamarion Sharp | | 4-4 | 0-0 | 1-2 | 4 | - 1 | 5 | 3 | 9 | 0 | - 1 | 3 | 0 | 17 |
| 25 | Rashaud Marshall | | 0-1 | 0-0 | 0-0 | 0 | 0 | 0 | 1 | 0 | 0 | 0 | 0 | 0 | 3 |
| 30 | Cole McGrath | | 0-1 | 0-1 | 0-0 | 0 | 0 | 0 | 0 | 0 | 0 | 0 | 0 | 0 | 1 |
| 55 | Cam Brent | | 0-0 | 0-0 | 0-0 | 0 | 0 | 0 | 0 | 0 | 0 | 0 | 0 | 0 | 1 |
| | Team | | | | | 4 | - 1 | 5 | | | | 1 | | | |
| | Totals | | 31-66 | 7-19 | 8-10 | 16 | 27 | 43 | 17 | 77 | 17 | 9 | 6 | 8 | 200 |
| | FG % 1st Half: 14-31 | 45.2% 2 | nd half: 17 | -35 48. | 6% Gai | me: | 31-66 | 4 | 7.0% | | | | | | Deadball |
| 3 | FG % 1st Half: 4-10 | 40.0% 2 | nd half: 3 | 33. | 3% Gai | me: | 7-19 | 3 | 6.8% | | | | | F | Rebound: |
| | FT % 1st Half: 6-8 | 75.0% 2 | nd half: 2 | 2-2 100. | 0% Gai | me: | 8-10 | 8 | 0.0% | | | | | | 2 |
| | | | | | | | | | | | | | | | |

Officials: Robe Rorke, Vladimir Voyard-Tadal, Bart Lenox Technical fouls: Arkansas-None. Ole Miss-None. Attendance: 8207

| Score by periods | 1st | 2nd | Total |
|------------------|-----|-----|-------|
| Arkansas | 26 | 25 | 51 |
| Ole Mice | 38 | 39 | 77 |

Last FG - ARK 2nd-00:27, OM 2nd-02:05. Largest lead - ARK None, OM by 29 2nd-02:05. ARK led for 00:00. OM led for 39:39. Game was tied for 00:21.

In Paint 20 38
 Off T/O
 2nd Chance
 Fast Break Break 9
 Bench 2

 4
 9
 2
 29

 22
 17
 12
 15

Kentucky 63 · 15-4,5-2 SEC

| | | Total | 3-Ptr | | Re | boun | ds | | | | | | | |
|----|-----------------|--------|--------|--------|-----|------|-----|----|----|----|-----|-----|-----|-----|
| ## | Player | FG-FGA | FG-FGA | FT-FTA | Off | Def | Tot | PF | TP | Α | TO | Blk | Stl | Min |
| 02 | Aaron Bradshaw | 0-1 | 0-0 | 0-0 | 1 | 2 | 3 | 3 | 0 | 1 | 0 | 0 | 0 | 12 |
| 04 | Tre Mitchell | 3-10 | 3-6 | 1-2 | 1 | 10 | 11 | 3 | 10 | 2 | - 1 | 1 | 2 | 33 |
| 03 | Adou Thiero | 0-5 | 0-0 | 1-2 | 3 | 3 | 6 | 3 | 1 | 0 | 0 | 1 | 0 | 12 |
| 12 | Antonio Reeves | 9-20 | 4-8 | 2-3 | 0 | 4 | 4 | 2 | 24 | 1 | 3 | 0 | 2 | 37 |
| 21 | D.J. Wagner | 3-10 | 0-2 | 2-2 | 0 | 1 | 1 | 2 | 8 | 3 | 2 | 0 | 0 | 34 |
| 01 | Justin Edwards | 0-1 | 0-0 | 0-0 | 0 | - 1 | 1 | 1 | 0 | 1 | 1 | 0 | 0 | 9 |
| 15 | Reed Sheppard | 5-12 | 2-3 | 2-3 | 0 | 4 | 4 | 2 | 14 | 5 | 1 | 1 | 4 | 35 |
| 33 | Ugonna Onyenso | 3-4 | 0-1 | 0-0 | 2 | 2 | 4 | 3 | 6 | 0 | 1 | 3 | 0 | 25 |
| 44 | Zvonimir Ivisic | 0-0 | 0-0 | 0-0 | 0 | 2 | 2 | 0 | 0 | 0 | 0 | 0 | 0 | 3 |
| | Team | | | | 1 | 2 | 3 | | | | | | | |
| | Totals | 23-63 | 9-20 | 8-12 | 8 | 31 | 39 | 19 | 63 | 13 | 9 | 6 | 8 | 200 |
| | | | | | | | | | | | | | | |

43.8%

Game: 23-63

Arkansas 57 · 10-10,1-6 SEC

29.0%

FG % 1st Half: 9-31

| | | | Total | 3-Ptr | | Re | boun | ds . | | | | | | | |
|----|--------------------|---|--------|--------|--------|-----|------|------|----|----|-----|-----|-----|-----|-----|
| ## | Player | | FG-FGA | FG-FGA | FT-FTA | Off | Def | Tot | PF | TP | Α | TO | Blk | Stl | Min |
| 08 | Chandler Lawson | f | 2-5 | 1-2 | 0-0 | 0 | 7 | 7 | 3 | 5 | 2 | 1 | 2 | 0 | 26 |
| 11 | Jalen Graham | f | 4-7 | 0-0 | 0-0 | 0 | 2 | 2 | 4 | 8 | 0 | 2 | 1 | 1 | 18 |
| 00 | Khalif Battle | g | 3-10 | 2-6 | 3-4 | 1 | 4 | 5 | 2 | 11 | 2 | - 1 | 1 | 1 | 34 |
| 03 | El Ellis | g | 3-10 | 1-2 | 0-0 | 0 | 3 | 3 | -1 | 7 | - 1 | 5 | - 1 | 0 | 32 |
| 12 | Tramon Mark | g | 5-17 | 0-4 | 1-2 | 1 | 7 | 8 | 2 | 11 | 3 | 3 | 0 | 2 | 37 |
| 05 | Joseph Pinion | | 0-1 | 0-1 | 0-0 | 0 | 0 | 0 | 0 | 0 | 0 | 0 | 0 | 0 | 2 |
| 06 | Layden Blocker | | 1-3 | 0-2 | 0-0 | 0 | 0 | 0 | 3 | 2 | 0 | 0 | 0 | 0 | 5 |
| 15 | Makhi Mitchell | | 2-5 | 0-0 | 8-10 | 4 | 9 | 13 | 0 | 12 | - 1 | - 1 | 4 | 1 | 33 |
| 24 | Jeremiah Davenport | | 0-2 | 0-2 | 1-2 | 0 | 0 | 0 | 0 | 1 | 0 | 0 | 0 | 0 | 13 |
| | Team | | | | | 5 | - 1 | 6 | | | | | | | |
| | Totals | | 20-60 | 4-19 | 13-18 | 11 | 33 | 44 | 15 | 57 | 9 | 13 | 9 | 5 | 200 |

FG % 1st Half: 9-31 3FG % 1st Half: 2-10 29.0% 2nd half: 11-29 37.9% 20.0% 2nd half: 2-9 22.2% Game: 4-19 Rebounds FT % 1st Half: 6-9 66.7% 2nd half: 77.8% 13-18 72.2%

Officials: Patrick Evans, Joe Lindsay, Chuck Jones Technical fouls: Kentucky-None. Arkansas-None. Attendance: 19200

| Score by periods | 1st | 2nd | Total |
|------------------|-----|-----|-------|
| Kentucky | 24 | 39 | 63 |
| Arkansas | 26 | 31 | 57 |

Last FG - UK 2nd-01:27, ARK 2nd-00:01. Largest lead - UK by 10 2nd-00:39, ARK by 10 1st-09:32. UK led for 10:45. ARK led for 25:43. Game was tied for 03:32.

Score tied - 3 times. Lead changed - 5 times







47 44 28 56





Feb. 3, 2024 • Baton Rouge, La. • Maravich Center

74 ARK ARKANSAS 30 44 45 50 95

Arkansas 91 · 11-10,2-6 SEC

| | | | Total | 3-Ptr Rebounds | | | | | | | | | | | |
|----|--|----|------------|------------------------------------|--------|-----|-----------------------|-----|----------------------|----|----|----|-----|-----|---------------------------|
| ## | Player | | FG-FGA | FG-FGA | FT-FTA | Off | Def | Tot | PF | TP | Α | TO | Blk | Stl | Min |
| 08 | Chandler Lawson | f | 3-4 | 0-0 | 0-0 | 2 | 1 | 3 | 0 | 6 | 0 | 0 | 0 | 0 | 16 |
| 11 | Jalen Graham | f | 6-11 | 0-0 | 1-2 | 1 | 0 | 1 | 5 | 13 | 4 | 3 | 3 | 4 | 26 |
| 00 | Khalif Battle | g | 2-6 | 2-2 | 0-0 | 0 | 3 | 3 | 3 | 6 | 2 | 1 | 0 | 2 | 15 |
| 06 | Layden Blocker | g | 2-2 | 0-0 | 5-6 | 3 | 0 | 3 | 2 | 9 | 2 | 3 | 0 | 1 | 29 |
| 12 | Tramon Mark | g | 8-13 | 0-0 | 6-8 | 0 | 4 | 4 | 4 | 22 | 1 | 3 | 2 | 3 | 34 |
| 01 | Keyon Menifield Jr. | | 4-11 | 2-3 | 6-6 | 0 | 2 | 2 | 0 | 16 | 3 | 1 | 0 | 0 | 32 |
| 15 | Makhi Mitchell | | 8-13 | 0-0 | 3-4 | 5 | 9 | 14 | 3 | 19 | 2 | 2 | 0 | 0 | 34 |
| 24 | Jeremiah Davenport | | 0-1 | 0-1 | 0-0 | 0 | 3 | 3 | 4 | 0 | 0 | 2 | 1 | 0 | 14 |
| | Team | | | | | 1 | 1 | 2 | | | | | | | |
| | Totals | | 33-61 | 4-6 | 21-26 | 12 | 23 | 35 | 21 | 91 | 14 | 15 | 6 | 10 | 200 |
| 3 | FG % 1st Half: 19-32 59.4%
BFG % 1st Half: 3-4 75.0%
FT % 1st Half: 6-6 100.0% | 2r | nd half: 1 | 1-29 48.0
1-2 50.0
3-20 75.0 | 0% Gai | ne: | 33-61
4-6
21-26 | 6 | 4.1%
6.7%
0.8% | | | | | | Deadball
lebounds
5 |

Missouri 84 · 8-13,0-8 SEC

| | | | Total | 3-Ptr | | | | | | | | | | | |
|----|---------------------|---|--------|--------|--------|-----|-----|-----|----|-----|-----|-----|-----|-----|-----|
| ## | Player | | FG-FGA | FG-FGA | FT-FTA | Off | Def | Tot | PF | TP | Α | TO | Blk | Stl | Min |
| 00 | Jordan Butler | f | 1-2 | 0-1 | 2-2 | - 1 | 2 | 3 | 1 | 4 | 0 | 0 | 0 | 0 | 12 |
| 35 | Noah Carter | f | 2-5 | 2-3 | 0-0 | 1 | 1 | 2 | 3 | 6 | 0 | 1 | 1 | - 1 | 16 |
| 02 | Tamar Bates | g | 9-18 | 1-3 | 10-10 | 2 | 1 | 3 | 1 | 29 | 3 | 6 | 0 | 5 | 39 |
| 10 | Nick Honor | g | 2-4 | 2-2 | 0-0 | 1 | 0 | 1 | 3 | 6 | - 1 | - 1 | 0 | 0 | 28 |
| 55 | Sean East II | g | 3-8 | 1-2 | 4-4 | - 1 | 5 | 6 | 4 | 11 | 7 | 6 | 1 | 0 | 36 |
| 04 | Curt Lewis | | 2-6 | 1-2 | 1-2 | 1 | 0 | 1 | 3 | 6 | 0 | - 1 | 0 | 0 | 14 |
| 14 | Anthony Robinson II | | 3-7 | 2-5 | 2-2 | 0 | 0 | 0 | 3 | 10 | 1 | 0 | 0 | 3 | 20 |
| 23 | Aidan Shaw | | 2-4 | 0-0 | 0-0 | 0 | - 1 | 1 | 2 | 4 | 0 | 0 | 0 | 0 | 13 |
| 45 | Mabor Majak | | 0-0 | 0-0 | 1-2 | 1 | 3 | 4 | 1 | - 1 | 0 | - 1 | 1 | 0 | 8 |
| 75 | Connor Vanover | | 3-5 | 1-2 | 0-0 | 2 | 2 | 4 | 2 | 7 | 1 | 1 | 1 | 0 | 14 |
| | Team | | | | | - 1 | 0 | 1 | | | | 1 | | | |
| | Totals | | 27-59 | 10-20 | 20-22 | 11 | 15 | 26 | 23 | 84 | 13 | 18 | 4 | 9 | 200 |

FG % 1st Half: 9-28 32.1% 2nd half: 18-31 58.1% 3FG % 1st Half: 4-9 44.4% 2nd half: 6-11 54.5% FT % 1st Half: 6-6 100.0% 2nd half: 14-16 87.5% Game: 27-59 Game: 10-20 Game: 20-22

Officials: Olandis Poole, Jeffrey Anderson, K.B. Burdett Jr. Technical fouls: Arkansas-None. Missouri-None. Attendance: 11020

| Score by periods | 1st | 2nd | Total |
|------------------|-----|-----|-------|
| Arkansas | 47 | 44 | 91 |
| Missouri | 28 | 56 | 84 |

Last FG - ARK 2nd-01:49, MIZ 2nd-00:07. Largest lead - ARK by 23 2nd-17:23, MIZ by 2 1st-19:11. ARK led for 37:18. MIZ led for 00:19. Game was tied for 02:23.

| | In | Off | 2nd | Fast | |
|--------|-------|-----|--------|-------|-------|
| Points | Paint | T/O | Chance | Break | Bench |
| ARK | 56 | 25 | 15 | 19 | 35 |
| MIZ | 30 | 15 | 17 | 16 | 28 |

Score tied - 2 times. Lead changed - 1 time.







29 34 44 Feb. 10, 2024 • Fayetteville, Ark. • Bud Walton Arena







Rebounds

Deadball Rebounds 0,1



GAME 23

| | | Total | J-P11 | | . ne | Doun | us . | | | | | | | |
|----|---------------------|--------|--------|--------|------|------|------|----|----|----|----|-----|-----|-----|
| ## | Player | FG-FGA | FG-FGA | FT-FTA | Off | Def | Tot | PF | TP | Α | TO | Blk | Stl | Min |
| 54 | Russel Tchewa c | 3-4 | 0-0 | 4-5 | 3 | 1 | 4 | 4 | 10 | 3 | 6 | 0 | 0 | 24 |
| 01 | Jabri Abdur-Rahim g | 2-6 | 0-4 | 0-0 | 0 | 2 | 2 | 2 | 4 | 1 | 3 | 1 | 1 | 30 |
| 03 | Noah Thomasson g | 2-8 | 0-3 | 0-0 | 0 | 3 | 3 | 2 | 4 | 0 | 0 | 0 | 0 | 24 |
| 04 | Silas Demary Jr. g | 7-10 | 1-1 | 4-5 | 0 | 0 | 0 | 2 | 19 | 3 | 1 | 1 | 2 | 29 |
| 11 | Justin Hill g | 3-6 | 1-1 | 11-12 | 0 | 0 | 0 | 1 | 18 | 3 | 2 | 0 | 0 | 27 |
| 00 | Blue Cain | 1-6 | 1-5 | 0-0 | 0 | 2 | 2 | 1 | 3 | 0 | 0 | 0 | 1 | 20 |
| 05 | Frank Anselem-Ibe | 0-0 | 0-0 | 0-0 | 0 | 0 | 0 | 0 | 0 | 0 | 0 | 0 | 0 | 4 |
| 13 | Dylan James | 3-6 | 1-2 | 0-0 | 2 | 1 | 3 | 1 | 7 | 0 | 0 | 0 | 0 | 14 |
| 15 | RJ Melendez | 1-4 | 0-2 | 0-0 | 0 | 4 | 4 | 1 | 2 | 0 | 0 | 0 | 1 | 16 |
| 23 | Jalen DeLoach | 4-4 | 0-0 | 0-1 | 1 | 3 | 4 | 3 | 8 | 0 | 2 | 0 | 0 | 12 |
| | Team | | | | 2 | 3 | 5 | | | | | | | |
| | Totals | 26-54 | 4-18 | 19-23 | 8 | 19 | 27 | 17 | 75 | 10 | 14 | 2 | 5 | 200 |
| | | | | | | | | | | | | | | |

FG % 1st Half: 10-28 35.7% 2nd half: 16-26 61.5% 3FG % 1st Half: 1-12 FT % 1st Half: 8-10 8.3% 80.0% 2nd half: 3-6 2nd half: 11-13

Arkansas 78 · 12-11,3-7 SEC

| | | | Total | 3-Ptr | | Re | boun | ds | | | | | | | |
|----|---------------------|---|--------|--------|--------|-----|------|-----|----|-----|----|----|-----|-----|-----|
| ## | Player | | FG-FGA | FG-FGA | FT-FTA | Off | Def | Tot | PF | TP | Α | TO | Blk | Stl | Min |
| 08 | Chandler Lawson | f | 2-2 | 0-0 | 0-0 | 0 | 0 | 0 | 3 | 4 | 0 | 0 | 0 | 0 | 7 |
| 03 | El Ellis | g | 6-11 | 3-6 | 0-0 | 0 | 5 | 5 | 1 | 15 | 3 | 1 | 0 | 3 | 37 |
| 06 | Layden Blocker | g | 1-2 | 0-1 | 0-0 | 1 | 0 | 1 | 1 | 2 | 0 | 1 | 0 | 0 | 7 |
| 12 | Tramon Mark | g | 4-8 | 0-0 | 5-8 | 0 | 5 | 5 | 1 | 13 | 2 | 2 | 2 | 3 | 39 |
| 24 | Jeremiah Davenport | g | 0-0 | 0-0 | 0-0 | 0 | 0 | 0 | 0 | 0 | 0 | 1 | 0 | 0 | 3 |
| 00 | Khalif Battle | | 0-1 | 0-1 | 0-0 | 0 | 0 | 0 | 1 | 0 | 0 | 0 | 0 | 0 | 3 |
| 01 | Keyon Menifield Jr. | | 6-11 | 1-5 | 2-2 | 1 | 3 | 4 | 3 | 15 | 1 | 5 | 1 | 1 | 30 |
| 04 | Davonte Davis | | 1-1 | 1-1 | 1-2 | 1 | 3 | 4 | 2 | 4 | 3 | 1 | 0 | 2 | 35 |
| 11 | Jalen Graham | | 4-7 | 0-0 | 3-6 | 1 | 2 | 3 | 1 | -11 | 0 | 0 | 0 | 0 | 14 |
| 15 | Makhi Mitchell | | 4-6 | 0-0 | 6-8 | 1 | 4 | 5 | 2 | 14 | 1 | 1 | 3 | 0 | 25 |
| | Team | | | | | 0 | 1 | 1 | | | | | | | |
| | Totals | | 28-49 | 5-14 | 17-26 | 5 | 23 | 28 | 15 | 78 | 10 | 12 | 6 | 9 | 200 |

FG % 1st Half: 14-30 46.7% 2nd half: 14-19 73.7% 3FG % 1st Half: 2-6 33.3% 2nd half: 3-8 37.5% FT % 1st Half: 4-6 66.7% 2nd half: 13-20 65.0%

Officials: Rob Rorke, Owen Shortt, Steven Anderson Technical fouls: Georgia-None. Arkansas-None. Attendance: 19200

| Score by periods | 1st | 2nd | Total |
|------------------|-----|-----|-------|
| Georgia | 29 | 46 | 75 |
| Arkansas | 34 | 44 | 78 |

Last FG - UGA 2nd-01:18, ARK 2nd-00:54. Largest lead - UGA by 4 1st-15:07, ARK by 12 2nd-17:38. UGA led for 07:05. ARK led for 25:10. Game was tied for 07:45.

Chance Break 11 15 7 19

Score tied - 15 times. Lead changed - 10 times

Arkaneae 74 • 11-11 2-7 SEC

| | | | Total | 3-Ptr | | Re | boun | ds | | | | | | | |
|----|--|----|------------|-----------------------|--------|-----|---------------|-----|--------------|----|-----|-----|-----|-----|---------------------------|
| ## | Player | | FG-FGA | FG-FGA | FT-FTA | Off | Def | Tot | PF | TP | Α | TO | Blk | StI | Min |
| 08 | Chandler Lawson | f | 2-4 | 1-1 | 1-4 | 1 | 1 | 2 | 1 | 6 | 0 | 1 | 0 | 0 | 20 |
| 11 | Jalen Graham | f | 8-14 | 0-1 | 2-3 | 1 | 3 | 4 | 3 | 18 | - 1 | 2 | 2 | 2 | 30 |
| 00 | Khalif Battle | g | 0-3 | 0-2 | 0-0 | 0 | 1 | - 1 | 0 | 0 | 0 | 0 | 0 | - 1 | 9 |
| 06 | Layden Blocker | g | 2-6 | 0-0 | 5-10 | 1 | 2 | 3 | 2 | 9 | 3 | - 1 | 0 | 2 | 26 |
| 12 | Tramon Mark | g | 7-13 | 1-3 | 5-5 | 2 | 4 | 6 | 2 | 20 | 0 | 1 | 1 | 2 | 34 |
| 01 | Keyon Menifield Jr. | | 1-5 | 0-2 | 2-3 | 0 | - 1 | - 1 | 1 | 4 | - 1 | 2 | 0 | 0 | 21 |
| 05 | Joseph Pinion | | 0-2 | 0-1 | 2-2 | 0 | 2 | 2 | 1 | 2 | 0 | 0 | 0 | 0 | 9 |
| 07 | Denijay Harris | | 0-0 | 0-0 | 0-0 | 0 | - 1 | - 1 | 3 | 0 | 0 | 0 | 0 | 0 | - 11 |
| 15 | Makhi Mitchell | | 3-4 | 0-0 | 4-4 | 0 | 3 | 3 | 3 | 10 | 4 | 2 | 0 | - 1 | 29 |
| 21 | Cade Arbogast | | 0-0 | 0-0 | 0-0 | 0 | 0 | 0 | 0 | 0 | 0 | 0 | 0 | 0 | 0+ |
| 24 | Jeremiah Davenport | | 1-4 | 1-3 | 2-2 | 1 | 2 | 3 | 4 | 5 | - 1 | 1 | 0 | 0 | 11 |
| 45 | Lawson Blake | | 0-0 | 0-0 | 0-0 | 0 | 0 | 0 | 0 | 0 | 0 | 0 | 0 | 0 | 0+ |
| | Team | | | | | 3 | 1 | 4 | | | | 2 | | | |
| | Totals | | 24-55 | 3-13 | 23-33 | 9 | 21 | 30 | 20 | 74 | 10 | 12 | 3 | 8 | 200 |
| 3 | FG % 1st Half: 11-28 39.3%
FG % 1st Half: 1-7 14.3% | 2r | nd half: 2 | 3-27 48.
2-6 33.0 | 3% Gai | ne: | 24-55
3-13 | 2 | 3.6% | | | | | | Deadball
Rebounds
6 |
| | FG % 1st Half: 1-7 14.3%
FT % 1st Half: 7-9 77.8% | | | 2-6 33.0
3-24 66.1 | | | 3-13
23-33 | | 3.1%
9.7% | | | | | | |

LSU 95 · 12-9.4-4 SEC

| | | | Total | 3-Ptr | | Re | boun | ds | | | | | | | |
|----|---------------------------|------|-------------|-----------|--------|-------|-------|-----|------|----|-----|-----|-----|-----|----------|
| ## | Player | | FG-FGA | FG-FGA | FT-FTA | Off | Def | Tot | PF | TP | Α | TO | Blk | StI | Min |
| 13 | Jalen Reed | f | 3-7 | 0-1 | 1-1 | 1 | 6 | 7 | 4 | 7 | 0 | 1 | 2 | 0 | 22 |
| 09 | Will Baker | С | 9-11 | 4-5 | 3-3 | 0 | 2 | 2 | 0 | 25 | - 1 | 0 | - 1 | 0 | 33 |
| 00 | Trae Hannibal | g | 2-2 | 0-0 | 2-2 | 0 | 6 | 6 | 3 | 6 | 4 | 0 | 0 | 2 | 30 |
| 02 | Mike Williams III | g | 4-7 | 4-6 | 1-2 | 0 | - 1 | - 1 | 5 | 13 | 0 | - 1 | - 1 | 0 | 19 |
| 06 | Jordan Wright | g | 1-6 | 1-2 | 10-11 | 2 | 4 | 6 | 2 | 13 | 6 | 2 | 1 | 0 | 29 |
| 03 | Jalen Cook | | 5-8 | 3-5 | 7-7 | 0 | 3 | 3 | 3 | 20 | 3 | - 1 | 0 | 2 | 20 |
| 05 | Mwani Wilkinson | | 0-0 | 0-0 | 0-0 | 0 | 0 | 0 | 1 | 0 | 1 | 0 | 0 | - 1 | 2 |
| 12 | Hunter Dean | | 3-4 | 0-0 | 0-0 | 1 | 1 | 2 | 1 | 6 | 0 | - 1 | 0 | 0 | 7 |
| 14 | Trace Young | | 0-0 | 0-0 | 0-0 | 0 | 0 | 0 | 1 | 0 | 0 | 1 | 0 | 0 | 2 |
| 15 | Tyrell Ward | | 1-5 | 0-2 | 1-2 | 0 | 1 | - 1 | 2 | 3 | 2 | 2 | 1 | 0 | 17 |
| 20 | Derek Fountain | | 1-2 | 0-1 | 0-0 | 0 | 0 | 0 | 3 | 2 | 0 | 1 | 0 | 0 | 17 |
| 25 | Adam Benhayoune | | 0-1 | 0-1 | 0-0 | 0 | 0 | 0 | 0 | 0 | 0 | 0 | 0 | 0 | 2 |
| | Team | | | | | 1 | 2 | 3 | | | | - 1 | | | 1 |
| | Totals | | 29-53 | 12-23 | 25-28 | 5 | 26 | 31 | 25 | 95 | 17 | 11 | 6 | 5 | 200 |
| | FG % 1st Half: 15-24 62.5 | % 2r | nd half: 14 | -29 48. | 3% Ga | me: : | 29-53 | 5 | 4.7% | | | | | , | Deadball |
| | FG % 1st Half: 7-12 58.3° | | | -11 45. | | | 12-23 | | 2.2% | | | | | F | Rebounds |
| | FT % 1st Half: 8-11 72.79 | % 2r | nd half: 17 | '-17 100. | 0% Ga | me: | 25-28 | 8 | 9.3% | | | | | | 1 |
| | | | | | | | | | | | | | | | |

Officials: Jason Baker,Wil Howard,Don Daily Technical fouls: Arkansas-TEAM. LSU-None Attendance: 7880

| Score by periods | 1st | 2nd | Total |
|------------------|-----|-----|-------|
| Arkansas | 30 | 44 | 74 |
| LSU | 45 | 50 | 95 |

Last FG - ARK 2nd-00:00, LSU 2nd-00:58. Largest lead - ARK by 2 1st-19:36, LSU by 28 2nd-02:01. ARK led for 01:39. LSU led for 37:08. Game was tied for 01:13. Off T/O 10 19

Score tied - 1 time. Lead changed - 1 time.

GAME 24 F11 2



92 8/9 Tennessee ARKANSAS Feb. 14, 2024 • Fayetteville, Ark. • Bud Walton Arena

46 46 40 23

92 63



Tennessee 92 · 18-6.8-3 SEC

| | | Total | 3-Ptr | | Re | boun | ds | | | | | | | |
|----|---------------------|--------|--------|--------|-----|------|-----|-----|----|-----|-----|-----|-----|-----|
| ## | Player | FG-FGA | FG-FGA | FT-FTA | Off | Def | Tot | PF | TP | Α | TO | Blk | Stl | Min |
| 00 | Jonas Aidoo | 11-14 | 0-0 | 1-1 | 3 | 9 | 12 | 1 | 23 | 0 | 3 | 0 | 0 | 31 |
| 03 | Dalton Knecht | 7-14 | 1-3 | 7-10 | 1 | 3 | 4 | 2 | 22 | 2 | 2 | 3 | 2 | 32 |
| 05 | Zakai Zeigler | 4-8 | 1-3 | 0-0 | 1 | 2 | 3 | 1 | 9 | 6 | 3 | 0 | 2 | 29 |
| 25 | Santiago Vescovi | 0-3 | 0-3 | 4-4 | 2 | 4 | 6 | 2 | 4 | 2 | - 1 | 0 | 0 | 28 |
| 30 | Josiah-Jordan James | 4-7 | 1-4 | 3-3 | 0 | 3 | 3 | 2 | 12 | 0 | 0 | 0 | - 1 | 25 |
| 01 | Freddie Dilione V | 0-0 | 0-0 | 0-0 | 0 | 0 | 0 | 1 | 0 | 2 | 1 | 0 | 1 | 4 |
| 02 | Jordan Gainey | 6-8 | 2-3 | 3-3 | 0 | 1 | 1 | 2 | 17 | - 1 | - 1 | 0 | 2 | 18 |
| 11 | Tobe Awaka | 1-1 | 0-0 | 1-1 | 0 | 4 | 4 | 2 | 3 | 0 | - 1 | 1 | - 1 | 9 |
| 12 | Cade Phillips | 0-0 | 0-0 | 0-0 | 1 | 1 | 2 | 0 | 0 | 0 | 0 | 0 | 0 | 6 |
| 15 | Jahmai Mashack | 0-2 | 0-1 | 2-2 | 0 | 1 | 1 | 3 | 2 | - 1 | 0 | 0 | 0 | 15 |
| 43 | Cameron Carr | 0-1 | 0-0 | 0-0 | 0 | 0 | 0 | - 1 | 0 | 0 | 0 | 0 | 0 | 3 |
| | Team | | | | 0 | 0 | 0 | | | | | | | |
| | Totals | 33-58 | 5-17 | 21-24 | 8 | 28 | 36 | 17 | 92 | 14 | 12 | 4 | 9 | 200 |

FG % 1st Half: 19-35 3FG % 1st Half: 2-10 FT % 1st Half: 6-7 54.3% 20.0% 85.7% 2nd half: 14-23 60.9% 2nd half: 3-7 42.9% 2nd half: 15-17 88.2% Game: 33-58 Game: 5-17 Game: 21-24

Arkansas 63 · 12-12,3-8 SEC

| | | | Total | 3-Ptr | | Re | boun | ds į | | | | | | | |
|----|---------------------|---|--------|--------|--------|-----|------|------|-----|-----|---|-----|-----|-----|-----|
| ## | Player | | FG-FGA | FG-FGA | FT-FTA | Off | Def | Tot | PF | TP | Α | TO | Blk | Stl | Min |
| 08 | Chandler Lawson | f | 0-2 | 0-0 | 2-2 | 2 | 0 | 2 | 2 | 2 | 0 | 0 | 0 | 1 | 13 |
| 11 | Jalen Graham | f | 4-9 | 0-0 | 0-1 | 1 | 6 | 7 | 3 | 8 | 2 | 2 | 1 | 1 | 23 |
| 03 | El Ellis | g | 2-5 | 2-4 | 0-0 | 2 | 0 | 2 | 0 | 6 | 1 | 3 | 0 | 2 | 20 |
| 04 | Davonte Davis | g | 4-9 | 0-2 | 0-0 | 1 | 2 | 3 | 3 | 8 | 4 | 0 | 0 | 2 | 40 |
| 12 | Tramon Mark | g | 4-10 | 2-6 | 2-2 | 0 | 2 | 2 | 4 | 12 | 1 | 4 | 1 | 3 | 28 |
| 00 | Khalif Battle | | 2-5 | 1-3 | 3-3 | 0 | 1 | 1 | 2 | 8 | 1 | 0 | 0 | 2 | 15 |
| 01 | Keyon Menifield Jr. | | 2-7 | 1-3 | 0-0 | 0 | 4 | 4 | 3 | 5 | 0 | 2 | 1 | 0 | 14 |
| 05 | Joseph Pinion | | 1-2 | 0-1 | 1-1 | 0 | 0 | 0 | 1 | 3 | 0 | - 1 | 0 | 0 | 3 |
| 06 | Layden Blocker | | 0-3 | 0-0 | 1-2 | 0 | 0 | 0 | 0 | - 1 | 0 | 0 | 0 | 1 | 9 |
| 10 | Baye Fall | | 0-0 | 0-0 | 1-2 | 1 | 0 | 1 | 0 | 1 | 0 | 0 | 0 | 0 | 4 |
| 15 | Makhi Mitchell | | 0-1 | 0-0 | 1-2 | - 1 | 0 | 1 | - 1 | 1 | 0 | 0 | 0 | 0 | 11 |
| 24 | Jeremiah Davenport | | 3-5 | 2-4 | 0-0 | 0 | 0 | 0 | 1 | 8 | 0 | - 1 | 0 | 0 | 20 |
| | Team | | | | | 1 | 1 | 2 | | | | 2 | | | |
| | Totals | | 22-58 | 8-23 | 11-15 | 9 | 16 | 25 | 20 | 63 | 9 | 15 | 3 | 12 | 200 |

FG % 1st Half: 14-27 51.9% 2nd half: 8-31 3FG % 1st Half: 6-13 46.2% 2nd half: 2-10 FT % 1st Half: 6-7 85.7% 2nd half: 5-8

Officials: Olandis Poole, Joe Lindsey, Doug Shows Technical fouls: Tennessee-None. Arkansas-None. Attendance: 19200

| Score by periods | 1st | 2nd | Total |
|------------------|-----|-----|-------|
| Tennessee | 46 | 46 | 92 |
| Arkansas | 40 | 23 | 63 |

Last FG - UT 2nd-01:56, ARK 2nd-00:16. Largest lead - UT by 32 2nd-01:56, ARK by 4 1st-16:43. UT led for 35:27. ARK led for 03:46. Game was tied for 00:47.

2nd Chance 12 4







29 34 37





ARKANSAS Texas A&M

31 40

71 Feb. 20, 2024 • Bryan-College Station, Texas • Reed Ar

Arkansas 67 · 12-13,3-9 SEC

| | | | Total | 3-Ptr | | Re | boun | ds | | | | | | | |
|----|---------------------|---|--------|--------|--------|-----|------|-----|----|----|-----|-----|-----|-----|-----|
| ## | Player | | FG-FGA | FG-FGA | FT-FTA | Off | Def | Tot | PF | TP | Α | TO | Blk | Stl | Min |
| 08 | Chandler Lawson | f | 1-3 | 0-0 | 0-0 | 1 | 5 | 6 | 2 | 2 | 2 | 0 | 1 | 1 | 20 |
| 00 | Khalif Battle | g | 7-13 | 0-4 | 4-6 | 0 | 2 | 2 | 5 | 18 | 2 | 0 | 0 | 0 | 34 |
| 03 | El Ellis | g | 3-6 | 0-1 | 2-4 | 0 | 1 | 1 | 0 | 8 | 4 | - 1 | 0 | 0 | 35 |
| 04 | Davonte Davis | g | 3-6 | 2-3 | 0-1 | 0 | 0 | 0 | 3 | 8 | 0 | - 1 | 0 | 0 | 25 |
| 12 | Tramon Mark | g | 2-7 | 1-3 | 1-1 | 0 | 3 | 3 | 5 | 6 | 0 | 2 | 2 | 1 | 28 |
| 01 | Keyon Menifield Jr. | | 0-0 | 0-0 | 0-0 | 0 | 0 | 0 | 0 | 0 | 0 | 0 | 0 | 0 | 4 |
| 05 | Joseph Pinion | | 0-0 | 0-0 | 0-0 | 0 | 0 | 0 | 0 | 0 | 0 | 0 | 0 | 0 | 0+ |
| 06 | Layden Blocker | | 0-2 | 0-2 | 0-0 | 0 | 0 | 0 | 2 | 0 | 0 | 0 | 0 | 0 | 3 |
| 10 | Baye Fall | | 0-0 | 0-0 | 0-0 | 0 | 0 | 0 | 0 | 0 | 0 | - 1 | 1 | 0 | 3 |
| 15 | Makhi Mitchell | | 8-12 | 0-1 | 5-5 | 4 | 5 | 9 | 5 | 21 | - 1 | - 1 | 2 | 2 | 22 |
| 24 | Jeremiah Davenport | | 1-6 | 0-3 | 2-2 | 3 | 2 | 5 | 3 | 4 | 1 | 0 | 0 | 0 | 26 |
| | Team | | | | | 0 | 1 | 1 | | | | 2 | | | |
| | Totals | | 25-55 | 3-17 | 14-19 | 8 | 19 | 27 | 25 | 67 | 10 | 8 | 6 | 4 | 200 |

FG % 1st Half: 12-28 42.9% 2nd half: 13-27 48.1% Game: 25-55 45.5% 3FG % 1st Half: 2-11 18.2% 2nd half: 1-6 16.7% Game: 3-17 17.6% FT % 1st Half: 3-4 75.0% 2nd half: 11-15 73.3% Game: 14-19 73.7%

Mississippi St. 71 · 17-8,6-6 SEC

| | | Total | 3-Ptr | | | | | | | | | | | |
|----|------------------|--------|--------|--------|-----|-----|-----|----|----|-----|----|-----|-----|-----|
| ## | Player | FG-FGA | FG-FGA | FT-FTA | Off | Def | Tot | PF | TP | Α | TO | Blk | Stl | Min |
| 01 | Tolu Smith III | 2-6 | 0-0 | 4-7 | 4 | 4 | 8 | 4 | 8 | 0 | 4 | 2 | 0 | 22 |
| 04 | Cameron Matthews | 6-7 | 0-1 | 5-10 | 4 | 6 | 10 | 4 | 17 | 3 | 3 | 1 | 0 | 37 |
| 03 | Shakeel Moore | 3-3 | 1-1 | 2-2 | - 1 | 2 | 3 | 1 | 9 | 1 | 1 | 0 | - 1 | 32 |
| 05 | Shawn Jones, Jr. | 2-3 | 0-0 | 3-4 | 2 | 1 | 3 | 2 | 7 | 2 | 1 | 0 | 0 | 23 |
| 13 | Josh Hubbard | 6-18 | 3-10 | 4-5 | 0 | 3 | 3 | 4 | 19 | 3 | 0 | 0 | 0 | 29 |
| 00 | D.J. Jeffries | 0-0 | 0-0 | 0-0 | 0 | 0 | 0 | 0 | 0 | 0 | 0 | 0 | 0 | 3 |
| 10 | Dashawn Davis | 2-5 | 0-1 | 0-1 | 0 | 3 | 3 | 0 | 4 | 0 | 1 | 0 | 2 | 19 |
| 12 | KeShawn Murphy | 2-7 | 0-2 | 0-0 | 3 | 4 | 7 | 1 | 4 | - 1 | 2 | 0 | 0 | 20 |
| 15 | Jimmy Bell Jr. | 1-1 | 0-0 | 1-3 | 2 | 2 | 4 | 4 | 3 | 0 | 2 | 0 | 0 | 15 |
| | Team | | | | 1 | 0 | 1 | | | | | | | |
| | Totals | 24-50 | 4-15 | 19-32 | 17 | 25 | 42 | 20 | 71 | 10 | 14 | 3 | 3 | 200 |

FG % 1st Half: 13-26 50.0% 2nd half: 11-24 45.8% 3FG % 1st Half: 1-5 20.0% 2nd half: 3-10 30.0% FT % 1st Half: 7-12 58.3% 2nd half: 12-20 60.0%

Officials: Jason Baker,Patrick Evans,Terry Oglesby Technical fouls: Arkansas-None. Mississippi St.-None. Attendance: 9219

| Score by periods | 1st | 2nd | Total |
|------------------|-----|-----|-------|
| Arkansas | 29 | 38 | 67 |
| Mississippi St. | 34 | 37 | 71 |

Last FG - ARK 2nd-01:07, MSU 2nd-00:58. Largest lead - ARK by 4 1st-19:07, MSU by 8 1st-14:46. ARK led for 02:52. MSU led for 30:38. Game was tied for 06:30.

2nd Fast Chance Break Paint 30 40 8 13 3 5







3-Ptr Total

36 52 Feb. 24, 2024 • Fayetteville, Ark. • Bud Walton Arena

Rebounds









85 Vanderbilt ARKANSAS

31 51

Off 2nd Fast T/O Chance Break 13 19 7 6 5 9



Missouri 73 · 8-19.0-14 SEC

| | | | | | | | | ٠. | | | | | | | |
|----|---------------------|---|--------|--------|--------|-----|-----|-----|----|----|---|-----|--------|-----|-----|
| ## | Player | | FG-FGA | FG-FGA | FT-FTA | Off | Def | Tot | PF | TP | Α | TO | Blk | Stl | Min |
| 00 | Jordan Butler | f | 0-0 | 0-0 | 0-0 | 0 | 0 | 0 | 3 | 0 | 0 | - 1 | 0 | 0 | 9 |
| 35 | Noah Carter | f | 3-14 | 0-4 | 2-2 | 1 | 6 | 7 | 2 | 8 | 1 | - 1 | 2 | 0 | 35 |
| 02 | Tamar Bates | g | 2-6 | 1-4 | 6-6 | 0 | 6 | 6 | 5 | 11 | 2 | 1 | 0 | 1 | 36 |
| 10 | Nick Honor | g | 4-12 | 4-10 | 2-2 | 2 | 0 | 2 | 4 | 14 | 1 | 0 | 0 | 1 | 34 |
| 55 | Sean East II | g | 9-14 | 0-0 | 15-16 | 1 | 2 | 3 | 3 | 33 | 2 | 4 | 0 | 0 | 38 |
| 14 | Anthony Robinson II | | 0-1 | 0-1 | 0-0 | 0 | - 1 | 1 | 3 | 0 | 0 | 0 | 0 | 0 | 8 |
| 23 | Aidan Shaw | | 1-1 | 0-0 | 1-2 | 0 | - 1 | 1 | 4 | 3 | 0 | 0 | 2 | 1 | 14 |
| 45 | Mabor Majak | | 0-2 | 0-0 | 2-2 | 0 | 0 | 0 | 1 | 2 | 0 | 0 | 0 | 0 | 10 |
| 75 | Connor Vanover | | 1-1 | 0-0 | 0-0 | 1 | 4 | 5 | 3 | 2 | 0 | - 1 | 0 | 0 | 16 |
| | Team | | | | | 1 | 1 | 2 | | | | | | | |
| | Totals | | 20-51 | 5-19 | 28-30 | 6 | 21 | 27 | 28 | 73 | 6 | 8 | 4 | 3 | 200 |
| | | | | | | | | | | | | | Deadba | | |

2nd half: 19-21 90.5% Game: 28-30 93.3%

FT % 1st Half: 9-9 100.0% Arkansas 88 · 14-13,5-9 SEC

| | | | Total | 3-Ptr | | Re | boun | ds . | | | | | | | |
|----|--------------------|---|--------|--------|--------|-----|------|------|----|-----|-----|-----|-----|-----|-----|
| ## | Player | | FG-FGA | FG-FGA | FT-FTA | Off | Def | Tot | PF | TP | Α | TO | Blk | Stl | Min |
| 08 | Chandler Lawson | f | 0-2 | 0-0 | 1-2 | 0 | 1 | 1 | 0 | - 1 | 1 | 0 | 0 | 0 | 10 |
| 00 | Khalif Battle | g | 11-15 | 6-10 | 14-14 | 0 | 6 | 6 | 0 | 42 | - 1 | 0 | 0 | 1 | 38 |
| 03 | El Ellis | g | 2-5 | 0-3 | 1-2 | 0 | 0 | 0 | 5 | 5 | - 1 | 2 | 0 | 1 | 24 |
| 04 | Davonte Davis | g | 2-8 | 0-4 | 4-4 | 2 | 7 | 9 | 4 | 8 | 6 | 2 | - 1 | 1 | 34 |
| 12 | Tramon Mark | g | 3-7 | 2-3 | 2-4 | 3 | 4 | 7 | 2 | 10 | 3 | 0 | 1 | 0 | 36 |
| 02 | Trevon Brazile | | 0-0 | 0-0 | 0-0 | 0 | 0 | 0 | 1 | 0 | 0 | 0 | 0 | 0 | 4 |
| 06 | Layden Blocker | | 1-3 | 1-2 | 1-2 | 1 | 0 | 1 | 3 | 4 | 0 | 0 | 0 | 0 | 10 |
| 15 | Makhi Mitchell | | 4-8 | 0-0 | 5-6 | 1 | 5 | 6 | 5 | 13 | 3 | - 1 | 0 | 1 | 28 |
| 24 | Jeremiah Davenport | | 2-4 | 1-3 | 0-0 | 0 | 3 | 3 | 2 | 5 | - 1 | 0 | 0 | 0 | 16 |
| | Team | | | | | 0 | 0 | 0 | | | | | | | |
| | Totals | | 25-52 | 10-25 | 28-34 | 7 | 26 | 33 | 22 | 88 | 16 | 5 | 2 | 4 | 200 |

FG % 1st Half: 11-25 44.0% 2nd half: 14-27 51.9% 3FG % 1st Half: 4-13 30.8% 2nd half: 6-12 50.0% Game: 25-52 48.1% FT % 1st Half: 10-14 71.4% 2nd half: 18-20 90.0%

Officials: Wil Howard, Rob Rorke, Anthony Jordan Technical fouls: Missouri-None. Arkansas-None. Attendance: 19200

| Score by periods | 1st | 2nd | Total |
|------------------|-----|-----|-------|
| Missouri | 34 | 39 | 73 |
| Arkansas | 36 | 52 | 88 |

Last FG - MIZ 2nd-01:21, ARK 2nd-00:22. Largest lead - MIZ by 5 1st-09:33, ARK by 15 2nd-01:29. MIZ led for 09:09. ARK led for 23:30. Game was tied for 07:21.

Off 2nd T/O Chance 6 12 13 6

Score tied - 7 times Lead changed - 11 times. Arkansas 78 · 13-13,4-9 SEC

| | | | Total | 3-Ptr | | Re | boun | ds | | | | | | | |
|----|--------------------|---|--------|--------|--------|-----|------|-----|----|-----|-----|-----|-----|-----|-----|
| ## | Player | | FG-FGA | FG-FGA | FT-FTA | Off | Def | Tot | PF | TP | Α | TO | Blk | Stl | Min |
| 08 | Chandler Lawson | f | 0-1 | 0-0 | 0-0 | 0 | 5 | 5 | 3 | 0 | 2 | 0 | 2 | 0 | 20 |
| 00 | Khalif Battle | g | 3-15 | 0-3 | 9-10 | 1 | 3 | 4 | 4 | 15 | 2 | - 1 | 0 | 2 | 35 |
| 03 | El Ellis | g | 0-3 | 0-1 | 1-2 | 0 | 1 | 1 | 3 | - 1 | - 1 | - 1 | 0 | 0 | 26 |
| 04 | Davonte Davis | g | 0-0 | 0-0 | 0-0 | 0 | 0 | 0 | 3 | 0 | 0 | 2 | 0 | 0 | 7 |
| 12 | Tramon Mark | g | 8-16 | 2-3 | 8-10 | 0 | 6 | 6 | 3 | 26 | 5 | 3 | 1 | 1 | 36 |
| 06 | Layden Blocker | | 2-5 | 1-2 | 0-0 | 2 | 1 | 3 | 4 | 5 | 2 | - 1 | 1 | 2 | 23 |
| 15 | Makhi Mitchell | | 6-9 | 0-0 | 10-12 | 5 | 8 | 13 | 3 | 22 | 0 | 2 | 4 | 0 | 33 |
| 24 | Jeremiah Davenport | | 4-10 | 1-6 | 0-0 | 2 | 1 | 3 | 4 | 9 | 0 | 0 | 0 | 2 | 20 |
| | Team | | | | | 1 | 4 | 5 | | | | - 1 | | | |
| | Totals | | 23-59 | 4-15 | 28-34 | 11 | 29 | 40 | 27 | 78 | 12 | 11 | 8 | 7 | 200 |
| | | | | | | | | | | | | | | | |

FG % 1st Half: 11-26 42.3% 2nd half: 12-33 36.4% 3FG % 1st Half: 2-6 33.3% 2nd half: 2-9 22.2% FT % 1st Half: 11-14 78.6% 2nd half: 17-20 85.0% Game: 23-59 Game: 4-15 Game: 28-34 Rebounds

Texas A&M 71 · 15-11.6-7 SEC

| | | | Total | 3-Ptr | | | | | | | | | | | |
|----|---|----|------------|------------------------------------|--------|-----|------------------------|-----|----------------------|-----|-----|-----|-----|-----|---------------------------|
| ## | Player | | FG-FGA | FG-FGA | FT-FTA | Off | Def | Tot | PF | TP | Α | TO | Blk | Stl | Min |
| 10 | Wildens Leveque | f | 0-3 | 0-0 | 0-0 | 1 | 0 | -1 | 1 | 0 | 0 | 0 | 0 | 0 | 5 |
| 13 | Solomon Washington | f | 1-6 | 0-1 | 5-7 | 4 | 6 | 10 | 3 | 7 | - 1 | 2 | 2 | 0 | 24 |
| 00 | Jace Carter | g | 4-7 | 3-6 | 3-4 | 0 | 2 | 2 | 5 | 14 | 0 | 2 | 0 | 1 | 32 |
| 04 | Wade Taylor IV | g | 3-12 | 0-4 | 5-7 | 1 | - 1 | 2 | 5 | 11 | 9 | 4 | 0 | 2 | 37 |
| 23 | Tyrece Radford | g | 5-16 | 0-2 | 2-3 | 3 | 5 | 8 | 2 | 12 | 2 | 1 | 1 | 0 | 35 |
| 02 | Hayden Hefner | | 2-5 | 2-5 | 0-0 | 1 | 0 | - 1 | 0 | 6 | 0 | - 1 | 0 | - 1 | 8 |
| 05 | Eli Lawrence | | 0-1 | 0-1 | 0-0 | 0 | - 1 | - 1 | 2 | 0 | 0 | 0 | 0 | 0 | 4 |
| 11 | Andersson Garcia | | 2-3 | 1-1 | 3-4 | 7 | 8 | 15 | 5 | 8 | 0 | 2 | 1 | - 1 | 31 |
| 15 | Henry Coleman III | | 3-7 | 0-0 | 6-12 | 2 | 4 | 6 | 2 | 12 | 0 | 0 | 0 | 0 | 23 |
| 35 | Manny Obaseki | | 0-0 | 0-0 | 1-2 | 0 | 0 | 0 | 1 | - 1 | - 1 | 0 | 0 | 0 | - 1 |
| | Team | | | | | 1 | 0 | - 1 | | | | | | | |
| | Totals | | 20-60 | 6-20 | 25-39 | 20 | 27 | 47 | 26 | 71 | 13 | 12 | 4 | 5 | 200 |
| | FG % 1st Half: 10-22 45.5%
FG % 1st Half: 3-6 50.0%
FT % 1st Half: 8-14 57.1% | 21 | nd half: 3 | 0-38 26.0
-14 21.4
7-25 68.0 | 4% Gai | me: | 20-60
6-20
25-39 | 3 | 3.3%
0.0%
4.1% | | | | | | Deadball
Rebounds
5 |

Officials: Todd Austin, Steven Anderson, Don Daily Technical fouls: Arkansas-None. Texas A&M-None Attendance: 8789

| Score by periods | 1st | 2nd | Total |
|------------------|-----|-----|-------|
| Arkansas | 35 | 43 | 78 |
| Texas A&M | 31 | 40 | 71 |

Last FG - ARK 2nd-01:27, TA&M 2nd-00:31. Largest lead - ARK by 10 2nd-06:40, TA&M by 6 1st-09:26. ARK led for 25:42. TA&M led for 10:55. Game was tied for 03:14.

Score tied - 5 times. Lead changed - 1 time.

Feb. 27, 2024 • Fayetteville, Ark. • Bud Walton Arena

Points ARK TA&M

Vanderbilt 85 · 8-20.3-12 SEC

| | | | Total | Total 3-Ptr Rebounds | | | | | | | | | | | |
|----|--|----|------------|---------------------------------|--------|-----|------------------------|-----|----------------------|----|---|----|-----|-----|-----------------------------|
| ## | Player | | FG-FGA | FG-FGA | FT-FTA | Off | Def | Tot | PF | TP | Α | TO | Blk | Stl | Min |
| 02 | Ven-Allen Lubin | f | 9-10 | 0-0 | 1-1 | 5 | 7 | 12 | 4 | 19 | 0 | 3 | 2 | 0 | 35 |
| 00 | Tyrin Lawrence | g | 5-12 | 1-2 | 10-14 | 0 | 5 | 5 | 4 | 21 | 0 | 2 | 0 | - 1 | 35 |
| 04 | Isaiah West | g | 1-2 | 0-1 | 0-0 | 0 | 1 | 1 | 1 | 2 | 0 | 0 | 0 | 0 | 7 |
| 05 | Ezra Manjon | g | 8-16 | 1-1 | 5-7 | 0 | 4 | 4 | 3 | 22 | 3 | 0 | 0 | 0 | 36 |
| 12 | Evan Taylor | g | 1-5 | 0-4 | 0-0 | 1 | 1 | 2 | 3 | 2 | 0 | 0 | 0 | 0 | 24 |
| 03 | Paul Lewis | | 4-9 | 2-7 | 1-2 | 0 | 1 | 1 | 1 | 11 | 1 | 0 | 1 | - 1 | 22 |
| 10 | Jordan Williams | | 0-0 | 0-0 | 0-0 | 1 | 1 | 2 | 1 | 0 | 1 | 0 | 0 | 0 | 6 |
| 13 | Malik Presley | | 1-1 | 0-0 | 0-0 | 0 | 0 | 0 | 1 | 2 | 0 | 1 | 0 | 0 | 3 |
| 23 | Jason Rivera-Torres | | 0-2 | 0-1 | 4-6 | 0 | 5 | 5 | 2 | 4 | 1 | 2 | 0 | 2 | 16 |
| 24 | JaQualon "JQ" Robert | | 0-0 | 0-0 | 2-2 | 0 | 1 | 1 | 2 | 2 | 1 | 1 | 0 | 2 | 11 |
| 35 | Carter Lang | | 0-0 | 0-0 | 0-0 | 0 | 0 | 0 | 1 | 0 | 0 | 1 | 0 | 0 | 5 |
| | Team | | | | | 2 | 0 | 2 | | | | | | | |
| | Totals | | 29-57 | 4-16 | 23-32 | 9 | 26 | 35 | 23 | 85 | 7 | 10 | 3 | 6 | 200 |
| | FG % 1st Half: 14-28 50.0%
FG % 1st Half: 2-8 25.0%
FT % 1st Half: 5-8 62.5% | 2r | nd half: 2 | -29 51.1
-8 25.0
-24 75.0 | 0% Gai | me: | 29-57
4-16
23-32 | 2 | 0.9%
5.0%
1.9% | | | | | | Deadball
Rebounds
4,1 |

Arkansas 82 · 14-14,5-10 SEC

| | | | lotai | 3-Ptr | 1 | | | | | | | | | | |
|----|--------------------|---|--------|--------|--------|-----|-----|-----|----|----|----|-----|-----|-----|-----|
| ## | Player | | FG-FGA | FG-FGA | FT-FTA | Off | Def | Tot | PF | TP | Α | TO | Blk | Stl | Min |
| 08 | Chandler Lawson | f | 1-1 | 0-0 | 0-0 | 0 | 0 | 0 | 3 | 2 | 0 | - 1 | 0 | 0 | 10 |
| 00 | Khalif Battle | g | 9-17 | 4-10 | 14-17 | 1 | 5 | 6 | 3 | 36 | 3 | 6 | 0 | 3 | 39 |
| 03 | El Ellis | g | 7-12 | 3-6 | 2-2 | 0 | 3 | 3 | 1 | 19 | 3 | 2 | 0 | 1 | 36 |
| 04 | Davonte Davis | g | 0-3 | 0-1 | 0-0 | 0 | 2 | 2 | 1 | 0 | 1 | 1 | 0 | 0 | 13 |
| 12 | Tramon Mark | g | 3-11 | 1-5 | 8-8 | 0 | 6 | 6 | 4 | 15 | 2 | 2 | 0 | 0 | 37 |
| 02 | Trevon Brazile | | 2-3 | 1-1 | 2-4 | 2 | 4 | 6 | 5 | 7 | 0 | 0 | 1 | 0 | 17 |
| 05 | Joseph Pinion | | 0-0 | 0-0 | 0-0 | 0 | 0 | 0 | 0 | 0 | 0 | 0 | 0 | 0 | 0+ |
| 06 | Layden Blocker | | 0-2 | 0-2 | 0-0 | 1 | 0 | 1 | 0 | 0 | 0 | 1 | 0 | 0 | 6 |
| 15 | Makhi Mitchell | | 0-3 | 0-0 | 0-0 | 4 | 1 | 5 | 2 | 0 | 1 | 0 | 0 | 0 | 18 |
| 24 | Jeremiah Davenport | | 1-5 | 1-5 | 0-0 | 0 | 1 | 1 | 4 | 3 | 2 | 0 | 0 | 0 | 24 |
| | Team | | | | | 3 | 1 | 4 | | | | | | | |
| | Totals | | 23-57 | 10-30 | 26-31 | 11 | 23 | 34 | 23 | 82 | 12 | 13 | 1 | 4 | 200 |

FG % 1st Half: 8-27 29.6% 2nd half: 15-30 3FG % 1st Half: 1-12 8.3% 2nd half: 9-18 FT % 1st Half: 14-18 77.8% 2nd half: 12-13

Officials: Chuck Jones.K.B. Burdett Jr., Bart Lenox Technical fouls: Vanderbilt-Ven-Allen Lubin. Arkansas-Khalif Battle; Davonte

Davis. Attendance: 19200

Deadball Rebounds

 1st
 2nd
 Total

 35
 50
 85

 31
 51
 82
 Score by periods Vanderbilt

Last FG - VANDY 2nd-00:20, ARK 2nd-00:05. Largest lead - VANDY by 16 2nd-06:33, ARK by 10 1st-12:46. VANDY led for 23:46. ARK led for 15:24. Game was tied for 00:50.

2nd Fast Chance Break 14 22 3 15









Mar. 2, 2024 • Lexington, Ky. • Rupp Arena







Player

09

13

LSU 83 · 16-14,8-9 SEC

Tyrell Ward

20 Derek Fountain

Will Baker

Trae Hannibal

Jordan Wright

Mwani Wilkinson

Arkansas 94 · 15-15.6-11 SEC

Trevon Brazile

08 Chandler Lawson

Tramon Mark

Joseph Pinion

Makhi Mitchell Jeremiah Davenport

04 Davonte Davis

Team

Khalif Battle

02 Mike Williams III

12 Hunter Dean

Team

Player

03 El Ellis

02

05

Jalen Reed

LSU

Total FG-FGA

7-14

5-9

1-4

3-7

6-14

2-5

1-2

4-11 0-1

Total

3-4

3-3

7-14

6-7

2-8

0-1

0-0

8-10 0-0

2-4

31-51 5-16

35 48 ARKANSAS 42 52

FG-FGA FT-FTA

0-2

1-3

4-7

10-10 0 3 3 3 24 4

0-0

0-0

0-0

0-0

FG-FGA FG-FGA FT-FTA Off Def Tot PF

0-0

1-1 0

13-14 0

2-3

3-4 0

0-0

0-0

27-33

2-5

0-3

0-2

0-0

2-5

0-1

0-0

3-Ptr

0-1

0-0

2-6

2-2

0-3

0-1

0-0

1-3

Mar. 6, 2024 • Fayetteville, Ark. • Bud Walton Arena

0 2

Off Def Tot

0

0

3

Rebounds

0

6

4

0

0

0 0 0

Game: 5-16 Game: 27-33

PF TP

2 19

1

1

2

3 6

0 29 2 3 3

0 3 0 2 0

0

4

6

8

34 19

10 3 10 2

0 4 10

94

A TO Blk Stl

0

0

0

0

0 0

1

0

A TO Blk Stl

0

0

0 0 0 2 17

83 9 10 0

0 2 0

TP

16

19

0 0 0

4

94 18 15 10

0 1

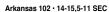
22

20

33 37

10

21



| | | | Total | 3-Ptr | | | | | | | | | | | |
|----|--------------------|---|--------|--------|--------|-----|-----|-----|----|-----|----|-----|-----|-----|-----|
| ## | Player | | FG-FGA | FG-FGA | FT-FTA | Off | Def | Tot | PF | TP | Α | TO | Blk | Stl | Min |
| 02 | Trevon Brazile | f | 4-5 | 0-1 | 0-0 | 0 | 2 | 2 | 5 | 8 | 0 | - 1 | 1 | 0 | 15 |
| 08 | Chandler Lawson | f | 1-2 | 0-0 | 0-0 | 0 | 2 | 2 | 5 | 2 | 2 | 0 | 0 | 0 | 24 |
| 00 | Khalif Battle | g | 8-16 | 1-4 | 17-18 | 2 | 6 | 8 | 4 | 34 | 1 | 0 | 0 | 2 | 39 |
| 03 | El Ellis | g | 2-5 | 0-0 | 0-0 | 0 | 0 | 0 | 0 | 4 | 2 | - 1 | 0 | 1 | 20 |
| 12 | Tramon Mark | g | 10-20 | 3-6 | 0-0 | 1 | 3 | 4 | 2 | 23 | 3 | 4 | 0 | 4 | 35 |
| 04 | Davonte Davis | | 1-4 | 0-1 | 2-2 | 0 | 2 | 2 | 4 | 4 | 2 | - 1 | 0 | 3 | 26 |
| 15 | Makhi Mitchell | | 4-6 | 0-0 | 5-5 | 0 | 2 | 2 | 4 | 13 | 2 | 2 | 0 | 0 | 16 |
| 24 | Jeremiah Davenport | | 4-6 | 3-5 | 3-3 | 1 | 4 | 5 | 1 | 14 | 1 | 2 | 0 | 0 | 25 |
| | Team | | | | | 0 | 2 | 2 | | | | - 1 | | | |
| | Totals | | 34-64 | 7-17 | 27-28 | 4 | 23 | 27 | 25 | 102 | 13 | 12 | 1 | 10 | 200 |

FG % 1st Half: 19-33 57.6% 2nd half: 15-31 48.4% Game: 34-64 3FG % 1st Half: 4-10 40.0% 2nd half: 3-7 42.9% FT % 1st Half: 6-7 85.7% 2nd half: 21-21 100.0% Game: 7-17 Game: 27-28 41.2% 96.4%

Totals 30-67 5-18 18-26 12 18 30 21 FG % 1st Half: 14-33 3FG % 1st Half: 2-9 FT % 1st Half: 5-7 2nd half: 16-34 47.1% 2nd half: 3-9 33.3% 2nd half: 13-19 68.4% Game: 30-67 Game: 5-18 Game: 18-26

9 200

Min

13

34

32

38

12

0+

28

8 200

Kentucky 111 • 21-8,11-5 SEC

| | | | lotal | 3-Ptr | Rebounds | | | | | | | | | | |
|----|-----------------|---|--------|--------|----------|-----|-----|-----|----|-----|----|-----|-----|-----|-----|
| ## | Player | | FG-FGA | FG-FGA | FT-FTA | Off | Def | Tot | PF | TP | Α | TO | Blk | Stl | Min |
| 03 | Adou Thiero | f | 2-4 | 0-1 | 1-2 | 1 | 1 | 2 | 1 | 5 | 3 | 1 | 1 | 0 | 18 |
| 33 | Ugonna Onyenso | f | 0-2 | 0-0 | 1-2 | 2 | - 1 | 3 | 0 | - 1 | 1 | 0 | 0 | 0 | 9 |
| 01 | Justin Edwards | g | 3-4 | 1-1 | 3-4 | 0 | 1 | 1 | 2 | 10 | 1 | - 1 | 0 | 3 | 13 |
| 12 | Antonio Reeves | g | 8-10 | 1-2 | 5-6 | 0 | 4 | 4 | 1 | 22 | 1 | 5 | 0 | 1 | 29 |
| 21 | D.J. Wagner | g | 6-7 | 4-5 | 3-4 | 0 | 1 | 1 | 4 | 19 | 0 | - 1 | 0 | 0 | 26 |
| 00 | Rob Dillingham | | 5-13 | 0-3 | 5-5 | 0 | 2 | 2 | 3 | 15 | 5 | - 1 | 0 | 1 | 24 |
| 02 | Aaron Bradshaw | | 4-4 | 1-1 | 6-8 | 1 | 4 | 5 | 2 | 15 | 1 | - 1 | 0 | 0 | 12 |
| 04 | Tre Mitchell | | 0-5 | 0-3 | 2-2 | 1 | 2 | 3 | 1 | 2 | 1 | 2 | 0 | 1 | 16 |
| 15 | Reed Sheppard | | 3-7 | 2-4 | 2-2 | 0 | 1 | 1 | 2 | 10 | 5 | 3 | 0 | 0 | 34 |
| 44 | Zvonimir Ivisic | | 3-4 | 0-0 | 6-7 | 1 | 8 | 9 | 2 | 12 | 1 | 0 | 2 | 1 | 19 |
| | Team | | | | | 2 | 1 | 3 | | | | | | | |
| | Totals | | 34-60 | 9-20 | 34-42 | 8 | 26 | 34 | 18 | 111 | 19 | 15 | 3 | 7 | 200 |
| | | | | | | | | | | | | | | | |

FG % 1st Half: 16-31 51.6% 2nd half: 18-29 62.1% 3FG % 1st Half: 7-14 50.0% 2nd half: 26-6 33.3% FT % 1st Half: 14-16 87.5% 2nd half: 20-26 76.9% Game: 34-60 Game: 9-20 Game: 34-42

88 ARKANSAS 16/17 Alabama

Deadball Rebounds 3

Deadball

Rebounds

Officials: Jeb Hartness, Vladimir Voyard-Tadal, Doug Shows

Technical fouls: Arkansas-Trevon Brazile: Makhi Mitchell: Davonte Davis:

TEAM. Kentucky-Rob Dillingham; Aaron Bradshaw. Attendance: 20322

GAME 31

ŀ

| Score by periods | 1st | 2nd | Total | | In | Off | 2nd | Fast | |
|------------------|-----|-----|-------|-----------|----------|----------|--------|----------|----------|
| Arkansas | 48 | 54 | 102 | Points | Paint | T/O | Chance | | Bench |
| Kentucky | 53 | 58 | 111 | ARK
UK | 48
38 | 18
13 | 9 | 24
20 | 31
54 |

42 32 14 88

Mar. 9, 2024 • Tuscaloosa, Ala. • Coleman Coliseum

36 38 18 92

Last FG - ARK 2nd-00:09, UK 2nd-00:45. Largest lead - ARK by 9 2nd-09:06, UK by 11 2nd-00:45. ARK led for 14:23. UK led for 20:07. Game was tied for 05:30.

92





27 51 12

85 9 90

Off T/O 16 12 Chance 17 8 Break 16 26 Bench 17 27

Score tied - 2 times

Lead changed - 2 times



Arkansas 88 · 15-16.6-12 SEC

| | | | Total 3-Ptr Rebounds | | | | | | | | | | | | |
|----|--------------------|---|----------------------|--------|--------|-----|-----|-----|----|----|-----|----|-----|-----|-----|
| ## | Player | | FG-FGA | FG-FGA | FT-FTA | Off | Def | Tot | PF | TP | Α | TO | Blk | Stl | Min |
| 02 | Trevon Brazile | f | 6-12 | 0-3 | 0-0 | 5 | 1 | 6 | 1 | 12 | 0 | 2 | 2 | 1 | 30 |
| 08 | Chandler Lawson | f | 1-2 | 0-0 | 0-0 | 0 | 6 | 6 | 2 | 2 | 0 | 0 | 2 | 1 | 15 |
| 00 | Khalif Battle | g | 5-16 | 1-6 | 11-11 | 0 | 7 | 7 | 2 | 22 | - 1 | 6 | 1 | 1 | 37 |
| 03 | El Ellis | g | 5-11 | 0-1 | 1-2 | 0 | 4 | 4 | 4 | 11 | 3 | 2 | 0 | 1 | 40 |
| 12 | Tramon Mark | g | 3-10 | 1-4 | 6-6 | 1 | 2 | 3 | 4 | 13 | - 1 | 1 | 0 | 1 | 30 |
| 04 | Davonte Davis | | 0-3 | 0-3 | 2-2 | 0 | 3 | 3 | 2 | 2 | 2 | 0 | 0 | 1 | 30 |
| 15 | Makhi Mitchell | | 7-9 | 0-0 | 4-6 | 2 | 3 | 5 | 4 | 18 | - 1 | 4 | 4 | 0 | 27 |
| 24 | Jeremiah Davenport | | 3-4 | 2-3 | 0-0 | 0 | 2 | 2 | 1 | 8 | - 1 | 0 | 0 | 0 | 16 |
| | Team | | | | | 1 | 2 | 3 | | | | 1 | | | |
| | Totals | | 30-67 | 4-20 | 24-27 | 9 | 30 | 39 | 20 | 88 | 9 | 16 | 9 | 6 | 225 |
| | | | | | | | | | | | | | | | |

FG % 1st Half: 17-33 51.5% 3FG % 1st Half: 2-8 25.0% FT % 1st Half: 6-8 75.0% 2nd half: 9-27 33.3% OT: 4-7 2nd half: 1-9 11.1% OT: 1-3 2nd half: 13-13 100.0% OT: 5-6 Game: 30-67 Game: 4-20 Game: 24-27 33.3% 83.3% 20.0% 88.9%

Alabama 92 • 21-10,13-5 SEC

| | | Total | otal 3-Ptr Rebounds | | | | | | | | | | | |
|----|------------------------|--------|---------------------|--------|-----|-----|-----|----|----|----|-----|-----|-----|-----|
| ## | Player | FG-FGA | FG-FGA | FT-FTA | Off | Def | Tot | PF | TP | Α | TO | Blk | StI | Min |
| 02 | Grant Nelson f | 6-11 | 1-4 | 1-2 | 3 | 10 | 13 | 4 | 14 | 1 | 1 | 3 | 2 | 30 |
| 23 | Nick Pringle f | 2-6 | 0-0 | 6-10 | 2 | 8 | 10 | 2 | 10 | 3 | 2 | 2 | 2 | 36 |
| 01 | Mark Sears g | 7-16 | 3-7 | 5-7 | 0 | 1 | - 1 | 3 | 22 | 6 | 0 | 0 | 1 | 42 |
| 12 | Latrell Wrightsell J g | 8-12 | 4-8 | 0-0 | 0 | 3 | 3 | 4 | 20 | 2 | - 1 | 0 | 2 | 39 |
| 55 | Aaron Estrada g | 4-14 | 0-5 | 2-2 | 1 | 3 | 4 | 1 | 10 | 7 | 5 | 0 | 2 | 40 |
| 04 | Davin Cosby Jr. | 0-1 | 0-1 | 0-0 | 0 | - 1 | - 1 | 0 | 0 | 0 | 2 | 0 | 0 | 4 |
| 10 | Mouhamed Dioubate | 1-2 | 0-0 | 0-0 | 0 | 0 | 0 | 0 | 2 | 0 | 0 | 1 | 0 | 4 |
| 11 | Mohamed Wague | 0-1 | 0-0 | 0-0 | 2 | - 1 | 3 | 2 | 0 | 0 | 0 | 1 | 0 | 4 |
| 15 | Jarin Stevenson | 1-4 | 0-1 | 2-2 | 0 | 0 | 0 | 2 | 4 | 0 | 0 | 1 | 0 | 12 |
| 24 | Sam Walters | 4-8 | 1-4 | 1-2 | 1 | - 1 | 2 | 1 | 10 | 0 | 0 | 0 | 0 | 14 |
| | Team | | | | 5 | 2 | 7 | | | | | | | |
| | Totals | 33-75 | 9-30 | 17-25 | 14 | 30 | 44 | 19 | 92 | 19 | 11 | 8 | 9 | 225 |

FG % 1st Half: 12-33 36.4% 2nd half: 14-33 42.4% OT: 7-9 Game: 33-75 Deadball 3FG % 1st Half: 4-12 FT % 1st Half: 8-12 33.3% 2nd half: 4-15 26.7% 66.7% OT: OT: 1-3 3-4 33.3% 75.0% Game: 9-30 17-25 30.0% Rebounds 66.7% 2nd half: 6-9 68.0%

Officials: 5 6,3 4,1 2 Technical fouls: Arkansas-None. Alabama-None. Attendance: 11031

| Score by periods | 1st | 2nd | OT | Total |
|------------------|-----|-----|----|-------|
| Arkansas | 42 | 32 | 14 | 88 |
| Alabama | 36 | 38 | 18 | 92 |

Off T/O 15 15 6 ARK BAMA 42 40 Score tied - 3 times

Lead changed - 3 times.

Paint

Points

Chance Break

6

Bench

Score by periods LSU

1st 2nd Total 35 48 83 Arkansas 42 52 **94** Last FG - LSU 2nd-00:31, ARK 2nd-02:15 Largest lead - LSU by 1 1st-17:03, ARK by 14 2nd-04:08. LSU led for 00:28. ARK led for 37:57. Game was tied for 01:35.

Officials: K.B. Burdett Jr., Todd Austin, Terry Oglesby

Technical fouls: LSU-None. Arkansas-None Attendance: 19200

FG % 1st Half: 14-23 60.9% 2nd half: 17-28 60.7% 3FG % 1st Half: 2-5 40.0% 2nd half: 3-11 27.3% FT % 1st Half: 12-14 85.7% 2nd half: 15-19 78.9%

Vanderbilt 85 · 9-23

| | | | Total | 3-Ptr | Rebounds | | | | | | | | | | |
|----|----------------------|---|--------|--------|----------|-----|-----|-----|----|----|----|-----|-----|-----|-----|
| ## | Player | | FG-FGA | FG-FGA | FT-FTA | Off | Def | Tot | PF | TP | Α | TO | Blk | Stl | Min |
| 02 | Ven-Allen Lubin | f | 9-15 | 1-2 | 2-4 | 3 | 7 | 10 | 2 | 21 | 0 | 2 | 2 | 3 | 38 |
| 13 | Malik Presley | f | 3-7 | 1-3 | 1-3 | 0 | 4 | 4 | 4 | 8 | 2 | 3 | 0 | 1 | 29 |
| 24 | JaQualon "JQ" Robert | f | 2-4 | 2-3 | 4-4 | 1 | 0 | 1 | 3 | 10 | 0 | - 1 | 0 | 1 | 29 |
| 00 | Tyrin Lawrence | g | 2-5 | 1-2 | 1-3 | 0 | 6 | 6 | 3 | 6 | 3 | 0 | 0 | 2 | 35 |
| 05 | Ezra Manjon | g | 12-19 | 0-1 | 5-7 | 1 | 4 | 5 | 0 | 29 | 6 | 3 | 0 | 0 | 37 |
| 03 | Paul Lewis | | 0-2 | 0-1 | 0-0 | 0 | - 1 | 1 | 0 | 0 | 0 | 2 | 0 | 1 | 10 |
| 04 | Isaiah West | | 0-1 | 0-0 | 0-0 | 0 | 0 | 0 | 0 | 0 | 0 | 0 | 0 | 0 | 12 |
| 10 | Jordan Williams | | 1-1 | 0-0 | 0-0 | 1 | - 1 | 2 | 2 | 2 | 0 | 0 | 0 | 0 | 3 |
| 12 | Evan Taylor | | 3-6 | 0-1 | 0-0 | 1 | 2 | 3 | 3 | 6 | 0 | - 1 | 0 | 1 | 22 |
| 21 | Tasos Kamateros | | 1-3 | 1-2 | 0-0 | 0 | 2 | 2 | 2 | 3 | 0 | 0 | 0 | 0 | 10 |
| | Team | | | | | 1 | 0 | 1 | | | | - 1 | | | |
| | Totals | | 33-63 | 6-15 | 13-21 | 8 | 27 | 35 | 19 | 85 | 11 | 13 | 2 | 9 | 225 |
| | | | | | | | | | | | | | | | |

FG % 1st Half: 17-31 2nd half: 14-27 51.9% OT: 2-5 40.0% Game: 33-63 52.4% 3FG % 1st Half: 4-8 50.0% 2nd half: 2-5 40.0% OT: 0-2 0.0% Game: 6-15 40.0% Rebounds FT % 1st Half: 3-5 60.0% 2nd half: 7-12 58.3% OT: 3-4 75.0% Game: 13-21 61.9%

Arkansas 90 · 16-16

| | | | Total | 3-Ptr | | | | | | | | | | | |
|----|--------------------|---|--------|--------|--------|-----|-----|-----|----|----|----|----|-----|-----|-----|
| ## | Player | | FG-FGA | FG-FGA | FT-FTA | Off | Def | Tot | PF | TP | Α | TO | Blk | Stl | Min |
| 02 | Trevon Brazile | f | 5-10 | 3-6 | 0-0 | 3 | 9 | 12 | 3 | 13 | 1 | 0 | 4 | 2 | 43 |
| 08 | Chandler Lawson | f | 0-2 | 0-0 | 0-0 | 0 | 0 | 0 | 2 | 0 | 0 | 0 | 0 | 0 | 10 |
| 00 | Khalif Battle | g | 5-12 | 1-5 | 13-14 | - 1 | 5 | 6 | 1 | 24 | 3 | 4 | 0 | 2 | 40 |
| 03 | El Ellis | g | 2-5 | 1-3 | 0-0 | 1 | 1 | 2 | 1 | 5 | 2 | 3 | 0 | 0 | 22 |
| 12 | Tramon Mark | g | 6-12 | 2-6 | 4-4 | 0 | 4 | 4 | 3 | 18 | 2 | 1 | 0 | 1 | 38 |
| 04 | Davonte Davis | | 4-9 | 2-3 | 2-2 | 0 | 0 | 0 | 5 | 12 | 3 | 1 | 0 | 1 | 32 |
| 15 | Makhi Mitchell | | 7-11 | 0-0 | 4-6 | 2 | 4 | 6 | 2 | 18 | 3 | 1 | 3 | 2 | 35 |
| 24 | Jeremiah Davenport | | 0-4 | 0-2 | 0-0 | 1 | 1 | 2 | 0 | 0 | 0 | 0 | 0 | 0 | 5 |
| | Team | | | | | 1 | 2 | 3 | | | | | | | |
| | Totals | | 29-65 | 9-25 | 23-26 | 9 | 26 | 35 | 17 | 90 | 14 | 10 | 7 | 8 | 225 |

2nd half: 15-31 48.4% Game: 29-65 3FG % 1st Half: 2-9 FT % 1st Half: 5-7 22.2% 2nd half: 6-13 46.2% OT: 2nd half: 15-16 93.8% OT: 1-3 3-3 33.3% Game: 9-25 36.0% Rebounds 71.4% 100.0% Game: 23-26 88.5%

Officials: Anthony Jordan, Owen Shortt, Terry Oglesby Technical fouls: Vanderbilt-None. Arkansas-None. Attendance: 16539

| Score by periods | 1st | 2nd | OT | Total |
|------------------|-----|-----|----|-------|
| Vanderbilt | 41 | 37 | 7 | 85 |
| Arkansas | 27 | 51 | 12 | 90 |

Last FG - VANDY OT-01:20. ARK OT-00:18.

Score tied - 11 times Lead changed - 13 times

Chance Break 15 16 11 11

Off T/O 12 15

46 38

VANDY

Last FG - ARK OT-00:08. BAMA OT-00:03. Largest lead - ARK by 15 1st-06:24, BAMA by 5 OT-00:12.

ARK led for 38:36. BAMA led for 03:19. Game was tied for 03:05. Largest lead - VANDY by 15 2nd-18:53, ARK by 8 2nd-02:11.
VANDY led for 27:10, ARK led for 10:55. Game was tied for 06:55.



| Arkansas | 66 | ٠1 | 6-17 |
|----------|----|----|------|
| | | | |

| | | | Total | 3-Ptr | | Re | boun | ds | | | | | | | |
|---|--------------------|---|--------|--------|--------|-----|------|-----|----|----|-----|----|-----|-----|-----|
| ## | Player | | FG-FGA | FG-FGA | FT-FTA | Off | Def | Tot | PF | TP | Α | TO | Blk | Stl | Min |
| 02 | Trevon Brazile | f | 2-5 | 2-4 | 2-2 | 0 | 2 | 2 | 4 | 8 | 0 | 1 | 0 | 0 | 20 |
| 08 | Chandler Lawson | f | 1-4 | 0-1 | 0-0 | 0 | 2 | 2 | 1 | 2 | - 1 | 1 | 0 | 1 | 17 |
| 00 | Khalif Battle | g | 7-12 | 1-4 | 5-5 | 0 | 7 | 7 | 2 | 20 | 2 | 3 | 1 | 1 | 40 |
| 03 | El Ellis | g | 0-2 | 0-1 | 0-0 | 0 | 0 | 0 | 0 | 0 | - 1 | 0 | 0 | 2 | 15 |
| 12 | Tramon Mark | g | 1-4 | 0-1 | 0-0 | 1 | 2 | 3 | 2 | 2 | 3 | 1 | 0 | 0 | 35 |
| 04 | Davonte Davis | | 4-6 | 0-1 | 0-0 | 1 | 2 | 3 | 0 | 8 | 0 | 3 | 0 | 1 | 21 |
| 11 | Jalen Graham | | 5-6 | 0-0 | 1-2 | 1 | 2 | 3 | 4 | 11 | 4 | 1 | 2 | 0 | 20 |
| 15 | Makhi Mitchell | | 7-11 | 0-0 | 1-1 | 1 | 4 | 5 | 3 | 15 | - 1 | 2 | 1 | 0 | 26 |
| 24 | Jeremiah Davenport | | 0-2 | 0-1 | 0-0 | 0 | 1 | 1 | 0 | 0 | 0 | 0 | 1 | 0 | 6 |
| | Team | | | | | 0 | 0 | 0 | | | | 2 | | | |
| | Totals | | 27-52 | 3-13 | 9-10 | 4 | 22 | 26 | 16 | 66 | 12 | 14 | 5 | 5 | 200 |
| FG % 1st Half: 14-26 53.8% 2nd half: 13-26 50.0% Game: 27-52 51.9% Deadball 3FG % 1st Half: 3-8 37.5% 2nd half: 0-5 0.0% Game: 3-13 23.1% Rebounds FT % 1st Half: 4-4 100.0% 2nd half: 5-6 83.3% Game: 9-10 90.0% 1 | | | | | | | | | | | | | | | |

South Carolina 80 · 26-6

| | | Total | J-P11 | | . ne | Douri | us | | | | | | | |
|----|------------------------|--------|--------|--------|------|-------|-----|----|-----|-----|-----|-----|-----|-----|
| ## | Player | FG-FGA | FG-FGA | FT-FTA | Off | Def | Tot | PF | TP | Α | TO | Blk | Stl | Min |
| 02 | B.J. Mack f | 5-9 | 2-4 | 7-7 | 1 | 8 | 9 | 3 | 19 | 2 | 1 | 0 | 0 | 25 |
| 30 | Collin Murray-Boyles f | 11-15 | 0-0 | 2-3 | 3 | 4 | 7 | 4 | 24 | 2 | 0 | 0 | 4 | 30 |
| 05 | Meechie Johnson | 3-10 | 0-4 | 0-0 | 2 | - 1 | 3 | 2 | 6 | - 1 | 1 | 0 | 0 | 29 |
| 12 | Zachary Davis g | 4-7 | 0-1 | 0-3 | 1 | - 1 | 2 | 3 | 8 | 4 | 2 | 0 | 2 | 25 |
| 55 | Ta'lon Cooper g | 4-6 | 0-2 | 3-4 | 2 | 3 | 5 | 0 | 11 | 3 | - 1 | 0 | 1 | 35 |
| 00 | Ebrima Dibba | 0-0 | 0-0 | 1-3 | 0 | - 1 | - 1 | 0 | - 1 | 0 | 0 | 0 | 0 | 2 |
| 01 | Jacobi Wright | 0-5 | 0-1 | 0-0 | 0 | 2 | 2 | 0 | 0 | 3 | 0 | 0 | 0 | 22 |
| 10 | Myles Stute | 1-3 | 1-3 | 0-0 | 0 | 1 | - 1 | 1 | 3 | - 1 | 0 | 0 | 0 | 12 |
| 15 | Morris Ugusuk | 0-0 | 0-0 | 0-0 | 0 | 0 | 0 | 1 | 0 | 0 | 3 | 0 | 0 | 6 |
| 33 | Josh Gray | 4-6 | 0-0 | 0-1 | 2 | 0 | 2 | 1 | 8 | 2 | 0 | 0 | 0 | 14 |
| | Team | | | | 1 | 0 | - 1 | | | | | | | |
| | Totals | 32-61 | 3-15 | 13-21 | 12 | 21 | 33 | 15 | 80 | 18 | 8 | 0 | 7 | 200 |
| | | | | | | | | | | | | | | |

 FG % 1st Half:
 15-32
 46.9%
 2nd half:
 17-29
 58.6%
 Game:
 32-61
 52.5%
 Deadball

 3FG % 1st Half:
 1-9
 11.1%
 2nd half:
 2-6
 33.3%
 Game:
 3-15
 20.0%
 Rebounds

 FT % 1st Half:
 7-8
 87.5%
 2nd half:
 6-13
 46.2%
 Game:
 13-21
 61.9%
 3

Officials: Vladimir Voyard-Tadal,Olandis Poole,Don Daily Technical fouls: Arkansas-TEAM. South Carolina-None. Attendance: 11638

| Score by periods | 1st | 2nd | Total |
|------------------|-----|-----|-------|
| Arkansas | 35 | 31 | 66 |
| South Carolina | 38 | 42 | 80 |

Last FG - ARK 2nd-00:22, USC 2nd-02:11. Largest lead - ARK by 8 1st-16:04, USC by 21 2nd-02:11. ARK led for 13:19. USC led for 25:33. Game was tied for 01:08. | In Off 2nd Fast | Points Paint T/O Chance Break Bench | ARK 38 9 6 6 34 | |

Score tied - 4 times. Lead changed - 13 times.